

Overview

Select Year

All

571.84M

Amount

13M

Transactions

3

Transaction Type

1.59%

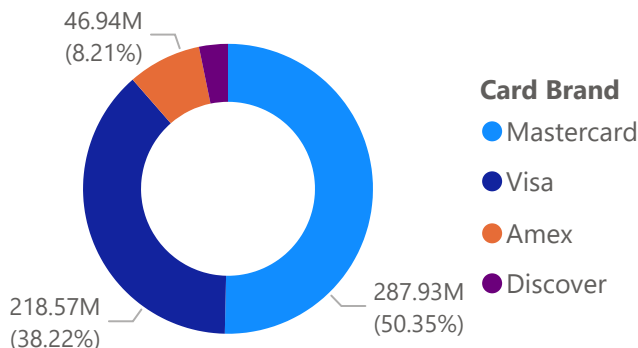
Error Rate

Overview

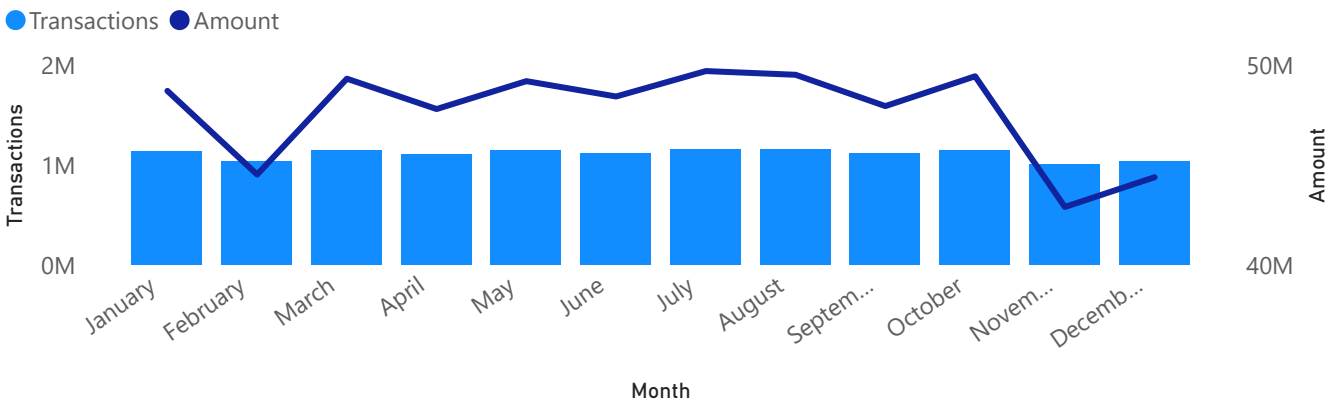
User & Card Insight

Merchant & Merchant
Category

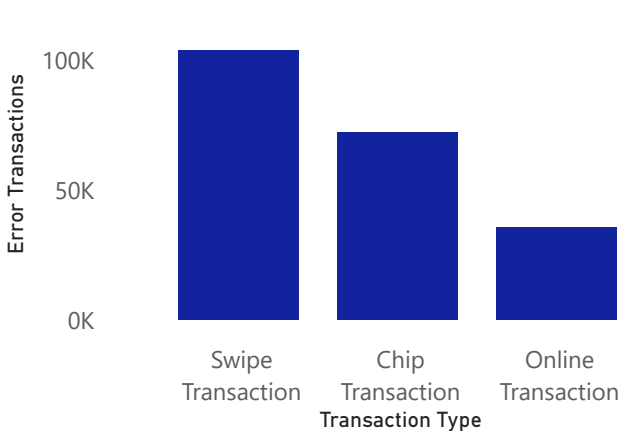
Amount by Card Brand



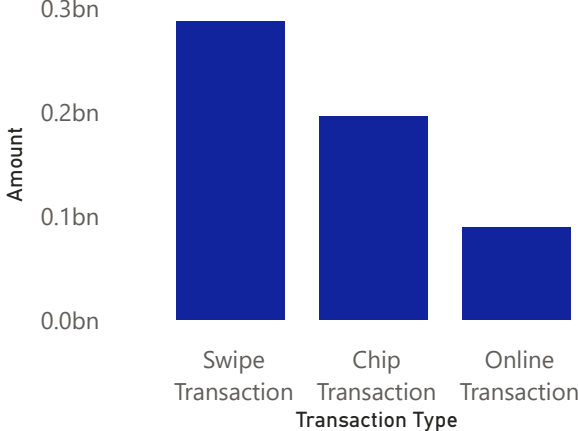
Transaction and Amount by Month



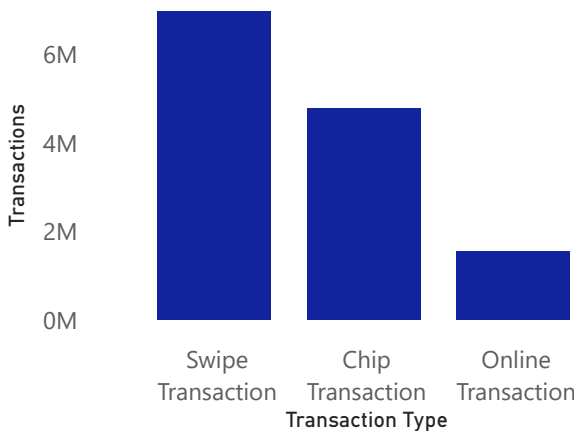
Error Transactions by Transaction Type



Amount by Transaction Type



Transactions by Transaction Type



User & Card Insight

Select Year

All

2000

Users

23.14K

AVG Capita Income per User

3.07

AVG Credit Cards per User

6146

AVG Credit Limit Utilization

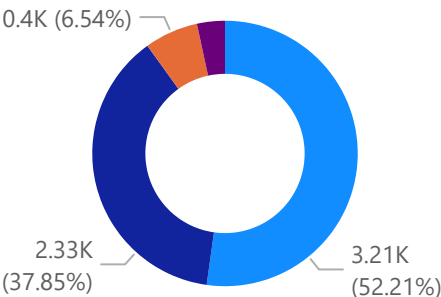
Overview

User & Card Insight

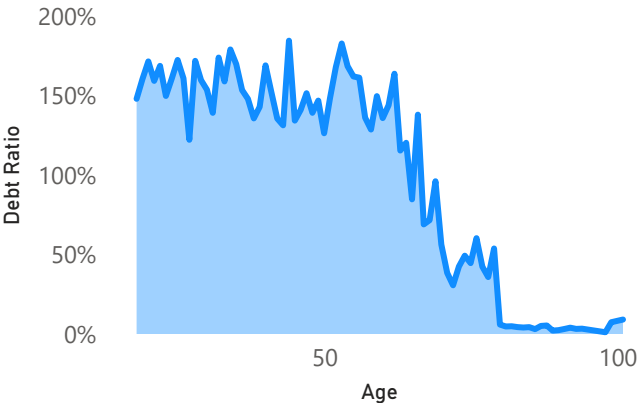
Merchant & Merchant
Category

Card Brand Distribution

Card Brand

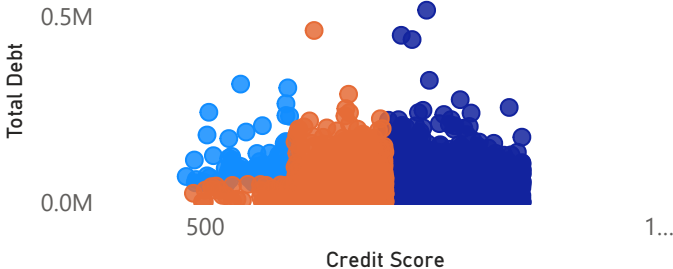


Debt Ratio by Age



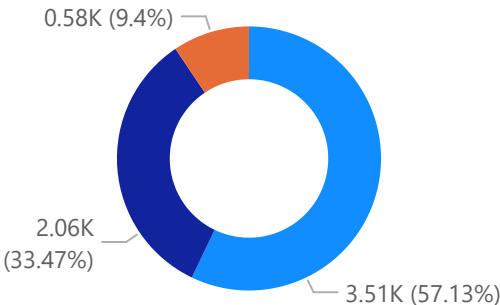
Risk Segmentation: Credit Score vs Total Debt

Risk band

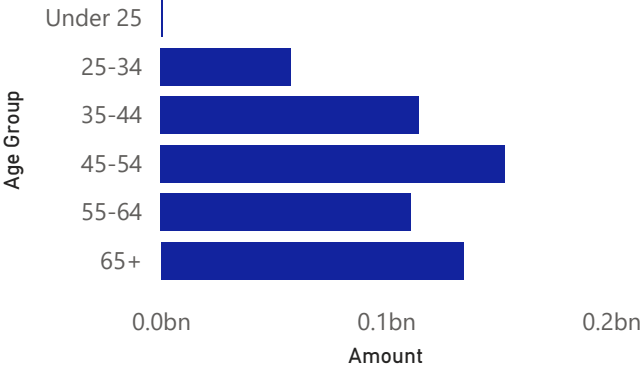


Card Type Distribution

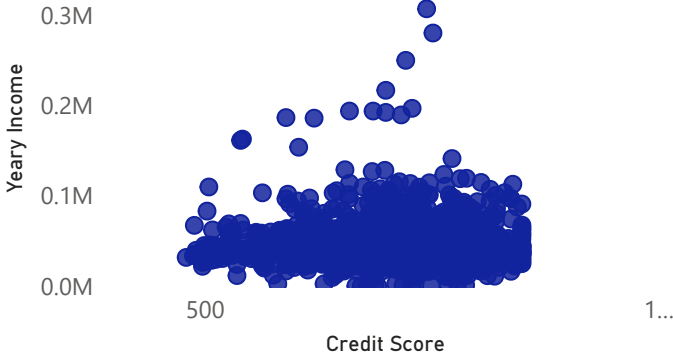
Card Type



Amount by Age Group



Credit Score and Yearly Income



Merchant & Merchant Category

Select Year

All

74.83K

Merchant

109

Merchant Categories

9277

Cities Count

188

States Covered

Overview

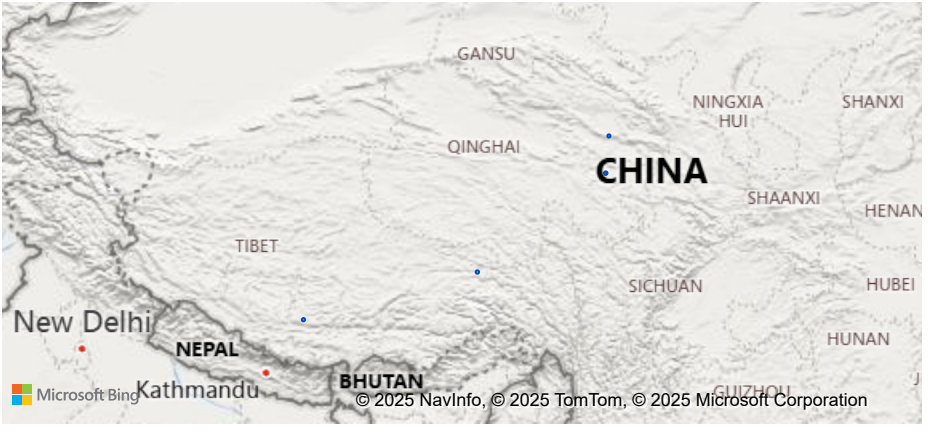
User & Card Insight

Merchant & Merchant Category

Transaction Amount by Merchant Category



Transaction Amount by Merchant State



Merchant ID	Merchant Category	Amount
27092	Money Transfer	53,158,515.64
60569	Wholesale Clubs	18,900,001.41
39021	Tolls and Bridge Fees	15,725,396.27
61195	Service Stations	12,013,083.65
73186	Telecommunication Services	11,664,813.07
20561	Drug Stores and Pharmacies	8,995,659.10
59935	Miscellaneous Food Stores	8,937,586.07
50783	"Grocery Stores, Supermarkets"	7,717,215.21
22204	Service Stations	7,385,156.10
Total		571,835,522.28