

## HUMAN RESOURCE INTERACTIVE DASHBOARD

Count of  
Employees  
**606**

Attrition  
**89**

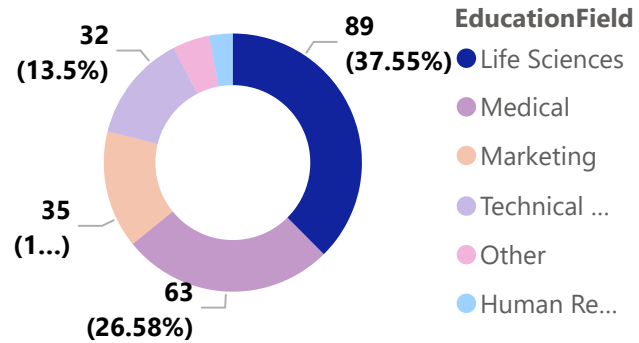
Attrition Rate  
**14.7%**

Average Age  
**37.11**

Average Salary  
**6.5K**

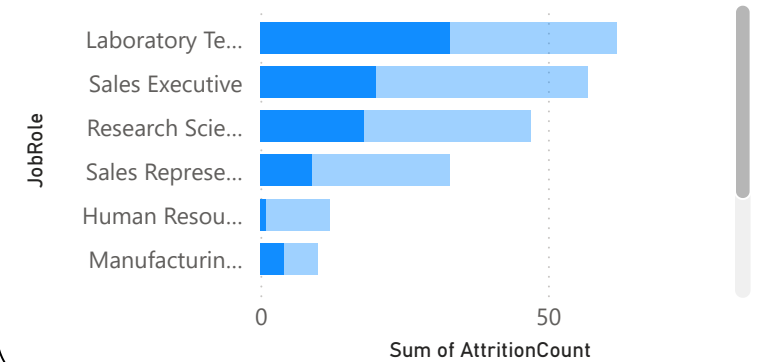
Average years  
in company  
**7**

Attrition By Education

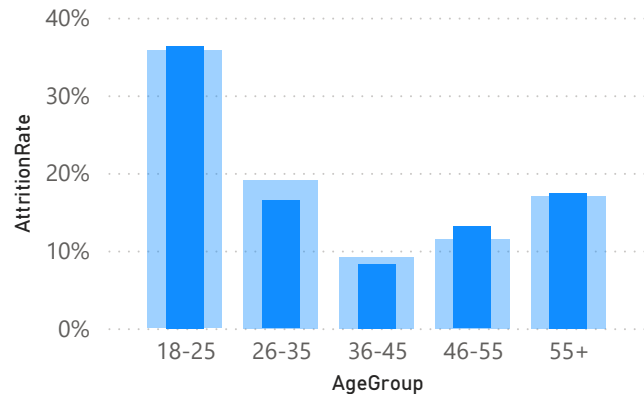


JobRole	1	2	3	4	Total
Healthcare Representative	0	0	1	1	2
Human Resources	0	0	1	0	1
Laboratory Technician	12	2	11	8	33
Manager	0	1	0	0	1
Manufacturing Director	0	1	2	1	4
Research Director	0	1	0	0	1
Research Scientist	5	5	6	2	18
Sales Executive	6	4	7	3	20
Total	26	16	29	18	89

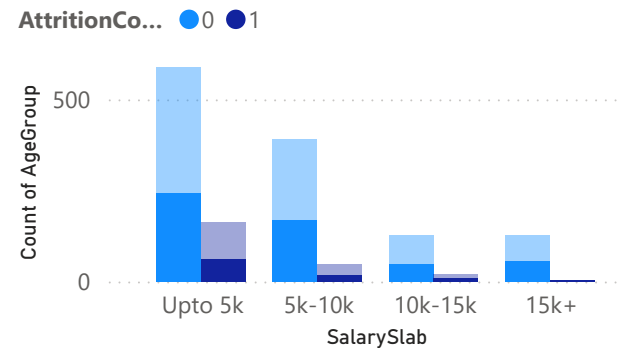
Sum of AttritionCount by JobRole



Attrition By Age Group



Count of AgeGroup by SalarySlab and AttritionCount



Sum of StandardHours by YearsAtCompany

