



INSURANCE CLAIMS AND RISK ANALYSIS

SELECT MEASURE ▼

All ▼

TOTAL POLICIES

37542

TOTAL CLAIM AMOUNT

\$187.82M

AVERAGE CLAIM
FREQUENCY

0.51

AVERAGE CLAIM AMOUNT

\$5K

GENDER WISE POLICIES

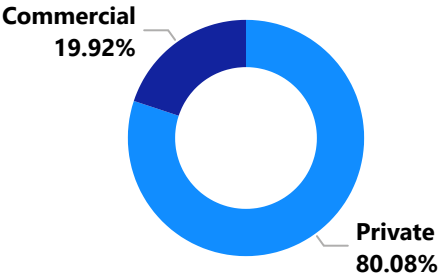
MALE

18.74K

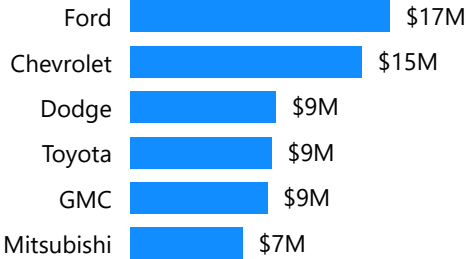
FEMALE

18.81K

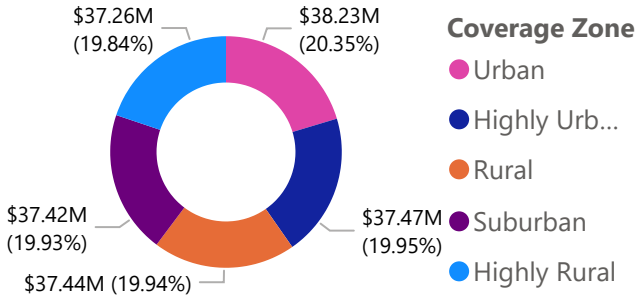
Sum of Amount Claim by Car



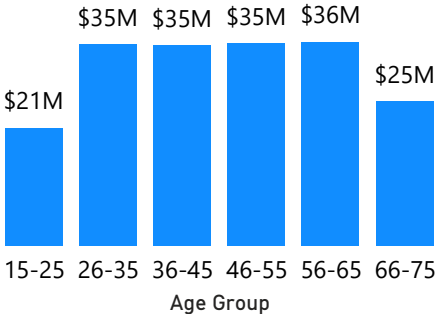
Total Claim Amount By Car Make



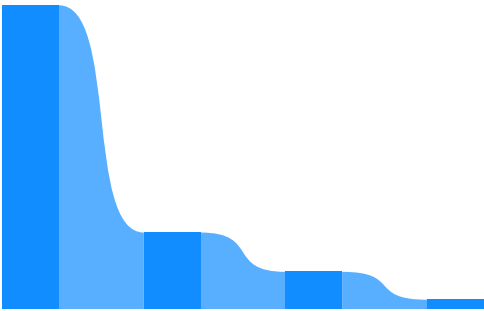
Sum of Claim Amount by Coverage Zone



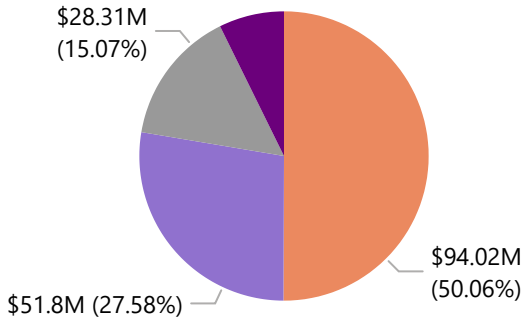
Sum of Claim Amount by Age Group



Sum of Claim Amount by Kids Driving



Sum of Claim Amount by Education



| Education | Divorced | Married | Seperated | Single |
|-------------|----------|----------|-----------|----------|
| Bachelors | \$16.53M | \$31.10M | \$7.67M | \$38.72M |
| High School | \$2.87M | \$5.24M | \$3.52M | \$40.17M |
| Masters | \$4.65M | \$9.50M | \$2.22M | \$11.93M |
| PhD | \$2.33M | \$4.79M | \$1.11M | \$5.46M |
| Total | \$26.37M | \$50.63M | \$14.53M | \$96.28M |

Sum of Claim Amount by Car Manufacturing Year

