

INHA UNIVERSITY TASHKENT
DEPARTMENT OF CSE & ICE

SPRING SEMESTER 2020

SOC 2110 – INTERNET PROGRAMMING

“EVER BEST EDUCATION”

(learning center)

‘WELCOME TO YOUR DREAMS’

Submitted by:

KhujamovKhumoyunu1810009
AbdukarimovaNurziyou1810012
AbdullaevaSarvinozu1810015
AzizovaShakhzodakhonu1810030
AsrolkhujayevaBarnou1810123

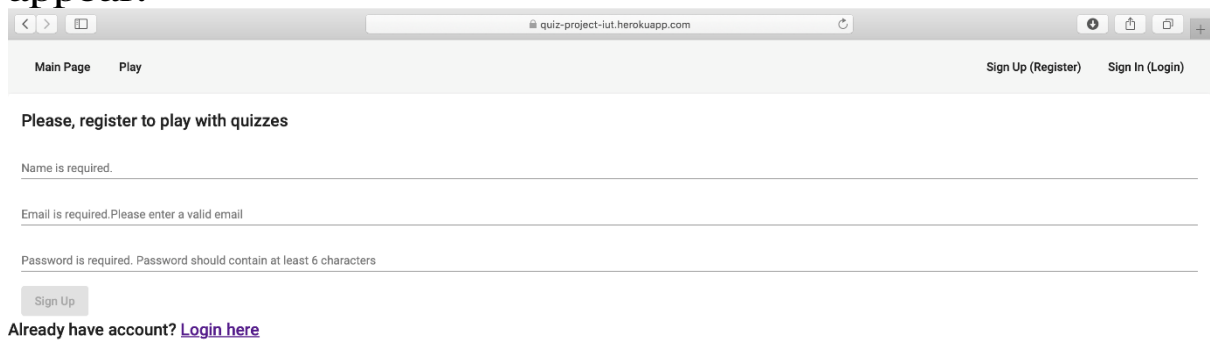
Link to GITHUB repo: <https://github.com/iuthub/ip-group-project-fr1end5>

Link to Web Site: <https://quiz-project-iut.herokuapp.com/>



- EBE (Ever Best Education) is a non-governmental educational institution where students are offered high quality courses. At the moment, they are primarily focusing on English language in order to meet the incredible demand for the global language. It is located in Khorezm region, Khazorasp district. Students are taught from beginner level till intermediate, as well as IELTS. When it comes to the customers of this company, it ranges from young children to adults aged more than 40. Next, EBE has its own employees company majority of which consists of teachers. Not only teachers but also managers, financial assistances work at EBE. The prime role of the customers of this company is to learn English language, whereas workers role is to teach them.
- And our web site is dedicated not only students of EBE but also other educational centers can use it. So what is our website about? Our team decided to create a website that is solving Quizzes. We will have a user page who can create questions and write many answers which contains the correct one also. So students can sole the quizzes.
- So what you can do? One can create questions, edit questions and save question.

• This is our main page in which only teachers meaning that ADMIN can log in. Users can register. So let's see the functions that Admins can do. If you click Log in button which is located at the corner of right side the next page will appear.



quiz-project-iut.herokuapp.com

Main Page Play Sign Up (Register) Sign In (Login)

Please, register to play with quizzes

Name is required.

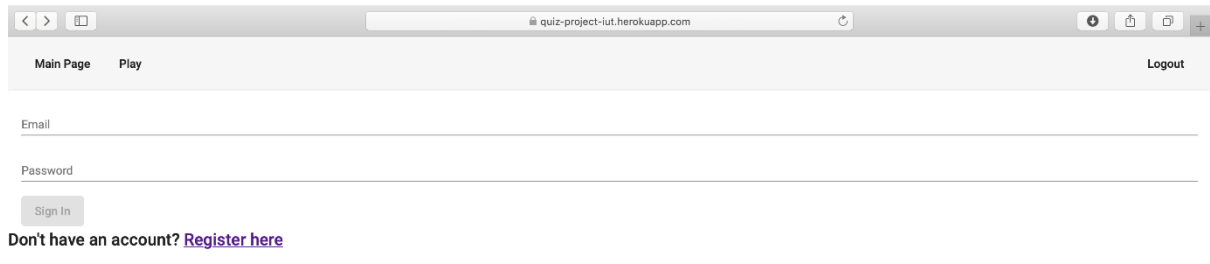
Email is required. Please enter a valid email

Password is required. Password should contain at least 6 characters

Sign Up

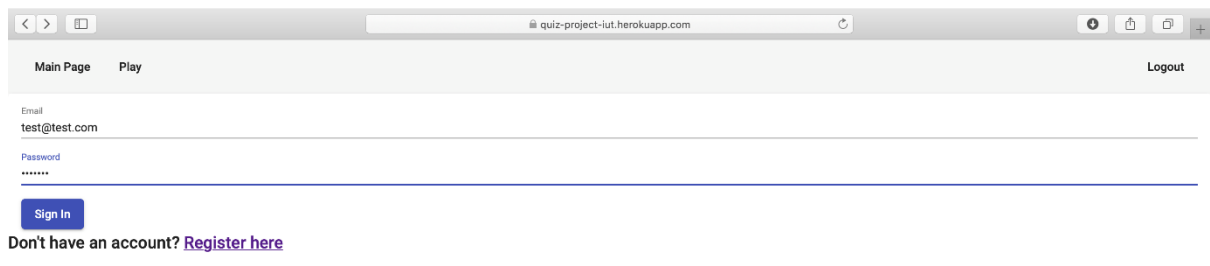
Already have account? [Login here](#)

Our second page is login page. It will ask for email and password which will be already given to Admins. At the moment we have default email and password. Email: test@test.com Password: root123

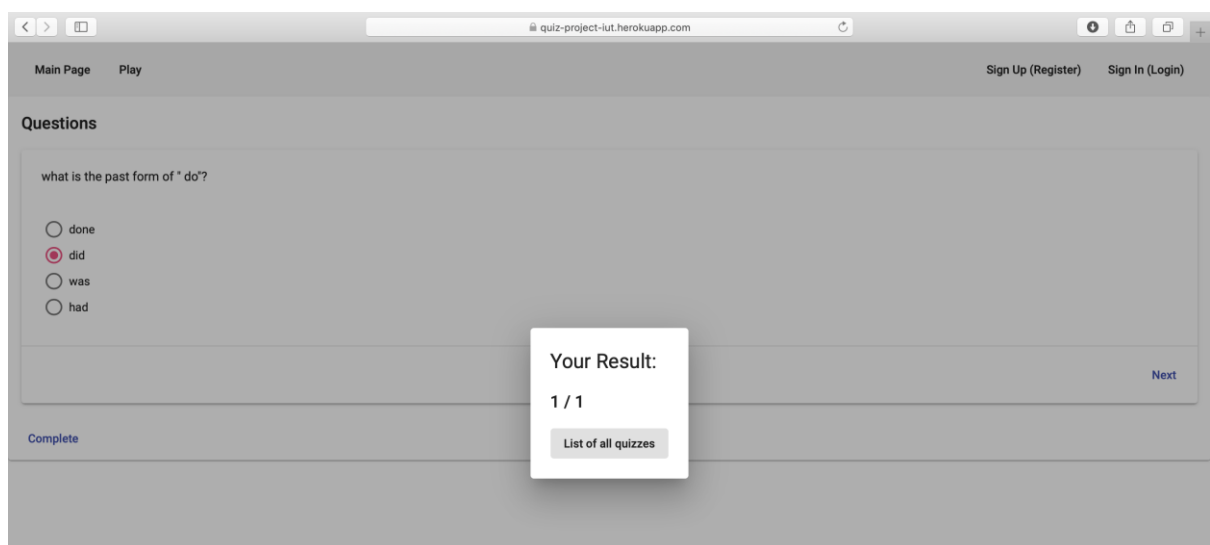


A screenshot of a web browser showing the login page of 'quiz-project-iut.herokuapp.com'. The page has a header with 'Main Page' and 'Play' links, and a 'Logout' link on the right. Below the header, there are two input fields labeled 'Email' and 'Password'. A 'Sign In' button is positioned below the password field. At the bottom, there is a link that says 'Don't have an account? Register here'.

This the page in which we entered Admins email and password and click the sign in button.



A screenshot of the same login page, but now the email field contains 'test@test.com' and the password field contains 'root123'. The 'Sign In' button is now highlighted in blue, indicating it has been clicked.



A screenshot of the quiz results page. The page shows a question: 'what is the past form of "do"?'. There are four radio button options: 'done', 'did', 'was', and 'had'. The 'did' option is selected. Below the question, there is a 'Your Result:' box showing '1 / 1'. A 'Next' button is visible in the bottom right corner. A 'Complete' button is visible in the bottom left corner. A 'List of all quizzes' button is visible in the bottom center.

Next we will have a page which can create new quizzes. Firstly it asks adding new quiz. And it will take it added quiz to the questions list in the bottom.

quiz-project-iut.herokuapp.com

Main Page Play Logout

Add new Quiz

Title

English

Submit New Quiz Navigate to Questions

Quizzes

Math

After adding the quiz it will appear in the Quizzes section in the bottom. And if we click the name of the Quiz we will have an option in which we can create our new questions.

quiz-project-iut.herokuapp.com

Main Page Play Logout

Add new Quiz

Title

English

Submit New Quiz Navigate to Questions

Quizzes

Math

English

So here is the page which we can create our questions.

quiz-project-iut.herokuapp.com

Main Page Play Logout

Add new Question

Question

what is the past form of "do"?

Correct Answer

did

Wrong Answer 1

was

Wrong Answer 2

had

Wrong Answer 3

done

Submit New Question

After creating it will go to the Questions section.

The screenshot shows a web browser window with the URL `quiz-project-iut.herokuapp.com`. The page has a header with navigation links `Main Page` and `Play`, and a `Logout` link on the right. The main content area is titled `Add new Question` and contains several input fields for `Question`, `Correct Answer`, `Wrong Answer 1`, `Wrong Answer 2`, and `Wrong Answer 3`. At the bottom of the form, there are two buttons: `Submit` and `New Question`. Below the form, there is a section titled `Questions` which displays a single question: `what is the past form of ' do'?`

So from here we can check whether quiz is added or not by clicking Play button.

The screenshot shows the same web browser window, but the `Play` button in the header is now highlighted. The main content area is titled `Quizzes` and lists four categories: `Math`, `Test`, `Test`, and `English`. The `Sign Up (Register)` and `Sign In (Login)` links are visible in the top right corner.

In the next pictures you can see the how it works.

The screenshot shows the web browser window with the `Play` button highlighted. The main content area is titled `Questions` and displays the question `what is the past form of ' do'?` within a light gray box. Below the question, there are four radio button options: `done`, `did`, `was`, and `had`. At the bottom right of the question box, there is a `Next` link. Below the question box, there is a `Complete` link.

And if you are new to the side. You can register here simple providing your names, valid email and password.

quiz-project-lut.herokuapp.com

Main Page Play Sign Up (Register) Sign In (Login)

Please, register to play with quizzes

Name is required.
Sarvinov

Email is required. Please enter a valid email
sarvinov@gmail.com

Password is required. Password should contain at least 6 characters

Sign Up

Already have account? [Login here](#)

So the loop starts everything will be similar with what Admin did in previous pictures.

quiz-project-lut.herokuapp.com

Main Page Play Logout

Add new Quiz

Title

Submit New Quiz Navigate to Questions

Quizzes

quiz-project-lut.herokuapp.com

Main Page Play Logout

Add new Quiz

Title
Nature

Submit New Quiz Navigate to Questions

Quizzes

quiz-project-lut.herokuapp.com

Main Page

Play

Logout

Add new Quiz

Title

Submit

New Quiz

Navigate to Questions

Quizzes

Nature

quiz-project-lut.herokuapp.com

Main Page

Play

Logout

Add new Question

Question

Correct Answer

Wrong Answer 1

Wrong Answer 2

Wrong Answer 3

Submit

New Question

Questions

quiz-project-lut.herokuapp.com

Main Page

Play

Logout

Add new Question

Question

how many colors does rainbow have?

Correct Answer

7

Wrong Answer 1

2

Wrong Answer 2

4

Wrong Answer 3

5

Submit

New Question

Questions

The image shows two screenshots of a web application. The top screenshot displays the 'Add new Question' form, which includes input fields for 'Question', 'Correct Answer', 'Wrong Answer 1', 'Wrong Answer 2', and 'Wrong Answer 3'. Below these fields are 'Submit' and 'New Question' buttons. The bottom screenshot shows a list of 'Questions' with the text 'how many colors does rainbow have?'.

quiz-project-lut.herokuapp.com

Main Page Play Logout

Add new Question

Question

Correct Answer

Wrong Answer 1

Wrong Answer 2

Wrong Answer 3

Submit New Question

Questions

how many colors does rainbow have?

quiz-project-lut.herokuapp.com

Main Page Play Logout

Quizzes

Math

Test

Test

English

Nature

In conclusion, our project turns out to be very simple web side. And main parts such as Back-end is done by KHujamov Khumoyun(u181009)and other girls in our team. Abdukarimova Nurziyo(1810012), Abdullaeva Sarvinoz (1810015), Azizova Shakhzodokhon (1810030), Asrolkhujayeva Barno(1810015) worked together with front end parts.

Login and password for the ADMIN
Login: test@test.com
Password: root123