

# Credit Card Transaction Report

Q4

Q3

Q2

Q1

Week\_Start\_Date

All

Revenue

55.3M

Amount

44.5M

Total Interest

7.8M

Trans Count

655.7K

Card_Category	Sum of Revenue	Sum of Total_Trans_Amt	Sum of Interest_Earned
---------------	----------------	------------------------	------------------------

Blue	46139398	36957875	6495888
------	----------	----------	---------

Gold	2454072	2024078	373784
------	---------	---------	--------

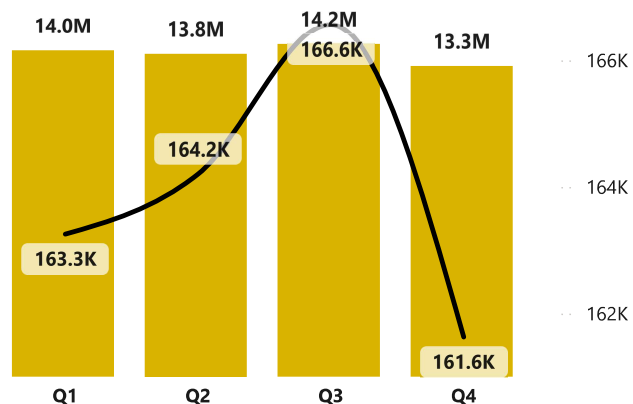
Platinum	1135608	953314	161629
----------	---------	--------	--------

Silver	5586332	4586746	812081
--------	---------	---------	--------

<b>Total</b>	<b>55315410</b>	<b>44522013</b>	<b>7843382</b>
--------------	-----------------	-----------------	----------------

Revenue and Total Trans count

● Sum of Revenue ● Sum of Total\_Trans\_Vol



F

M

Medium

Low

High

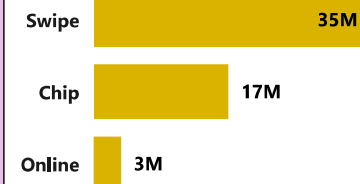
Silver

Blue

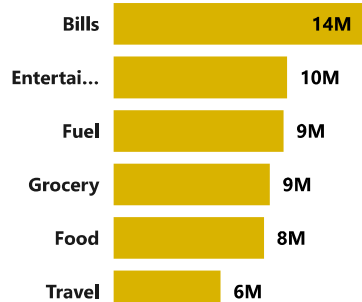
Gold

Platin...

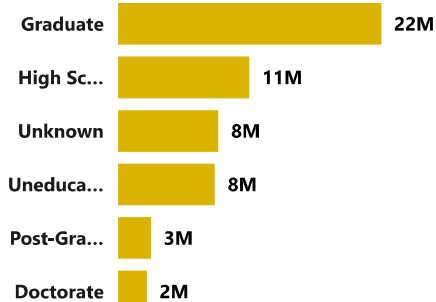
Sum of Revenue by Use Chip



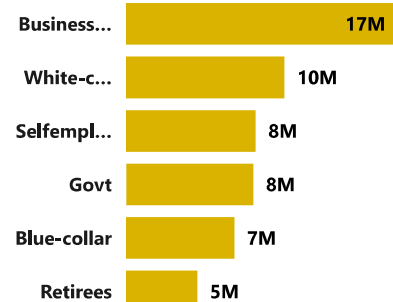
Revenue by Expenditure Type



Sum of Revenue by Education\_Level



Sum of Revenue by Customer\_Job



Sum of Revenue by Card\_Category

