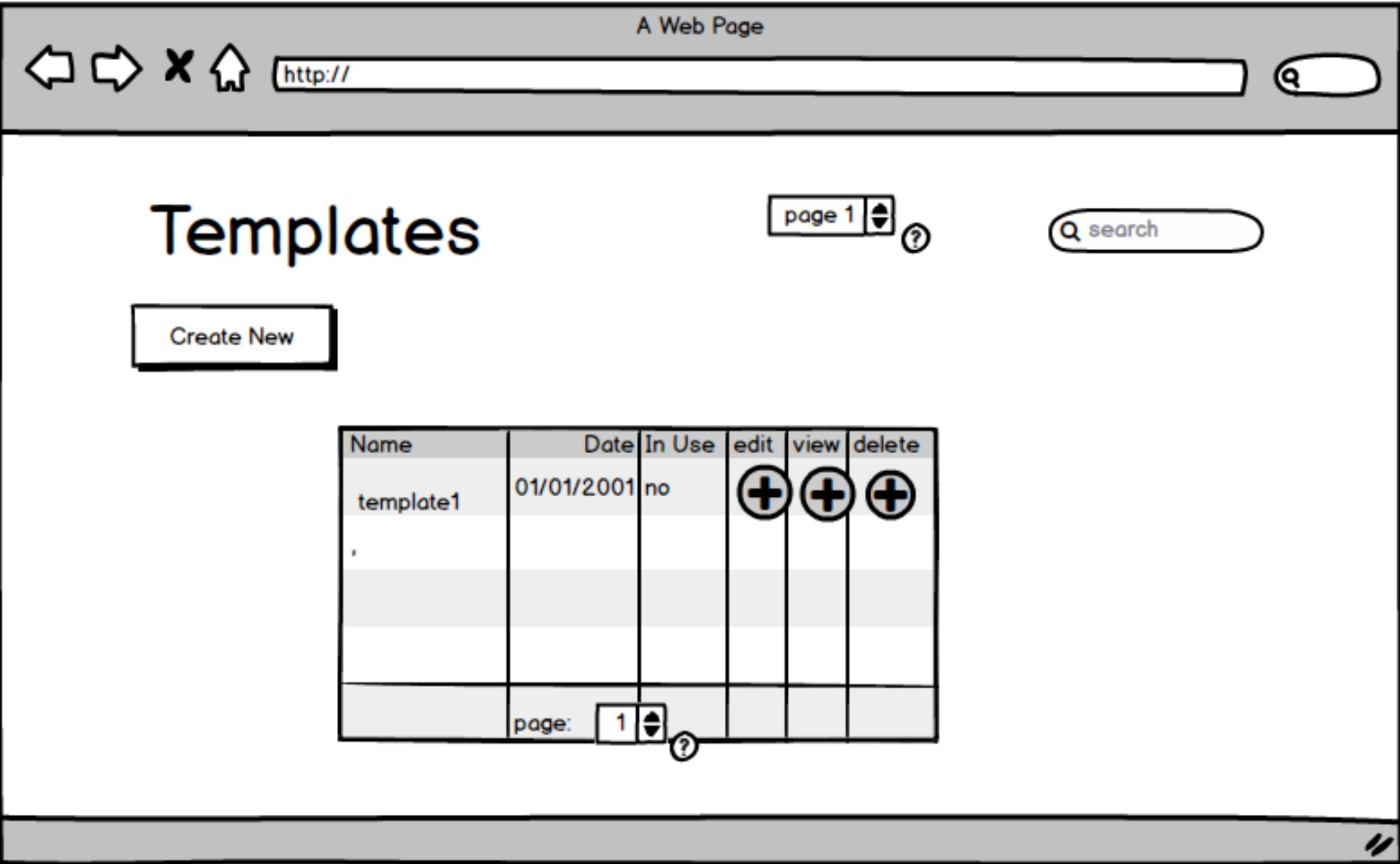


CRUD operations and a list of template documents, after choosing "Templates"





http://



## Menu

-----  
-----  
-----  
-----

content





save

cancel




## Creating or Editing a Template


A Web Page




http://




Title:

Valid From:   

Valid To:   

☐ Is Active

☒ In Use 

☐ Not In Use

Attributes

Add Attribute






























Attribute 1

Attribute Two

Attribute

Content

**B** *I* U ~~S~~



List of templates for a user to choose

not sure if necessary;  
user might pick a template  
from dropdown in next scene

A Web Page

⬅ ➡ ✕ 🏠  🔍

# Choose a template

page 1 ▾ 🔍 search

Name	Date	In Use	use	view
template1	01/01/2001	no	+	+

page: 1 ▾

## User Creating a Document from a Template

A Web Page

⬅ ➡ ✕ 🏠  🔍

Template Document

Attribute One

Attribute Two

Attribute Three

Attributes:	Values:
Attribute One	Attribute One value
Attribute Two	Attribute Two value
Attribute Three	Attribute Three value

Choose a Template Document ▼

might be in the beginning, if we decide to go with it at all