

## SPECIFICATIONS

Item	Standard	Superior Captain	Superior
Dimensions			
Overall Length (mm)		4710	
Overall Width (mm)		1810	
Overall Height (mm)		1690	
Wheel Track - Front / Rear (mm)		1540 / 1530	
Wheelbase (mm)		2800	
Curb Weight (kg)	1800	1895	1915
Gross Vehicle Weight (kg)	2374	2394	2489
Ground Clearance (mm) (Unladen)		170	
Luggage capacity - Min (L)		180	
Luggage capacity - Max (L)		580	
Powertrain			
Motor Type	AC Permanent Magnet Synchronous Motor		
Drivetrain	Front-wheel Drive		
Maximum Power (kW)	120	150	
Maximum Torque (N·m)		310	
Maximum Speed		180	
Performance			
Acceleration 0-100km/h (s)	10.1	8.6	
Driving Range: NEDC (km)	420	530	
Seating Capacity	7	6	7
Battery Type	BYD Blade Battery		
Battery Capacity (kWh)	55.4	71.8	
DC charging power (KW)	89	115	
AC charging power (KW)		7	
Chassis			
Front Suspension	MacPherson Strut		
Rear Suspension	Multi-link		
Front Brake	Ventilated Disc		
Rear Brake	Disc		
Wheel Type	Alloy		
Tyre Size	225/55 R17		
New Energy			
Portable Charging Cable (Mode 2)	•	•	•
Viol. Function	•	•	•
Viol. Discharge Adapter	•	•	•
Regenerative Braking	•	•	•
Safety and Security			
Front Airbags - Driver & Front Passenger	•	•	•
Side Airbags - Driver & Front Passenger	•	•	•
Side Curtain Airbags - Front & Rear	•	•	•
Front Row Limited Force Seat Belt	•	•	•
Mid Row non Pre tensioned Limited Force Seat Belts	•	•	•
Rear Row non Pre tensioned Limited Force Seat Belts	•	•	•
Seat Belt Reminder - Front & Rear	•	•	•
Tyre Pressure Monitoring System (TPMS)	•	•	•
ISOFIX Child Restraint Anchorage Points	•	•	•
Anti-lock Braking System (ABS)	•	•	•
Electric Parking Brake System (EPB)	•	•	•
Electronic Stability Control (ESC)	•	•	•
Traction Control System (TCS)	•	•	•
Electronic Brake Force Distribution (EBD)	•	•	•
Vehicle Dynamic Control System	•	•	•
Hill Hold Control(HHC)	•	•	•
Brake Disc Wiping System(BDW)	•	•	•
Coordinated Regenerative Braking System(CRBS)	•	•	•
Roll Movement Intervention(RMI)	•	•	•
Brake Override System(BOS)	•	•	•
Door Open Warning (DOW)	•	•	•
Around View Monitor(AVM)	•	•	•
Rear 4 Radars	•	•	•
Auto Hold	•	•	•
Cruise Control (CC)	•	—	—
Adaptive Cruise Control (ACC)	—	•	•
Autonomous Emergency Braking (AEB)	•	•	•
Intelligent Cruise Control (ICC)	—	•	•
Predictive Collision Warning (PCW)	•	•	•
Rear Collision Warning (RCW)	•	•	•
Blind Spot Detection (BSD)	•	•	•
Rear Cross Traffic Alert (RCTA)	—	•	•
Rear Cross Traffic Brake (RCTB)	—	•	•
Lane Departure Assist (LDA)	—	•	•
Emergency Lane Keeping Assist (ELKA)	—	•	•
Key Warranty Content		Warranty Period (which comes first)	
Vehicle	6 years/150,000 kilometers		
Traction Battery	8 years/160,000 kilometers SOH≥70%		
Drive Unit	8 years/150,000 kilometers		

## EXTERIOR COLOURS



Crystal White



Quartz Blue



Cosmos Black



Harbour Grey

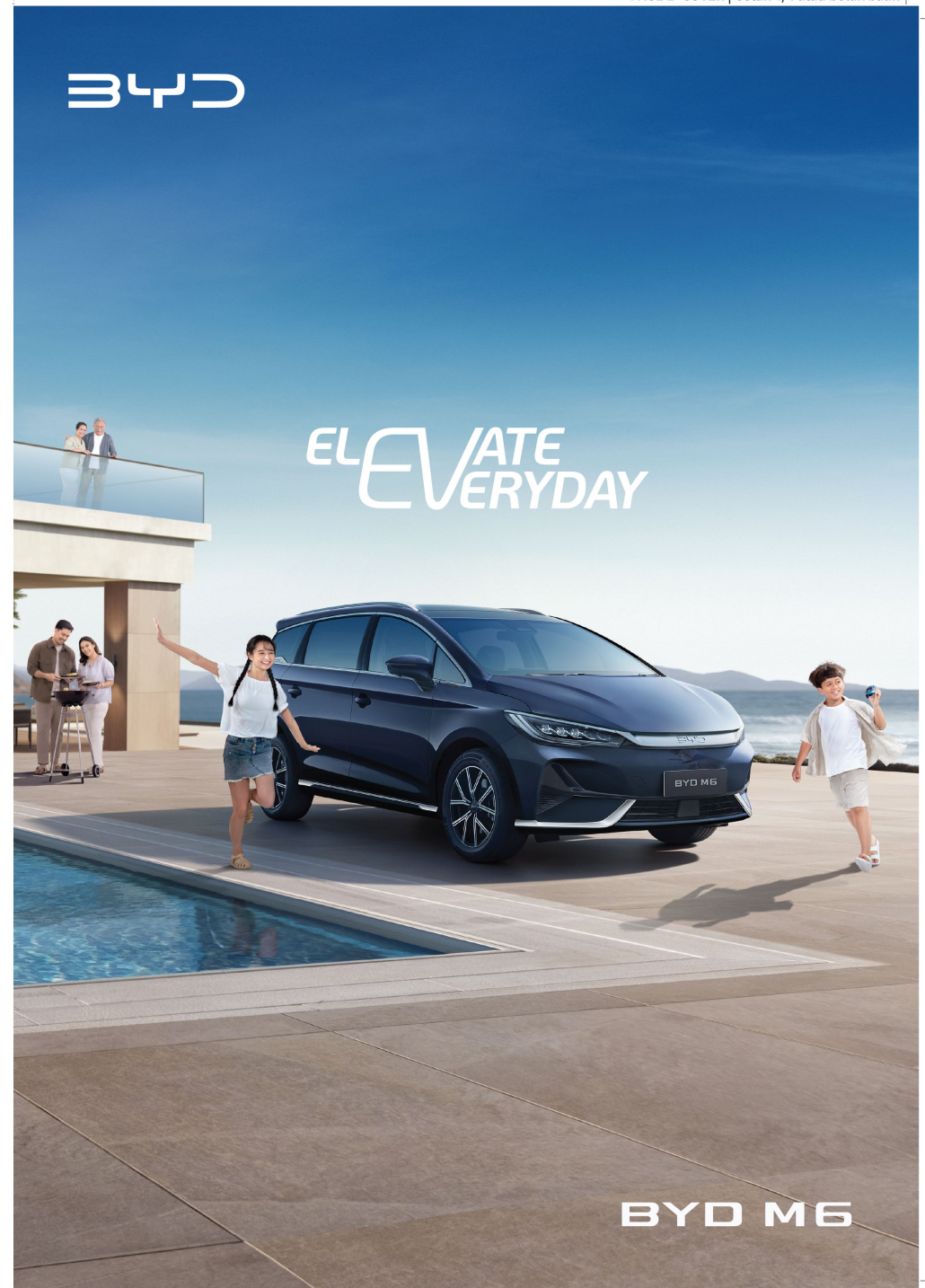
## DIMENSIONS



	Standard	Superior Captain	Superior
<b>Exterior</b>			
Electrically Adjustable Exterior Mirrors	•	•	•
Electrically Foldable Exterior Mirrors	•	•	•
Panoramic Glass Roof	—	•	•
Front Boneless Wiper	•	•	•
Rear Wiper	•	•	•
Roof Rack	—	•	•
<b>Interior</b>			
Three Spoke Multifunction Steering Wheel	•	•	•
Electric Power Assisted Steering System	•	•	•
5" TFT Full LCD Combination Instrument	•	•	•
Manual Dimming Interior Rear View Mirror	•	•	•
Mobile Phone Wireless Charging	—	•	•
Synthetic Leather Seat	•	•	•
2+2+2 Three Row Seat Distribution	•	—	•
2+2+2 Three Row Seat Distribution	•	•	•
6/4 Split Fold Middle Seats	•	•	•
Middle Row Independent Seats	—	•	—
Rear Seats Folded Down	•	•	•
6-way Electric Adjustment - Driver Seat	•	•	•
6-way Manual Adjustment - Driver seat	•	•	•
4-way Electric Adjustment - Front Passenger Seat	•	•	•
6-way Manual Adjustment - Front Passenger Seat	•	•	•
Ventilated - Driver seat	—	•	•
Ventilated- Front Passenger Seat	•	•	•
Height Adjustable Headrests - Rear Seats	•	•	•
Metal Welcome Pedal	—	•	•
<b>Entertainment</b>			
FM Radio	•	•	•
*Bluetooth® Phone Connectivity and Audio Streaming	•	•	•
12.8" Intelligent Rotating Touch Screen	•	•	•
6 Speakers	•	•	•
*Satellite navigation	•	•	•
*Music streaming	•	•	•
*Apple CarPlay®	•	•	•
Voice Assistant	•	•	•
USB × 2, Centre Console	•	typeA + typeC	•
USB × 2 Middle	•	typeA + typeC	•
<b>Light</b>			
LED Headlights	•	•	•
Follow Me Home Headlight	•	•	•
LED Daytime Running Light	•	•	•
LED Taillight Bar	•	•	•
LED Front Reading Light	•	•	•
LED Middle Reading Light	•	•	•
Luggage Compartment Light	•	•	•
Intelligent High Beam Control (IHBC)	—	•	•
Rear Dynamic Turn Signal	•	•	•
<b>Comfort &amp; Convenience</b>			
12V Socket	•	•	•
Keyless Entry	•	•	•
Keyless Entry & Keyless Start	•	•	•
Portable Card Key	•	•	•
4-door Window One Touch Up-down with Anti-pinch	•	•	•
Automatic Air-conditioning	•	•	•
PM2.5 Air Filter (Without Display)	•	•	•
PM2.5 Air Filtration System	•	•	•
Tyre Repair Kit	•	•	•
Manual Opening of Trunk	•	•	•
Electric Opening of Trunk	—	•	•
Remote Control of Trunk Opening	•	•	•
<b>Interior Colors</b>			
Black + Brown	•	•	•

Specification & features may vary from actual vehicle being sold. Changes in colours and equipments are subject to change without prior notice.

- The real range is influenced by many factors such as individual driving style, load, traffic etc. The declared range is estimated for reference only.
- Bluetooth® is a registered trademark of Bluetooth SIG, Inc. Compatibility and functionality varies depending on device.
- Colours depicted are a guide only and may vary from actual colours due to the printing.
- Driving assist system are not a substitute for the driver's responsibility of the vehicle.
- BYD reserves the right to vary vehicle specifications and standard features from those detailed in this brochure.



## EVERYDAY PERFORMANCE

**530 KM** Drive Range\*  
**71,8 kWh** Battery Capacity\*  
**310 Nm** Maximum Torque\*

\*Superior Variant

## EVERYDAY EXCITEMENT

ADVANCED ENTERTAINMENT,  
COMFORT FOR ALL

### Aerodynamic Dragon Face Design.


The sleek aerodynamic front design optimises the flow of air whilst also reflecting the simplicity and elegance of BYD's new generation design aesthetics with meticulous attention to detail.

## ADVANCED TECHNOLOGY & PERFORMANCE



### VtoL Mobile Power Station

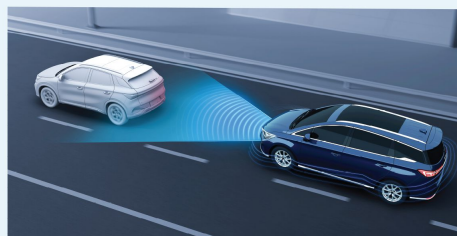
To meet the basic living and entertainment needs of an RV customers, each socket is equipped with overload protection to effectively prevent the occurrence of dangerous situations such as short circuit or fire.




### Ultra-Safe Blade Battery

During the puncture test, the blade cell was punctured and neither smoked nor caught fire, and the temperature only reached 30 to 60 °C. The blade cell cells also passed other extreme test conditions, such as compression, bending, heating up to 300°C in the furnace, and overcharging 260%, without causing a fire or explosion.

## BYD INTELLIGENT DRIVING SYSTEM




## 6 AIRBAGS



### A Family-Centric MPEV

Designed specifically for modern families, providing the option of spacious 6 or 7 seater layouts. The seats offer enhanced comfort with ergonomic design that fully conforms to the human body's curves. The front seats feature a wider and longer cushion for a more supportive, comfortable driving experience.



### Panoramic Skylight

Bathe your cabin in natural splendor with the expansive panoramic skylight, transforming your driving experience into an open-air affair.



### Spacious Cargo Area

Transform your vehicle into a cargo haven with the ingenious fold-down seats, capable of creating a completely flat load area.



### Rapid Charging, Swift Power-Up

BYD M6 is capable of recharging in just 30 minutes, thanks to its impressive 170kW DC charging capacity. This swift and efficient process enables you to charge from a 30% state of charge (SOC) to 80%, providing you with an ample power top-up for maximum ease and convenience.



### BYD M6 Intelligent Cockpit

The center console boasts a modern and elegant sculpted ball head shift, emphasizing the harmonious flow from front to back and adding a touch of refined beauty. The 12.8-inch rotating screen opens a new journey of smart travel.