

# LAPORAN KELOMPOK

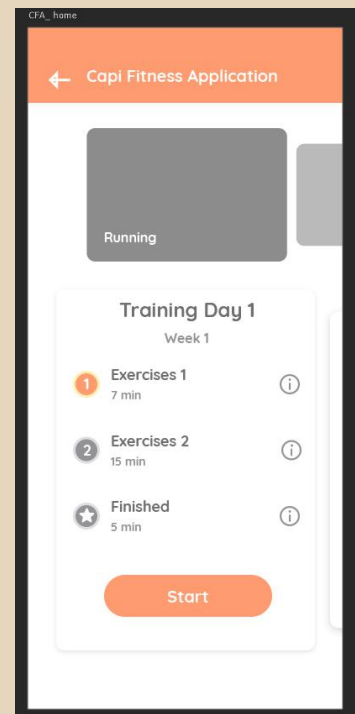
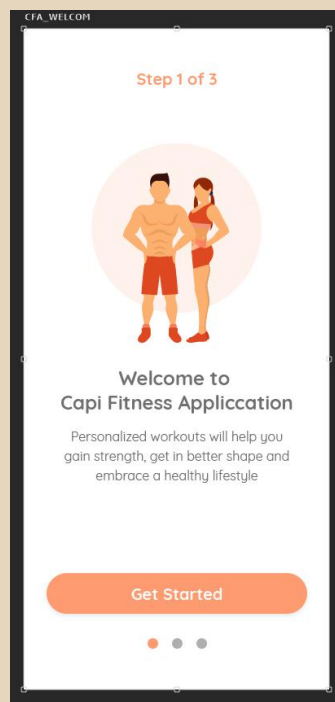
**Nama Kelompok :**

- \* William Tan 4311801055
- \* Kero Baganet 4311811003
- \* Marsella Aurora Agustin 4311811017

**Link URL Acuan :**

- [Dribble.com](https://dribbble.com)
- <https://capi.design/cafite-workout-ui-kit/>

**ScreenShot APP Referensi:**



CFA\_Login

← Login

Login with email

Login with Facebook

Login with Google+

Don't have account?

Register

CFA\_Register

← Register

Email

Password

Confirm Password

Sign in

CFA\_Profile

← Register

Birthday Aug 25, 1990

Height 175 cm

Weight 75 kg

Gender ☒ Male ☐ Female

My Fitness Level Beginner


Manage My Data >

Restart Basic Plan

Restone Subscription

🏃 🍴 🏠 📅 ✕

**ScreenShot APP Yang Telah Dibuat beserta kode .html nya.**

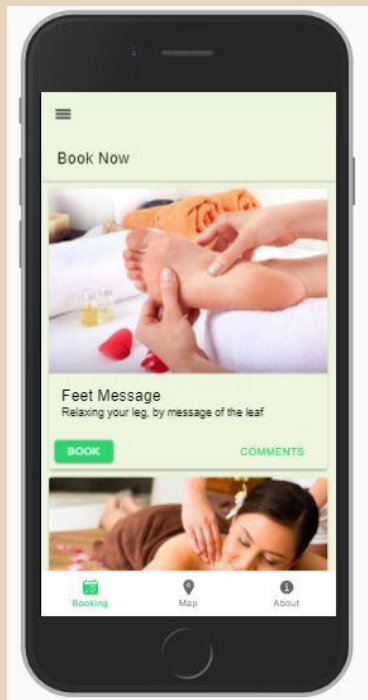


## Kode yang digunakan

```
src > app > pages > tutorial > tutorial.html > ion-content > ion-slides > ion-slide > p
1 <ion-header>
2   <ion-toolbar class="ion-no-border" >
3     <ion-buttons slot="end">
4       <ion-button color='primary' (click)="startApp()" [hidden]="!showSkip">Skip</ion-button>
5     </ion-buttons>
6   </ion-toolbar>
7 </ion-header>
8
9 <ion-content fullscreen="true" color="tertiary" >
10  <ion-slides #slides (ionSlideWillChange)="onSlideChangeStart($event)" pager="false">
11    <ion-slide>
12      
13      <h2 class="slide-title">
14        Sky
15        <b>Message</b>
16      </h2>
17      <p>
18        The
19        <b>Body Message</b> Practical use of message when you are relaxing your mind and body
20        use.
21      </p>
22    </ion-slide>
23
24    <ion-slide>
25      
26      <h2 class="slide-title">Foot Message</h2>
27      <p>
28        <b>Relaxing</b> is an important part of life</p>
29    </ion-slide>
```

```
<ion-slide>
  
  <h2 class="slide-title">Full Message?</h2>
  <p>
    <b>Enjoy</b> the beauty of life</p>
</ion-slide>

<ion-slide>
  
  <h2 class="slide-title">Let's Try!!</h2>
  <ion-button fill="clear" (click)="startApp()">
    Start
    <ion-icon slot="end" name="arrow-forward"></ion-icon>
  </ion-button>
</ion-slide>
</ion-slides>
</ion-content>
```



Kode yang digunakan

```

<ion-header>
  <ion-toolbar color="tertiary">
    <ion-buttons slot="start">
      <ion-menu-button></ion-menu-button>
    </ion-buttons>
    <ion-title>
      </ion-title>
    </ion-title>
  </ion-toolbar>
</ion-header>

<ion-content color="tertiary">
  <ion-header>
    <ion-toolbar color="tertiary">
      <ion-title size="large">Book Now</ion-title>
    </ion-toolbar>
  </ion-header>

  <ion-card class="welcome-card" color="tertiary">
    
    <ion-card-content>
      <ion-card-title>Feet Massage</ion-card-title>
      <p>Relaxing your leg, by message of the leaf </p>
    </ion-card-content>
    <ion-row>
      <ion-col size="3">
        <ion-button size="small" expand="block" (click)="beli(item)">
          <div>Book</div>
        </ion-button>
      </ion-col>
    </ion-row>
  </ion-card>
</ion-content>

```

```

<ion-row>
  <ion-col size="3">
    <ion-button size="small" expand="block" (click)="beli(item)">
      <div>Book</div>
    </ion-button>
  </ion-col>
  <ion-col size="4">
    <ion-button size="small" fill="clear">

    </ion-button>
  </ion-col>
  <ion-col size="5">
    <ion-button size="small" fill="clear">
      <ion-icon ></ion-icon>
      <div>Comments</div>
    </ion-button>
  </ion-col>
</ion-row>
</ion-card>

```

```

ion-card class="welcome-card" color="tertiary">
  
  <ion-card-content>
    <ion-card-title>Body Message</ion-card-title>
    <p>Relaxing your body, spirits, and mind</p>
  </ion-card-content>
  <ion-row>
    <ion-col size="3">
      <ion-button size="small" expand="block" (click)="beli(item)">
        <div>Book</div>
      </ion-button>

```



```

    <ion-col size="4">
      <ion-button size="small" fill="clear">

        </ion-button>
    </ion-col>
    <ion-col size="5">
      <ion-button size="small" fill="clear">
        <ion-icon></ion-icon>
        <div>Comments</div>
      </ion-button>

    </ion-col>
  </ion-row>
</ion-card>

```

```

<ion-card class="welcome-card" color="tertiary">
  
  <ion-card-content>
    <ion-card-title>Full Message</ion-card-title>
    <p>The true way of life</p>
  </ion-card-content>
  <ion-row>
    <ion-col size="3">
      <ion-button size="small" expand="block" (click)="beli(item)">
        <div>Book</div>
      </ion-button>
    </ion-col>
    <ion-col size="4">
      <ion-button size="small" fill="clear">

```


```

    <ion-col size="5">
      <ion-button size="small" fill="clear">
        <ion-icon></ion-icon>
        <div>Comments</div>
      </ion-button>

    </ion-col>
  </ion-row>
</ion-card>

</ion-content>

```



Kode yang digunakan

```

1 <ion-header>
2   <ion-toolbar>
3     <ion-title>Login</ion-title>
4   </ion-toolbar>
5 </ion-header>
6
7
8 <ion-content>
9   <div class="login-logo">
10    
11  </div>
12
13  <form #loginForm="ngForm" novalidate>
14    <ion-list>
15      <ion-item>
16        <ion-label position="stacked" color="primary">Username</ion-label>
17        <ion-input [(ngModel)]="login.username" name="username" type="text" #username="ngModel" spellcheck="false"
18          required>
19        </ion-input>
20      </ion-item>
21
22      <ion-text color="danger">
23        <p [hidden]="username.valid || submitted == false" class="ion-padding-start">
24          Username is required
25        </p>
26      </ion-text>
27    </ion-list>
28  </form>
29 </ion-content>
30 </ion-view>
31 </ion-controller>

```


```

<ion-item>
  <ion-label position="stacked" color="primary">Password</ion-label>
  <ion-input [(ngModel)]="login.password" name="password" type="password" #password="ngModel" required>
</ion-input>
</ion-item>

<ion-text color="danger">
  <p [hidden]="password.valid || submitted == false" class="ion-padding-start">
    Password is required
  </p>
</ion-text>
</ion-list>

<ion-row>
  <ion-col>
    <ion-button (click)="onLogin(loginForm)" type="submit" expand="block">Login</ion-button>
  </ion-col>
  <ion-col>
    <ion-button (click)="onSignup()" color="light" expand="block">Signup</ion-button>
  </ion-col>
</ion-row>
</form>
</ion-content>

```





## Kode yang digunakan

```
<ion-header>
  <ion-toolbar>
    <ion-title>Signup</ion-title>
  </ion-toolbar>
</ion-header>


<ion-content>

  <div class="signup-logo">
    
  </div>

  <form #signupForm="ngForm" novalidate>
    <ion-list lines="none">
      <ion-item>
        <ion-label position="stacked" color="primary">Username</ion-label>
        <ion-input [(ngModel)]="signup.username" name="username" type="text" #username="ngModel" required>
        </ion-input>
      </ion-item>
      <ion-text color="danger">
        <p [hidden]="username.valid || submitted == false" class="ion-padding-start">
          Username is required
        </p>
      </ion-text>
    </ion-list>
  </form>
</ion-content>
```

```
      <ion-item>
        <ion-label position="stacked" color="primary">Password</ion-label>
        <ion-input [(ngModel)]="signup.password" name="password" type="password" #password="ngModel" required>
        </ion-input>
      </ion-item>
      <ion-text color="danger">
        <p [hidden]="password.valid || submitted == false" class="ion-padding-start">
          Password is required
        </p>
      </ion-text>
    </ion-list>

    <div class="ion-padding">
      <ion-button (click)="onSignup(signupForm)" type="submit" expand="block">Create</ion-button>
    </div>
  </form>
</ion-content>
```



Kode yang digunakan

```
<ion-header>
  <ion-toolbar color="tertiary">
    <ion-buttons slot="start">
      <ion-menu-button></ion-menu-button>
    </ion-buttons>
    <ion-title>Support</ion-title>
  </ion-toolbar>
</ion-header>

<ion-content color="tertiary">
  <div class="support-logo">
    
  </div>

  <form #submitForm="ngForm" novalidate (ngSubmit)="submit(submitForm)" color="tertiary">
    <ion-list lines="none">
      <ion-item >
        <ion-label position="stacked" color="primary">Enter your support message below</ion-label>
        <ion-textarea [(ngModel)]="supportMessage" name="supportQuestion" #supportQuestion="ngModel" rows="6" required>
        </ion-item>
      </ion-list>

      <ion-text color="danger">
        <p [hidden]="supportQuestion.valid || submitted === false" class="ion-padding-start">
          Support message is required
        </p>
      </ion-text>
    </form>
  </ion-content>
```

```
<div class="ion-padding">  
  <ion-button expand="block" type="submit">Submit</ion-button>  
</div>  
</form>  
</ion-content>
```