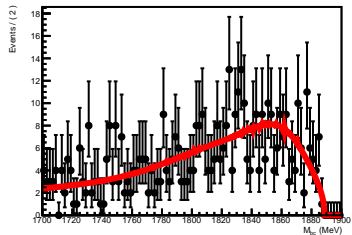
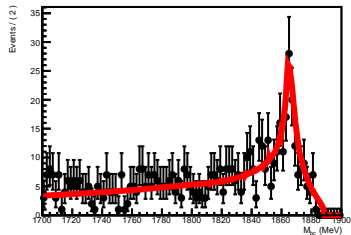
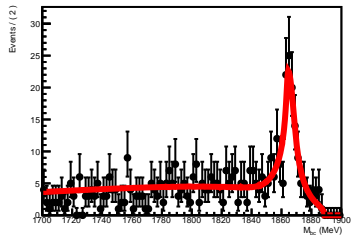
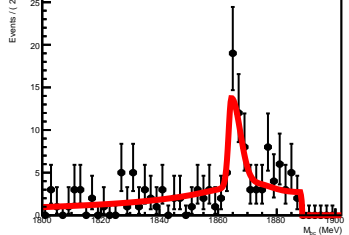
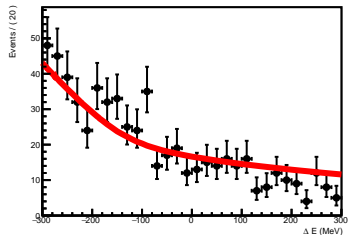
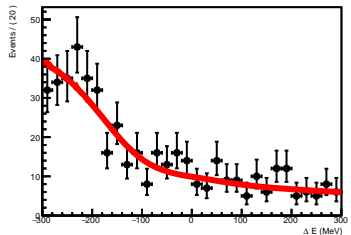
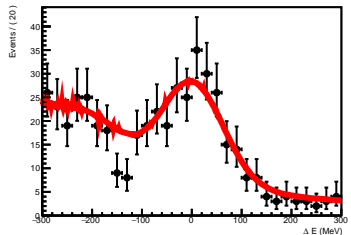


$\Delta E < -200$ (MeV) $-200 < \Delta E < 0$ (MeV) $\Delta E > 0$ (MeV) $|\Delta p| < 50$ (MeV) $M_{bc} < 1800$ MeV $1800 < M_{bc} < 1850$ MeV $M_{bc} > 1850$ MeV $|\Delta p| > 150$ (MeV)