

[https://www.esploradores.com/wp-content/uploads/2019/11/PINOUT-NodeMCU\\_1.0-V2-2\\_2.jpg](https://www.esploradores.com/wp-content/uploads/2019/11/PINOUT-NodeMCU_1.0-V2-2_2.jpg)



**Proyecto la Caja**

Sheet: /Prueba\_1/  
File: Prueba\_1.kicad\_sch

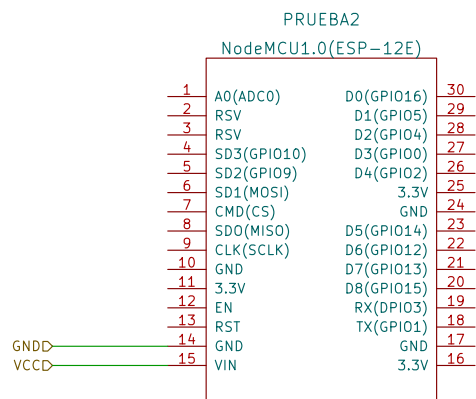
**Title: Testing de esquematicos**

Size: A4 Date: 2022-11-26

KiCad E.D.A. kicad 6.0.2+dfsg-1

**Rev: 0.0.1**

Id: 2/6



[https://www.esploradores.com/wp-content/uploads/2019/11/PINOUT-NodeMCU\\_1.0-V2-2\\_2.jpg](https://www.esploradores.com/wp-content/uploads/2019/11/PINOUT-NodeMCU_1.0-V2-2_2.jpg)



**Proyecto la Caja**

Sheet: /Prueba\_2/

File: Prueba\_2.kicad\_sch

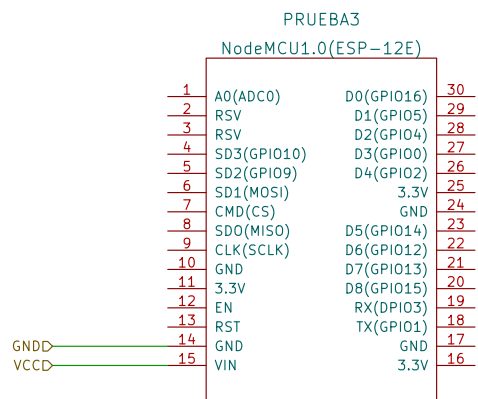
**Title: Testing de esquematicos**

Size: A4 Date: 2022-11-26

KiCad E.D.A. kicad 6.0.2+dfsg-1

**Rev: 0.0.1**

Id: 3/6



[https://www.esploradores.com/wp-content/uploads/2019/11/PINOUT-NodeMCU\\_1.0-V2-2\\_2.jpg](https://www.esploradores.com/wp-content/uploads/2019/11/PINOUT-NodeMCU_1.0-V2-2_2.jpg)



**Proyecto la Caja**

Sheet: /Prueba\_3/

File: Prueba\_3.kicad\_sch

**Title: Testing de esquematicos**

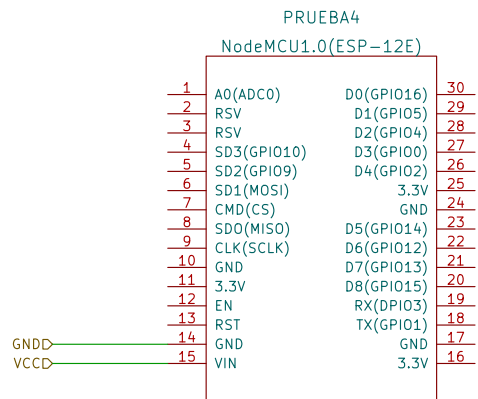
Size: A4

Date: 2022-11-26

**Rev: 0.0.1**

KiCad E.D.A. kicad 6.0.2+dfsg-1

Id: 4/6



[https://www.esploradores.com/wp-content/uploads/2019/11/PINOUT-NodeMCU\\_1.0-V2-2\\_2.jpg](https://www.esploradores.com/wp-content/uploads/2019/11/PINOUT-NodeMCU_1.0-V2-2_2.jpg)



**Proyecto la Caja**

Sheet: /Prueba\_4/  
File: Prueba\_4.kicad\_sch

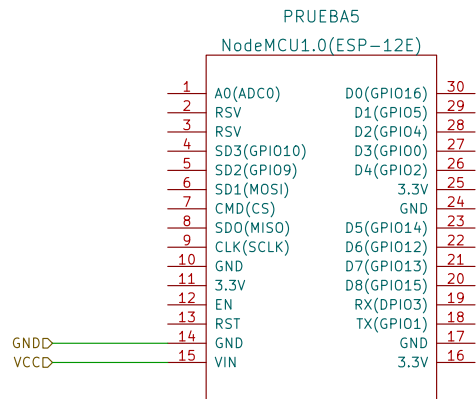
**Title: Testing de esquematicos**

Size: A4 Date: 2022-11-26

KiCad E.D.A. kicad 6.0.2+dfsg-1

**Rev: 0.0.1**

Id: 5/6



[https://www.esploradores.com/wp-content/uploads/2019/11/PINOUT-NodeMCU\\_1.0-V2-2\\_2.jpg](https://www.esploradores.com/wp-content/uploads/2019/11/PINOUT-NodeMCU_1.0-V2-2_2.jpg)



Proyecto la Caja

Sheet: /Prueba\_5/  
File: Prueba\_5.kicad\_sch

Title: Testing de esquematicos

Size: A4 Date: 2022-11-26  
KiCad E.D.A. kicad 6.0.2+dfsg-1

Rev: 0.0.1  
Id: 6/6