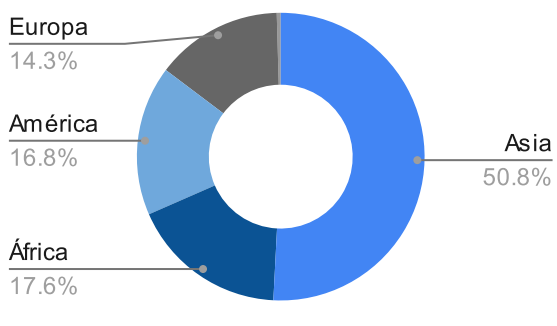
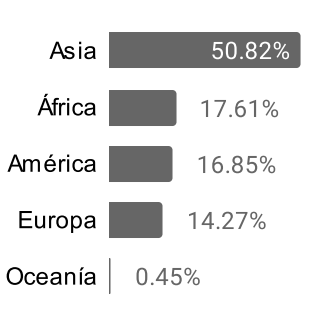


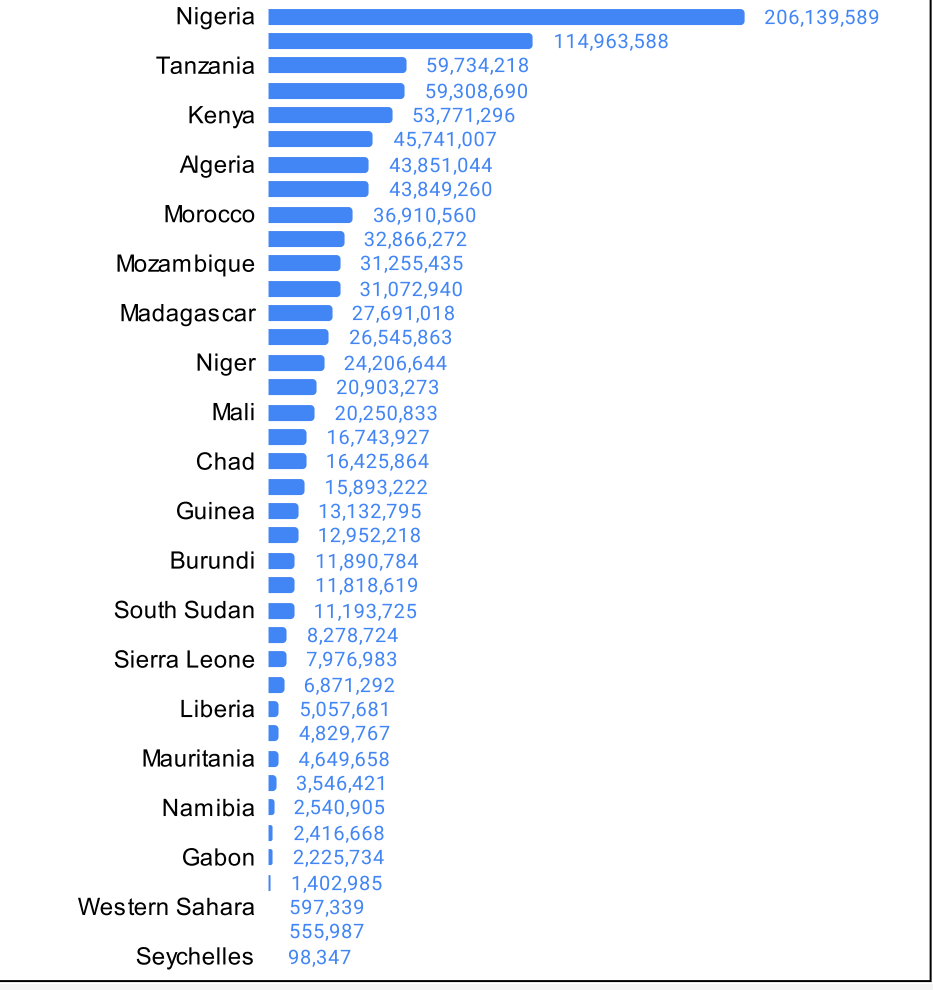
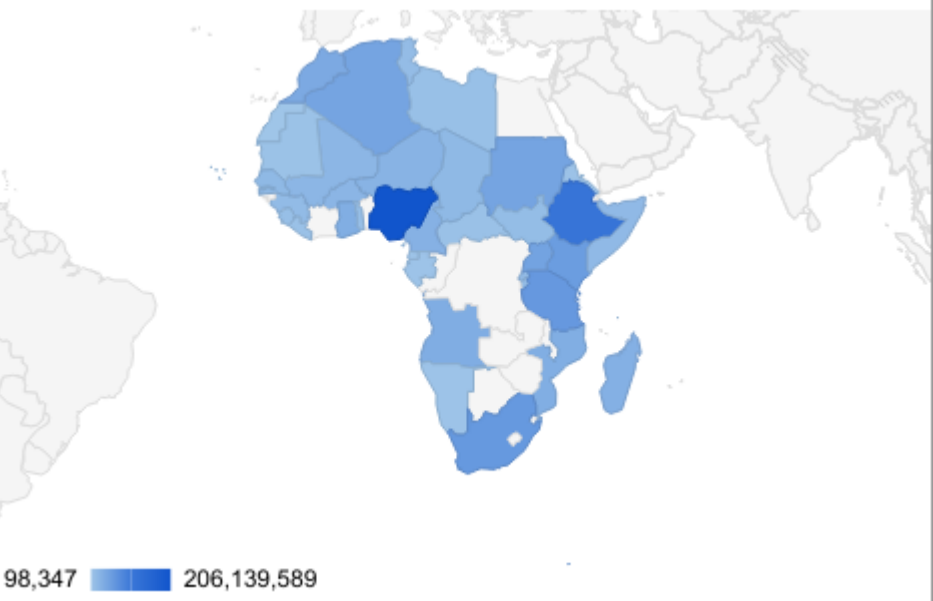
Población mundial 2020 por países

Continente /"Continent"	Σ Población /" Population"	% Población /"Population"
Asia	3,001,121,672	50.82%
África	1,040,161,175	17.61%
América	994,940,242	16.85%
Europa	842,786,012	14.27%
Oceanía	26,426,664	0.45%
Grand Total	5,905,435,765	100.00%

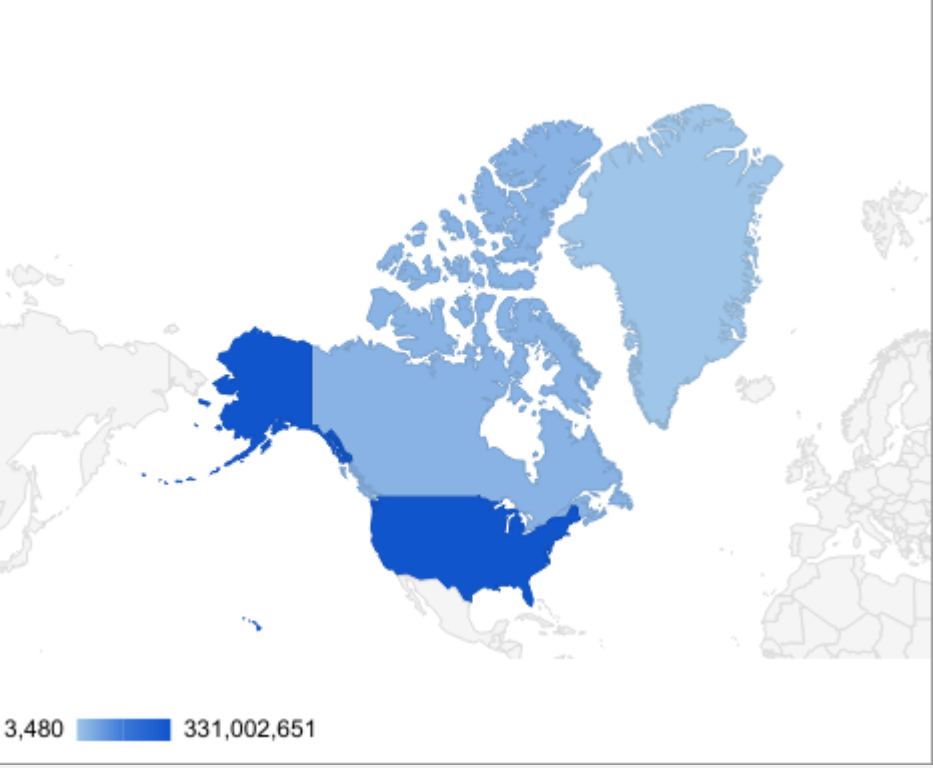


Continente /" Continent"	Pais /"Country (or dependency)"	Σ Población /" Population"	% Población /"Population"
África	Nigeria	206,139,589	3.49%
	Etiopia	114,963,588	1.95%
	Tanzania	59,734,218	1.01%
	South Africa	59,308,690	1.00%
	Kenya	53,771,296	0.91%
	Uganda	45,741,007	0.77%
	Algeria	43,851,044	0.74%
	Sudan	43,849,260	0.74%
	Morocco	36,910,560	0.63%
	Angola	32,866,272	0.56%
	Mozambique	31,255,435	0.53%
	Ghana	31,072,940	0.53%
	Madagascar	27,691,018	0.47%
	Cameroon	26,545,863	0.45%
	Niger	24,206,644	0.41%
	Burkina Faso	20,903,273	0.35%
	Mali	20,250,833	0.34%
	Senegal	16,743,927	0.28%
	Chad	16,425,864	0.28%
	Somalia	15,893,222	0.27%
	Guinea	13,132,795	0.22%
	Rwanda	12,952,218	0.22%
	Burundi	11,890,784	0.20%
	Tunisia	11,818,619	0.20%
	South Sudan	11,193,725	0.19%
	Togo	8,278,724	0.14%
	Sierra Leone	7,976,983	0.14%
	Libya	6,871,292	0.12%
	Liberia	5,057,681	0.09%
	Central African Republic	4,829,767	0.08%
	Mauritania	4,649,658	0.08%
	Eritrea	3,546,421	0.06%
	Namibia	2,540,905	0.04%
	Gambia	2,416,668	0.04%
	Gabon	2,225,734	0.04%
	Equatorial Guinea	1,402,985	0.02%
	Western Sahara	597,339	0.01%
	Cabo Verde	555,987	0.01%
	Seychelles	98,347	0.00%
África Total		1,040,161,175	17.61%
América	United States	331,002,651	5.61%
	Brazil	212,559,417	3.60%
	Mexico	128,932,753	2.18%
	Colombia	50,882,891	0.86%
	Argentina	45,195,774	0.77%
	Canada	37,742,154	0.64%
	Peru	32,971,854	0.56%
	Venezuela	28,435,940	0.48%
	Guatemala	17,915,568	0.30%
	Ecuador	17,643,054	0.30%
	Bolivia	11,673,021	0.20%
	Haiti	11,402,528	0.19%
	Cuba	11,326,616	0.19%
	Dominican Republic	10,847,910	0.18%
	Honduras	9,904,607	0.17%
	Paraguay	7,132,538	0.12%
	Nicaragua	6,624,554	0.11%
	Costa Rica	5,094,118	0.09%
	Panama	4,314,767	0.07%
	Uruguay	3,473,730	0.06%
	Jamaica	2,961,167	0.05%
	Puerto Rico	2,860,853	0.05%
	Trinidad And Tobago	1,399,488	0.02%
	Guyana	786,552	0.01%
	Belize	397,628	0.01%
	Bahamas	393,244	0.01%
	Martinique	375,265	0.01%
	Barbados	287,375	0.00%
	Aruba	106,766	0.00%
	Dominica	71,986	0.00%
	Cayman Islands	65,722	0.00%
	Bermuda	62,278	0.00%
	Greenland	56,770	0.00%
	British Virgin Islands	30,231	0.00%
	Montserrat	4,992	0.00%
	Falkland Islands	3,480	0.00%
América Total		994,940,242	16.85%
Asia	China	1,439,323,776	24.37%
	Indonesia	273,523,615	4.63%
	Pakistan	220,892,340	3.74%
	Japan	126,476,461	2.14%
	Philippines	109,581,078	1.86%
	Egypt	102,334,404	1.73%
	Vietnam	97,338,579	1.65%
	Iran	83,992,949	1.42%
	Thailand	69,799,978	1.18%
	South Korea	51,269,185	0.87%
	Iraq	40,222,493	0.68%
	Afghanistan	38,928,346	0.66%
	Saudi Arabia	34,813,871	0.59%
	Uzbekistan	33,469,203	0.57%
	Malaysia	32,365,999	0.55%
	Yemen	29,825,964	0.51%
	Nepal	29,136,808	0.49%
	North Korea	25,778,816	0.44%
	Taiwan	23,816,775	0.40%
	Sri Lanka	21,413,249	0.36%
	Syria	17,500,658	0.30%
	Cambodia	16,718,965	0.28%
	Jordan	10,203,134	0.17%
	United Arab Emirates	9,890,402	0.17%
	Israel	8,655,535	0.15%
	Hong Kong	7,496,981	0.13%
	Laos	7,275,560	0.12%
	Lebanon	6,825,445	0.12%
	Kyrgyzstan	6,524,195	0.11%
	Turkmenistan	6,031,200	0.10%
	Singapore	5,850,342	0.10%
	Oman	5,106,626	0.09%
	Kuwait	4,270,571	0.07%
	Mongolia	3,278,290	0.06%
	Macao	649,335	0.01%
	Maldives	540,544	0.01%
	India	0	0.00%
Asia Total		3,001,121,672	50.82%
Europa	Russia	145,934,462	2.47%
	Turkey	84,339,067	1.43%
	Germany	83,783,942	1.42%
	United Kingdom	67,886,011	1.15%
	France	65,273,511	1.11%
	Italy	60,461,826	1.02%
	Spain	46,754,778	0.79%
	Ukraine	43,733,762	0.74%
	Poland	37,846,611	0.64%
	Romania	19,237,691	0.33%
	Kazakhstan	18,776,707	0.32%
	Netherlands	17,134,872	0.29%
	Belgium	11,589,623	0.20%
	Greece	10,423,054	0.18%
	Portugal	10,196,709	0.17%
	Azerbaijan	10,139,177	0.17%
	Sweden	10,099,265	0.17%
	Hungary	9,660,351	0.16%
	Belarus	9,449,323	0.16%
	Austria	9,006,398	0.15%
	Serbia	8,737,371	0.15%
	Bulgaria	6,948,445	0.12%
	Denmark	5,792,202	0.10%
	Finland	5,540,720	0.09%
	Slovakia	5,459,642	0.09%
	Norway	5,421,241	0.09%
	Ireland	4,937,786	0.08%
	Croatia	4,105,267	0.07%
	Georgia	3,989,167	0.07%
	Bosnia And Herzegovina	3,280,819	0.06%
	Armenia	2,963,243	0.05%
	Albania	2,877,797	0.05%
	Lithuania	2,722,289	0.05%
	Slovenia	2,078,938	0.04%
	Latvia	1,886,198	0.03%
	Estonia	1,326,535	0.02%
	Cyprus	1,207,359	0.02%
	Montenegro	628,066	0.01%
	Luxembourg	625,978	0.01%
	Iceland	341,243	0.01%
	Andorra	77,265	0.00%
	Monaco	39,242	0.00%
	Liechtenstein	38,128	0.00%
	San Marino	33,931	0.00%
Europa Total		842,786,012	14.27%
Oceanía	Australia	25,499,884	0.43%
	New Caledonia	285,498	0.00%
	French Polynesia	280,908	0.00%
	Guam	168,775	0.00%
	Tonga	105,695	0.00%
	American Samoa	55,191	0.00%
	Cook Islands	17,564	0.00%
	Tuvalu	11,792	0.00%
Oceanía	Tokelau	1,357	0.00%
Oceanía Total		26,426,664	0.45%
Grand Total		5,905,435,765	100.00%

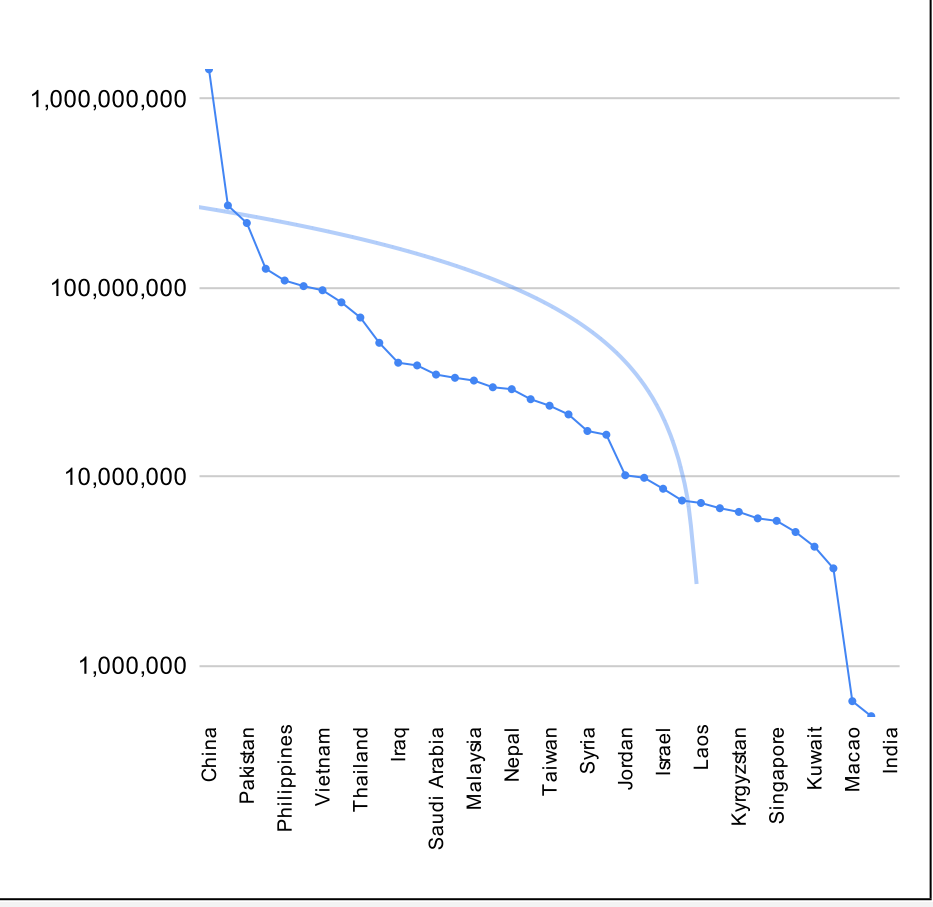
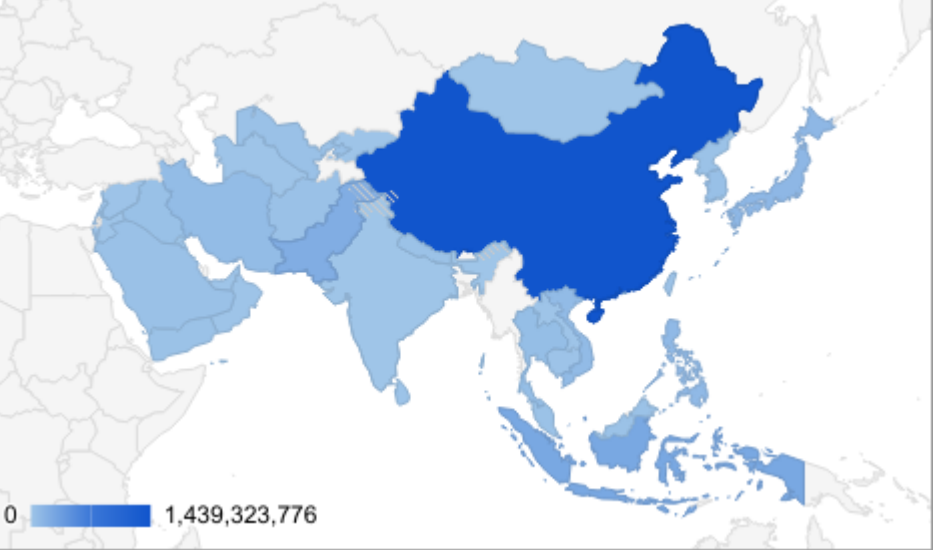
Población Continente Africano



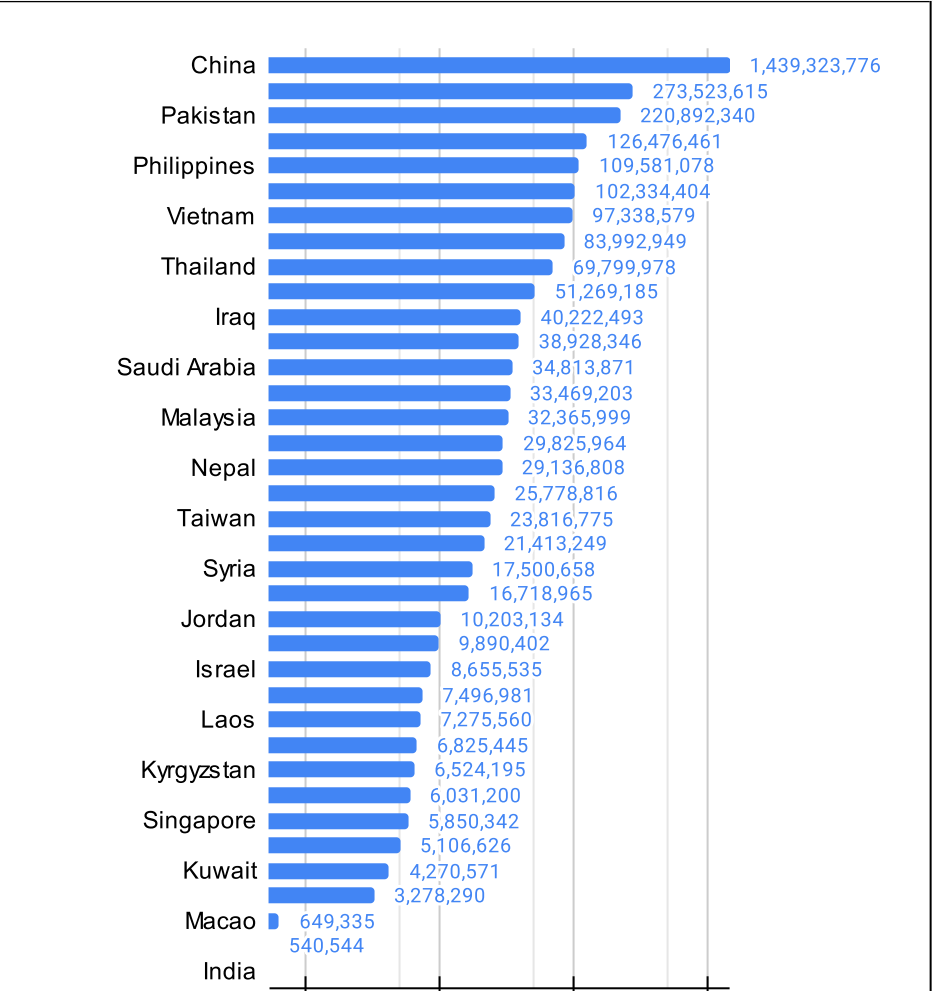
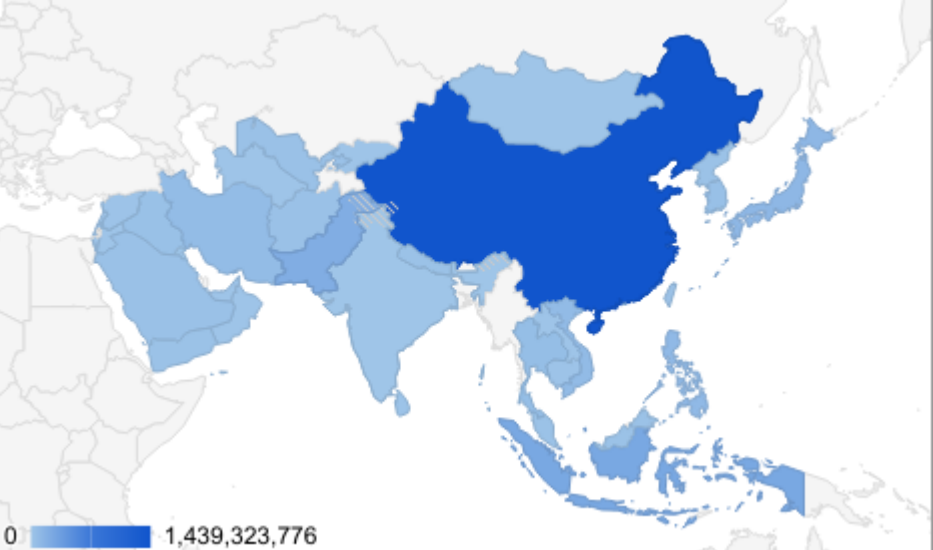
Población Continente Americano



Población Continente Asiático



Población Continente Europeo



Población Continente Oceánico

