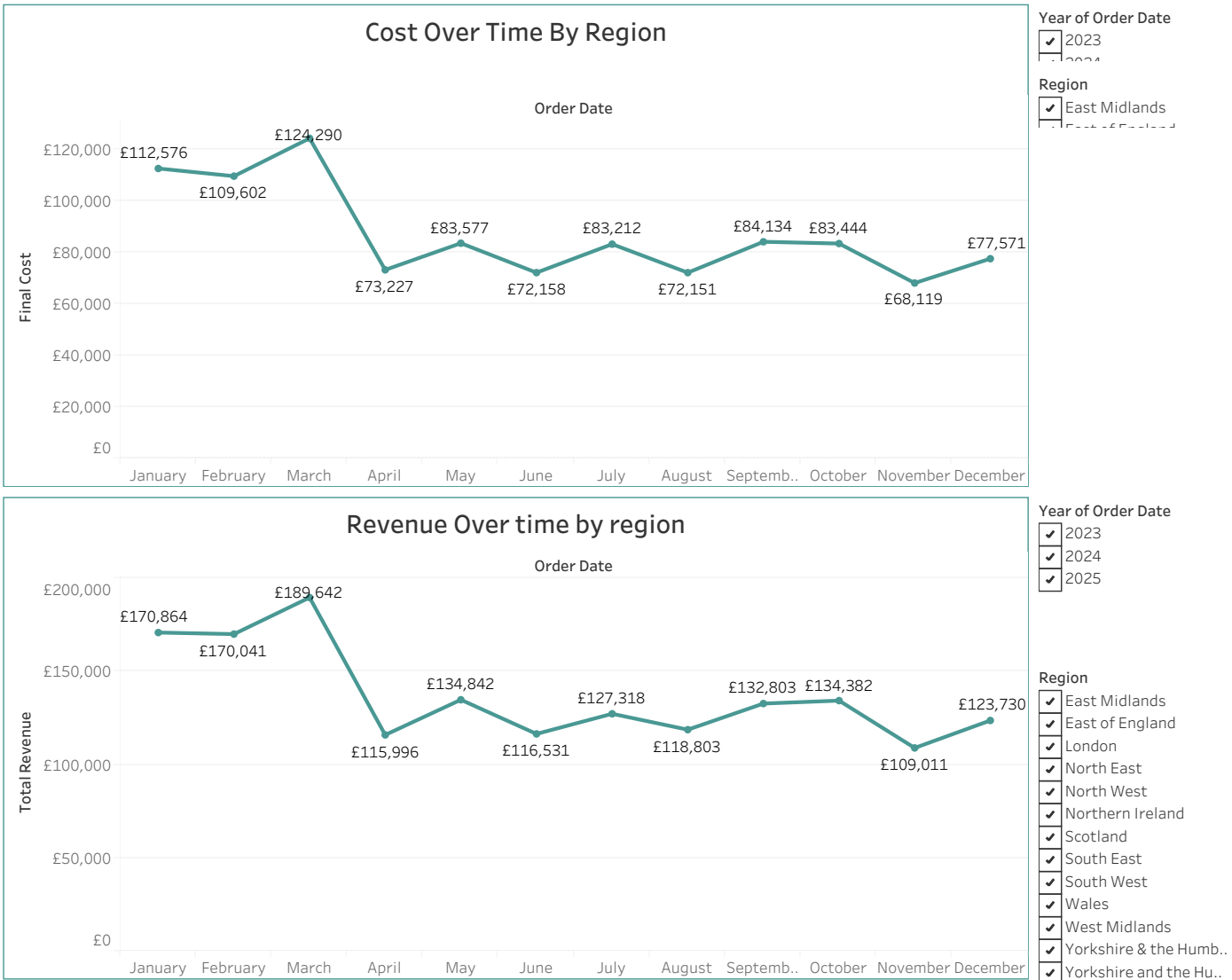


Ace Superstore Analysis

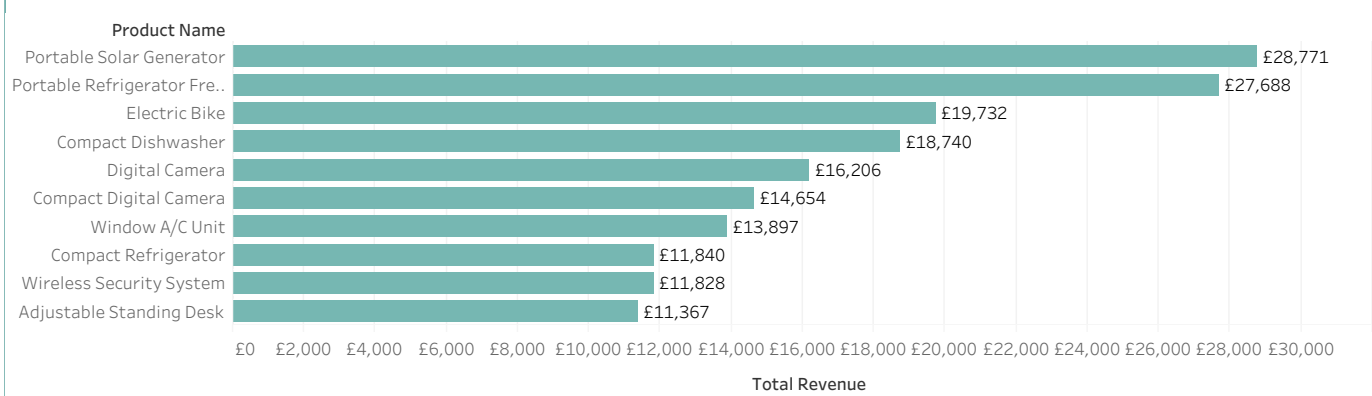
Total revenue appears to drop in 2025, but t..	Top products like Portable Solar Gener..	Product Seasonality Trend (Total Sales) - ..	Year-over-year product sales reveal c..	This view compares sales revenue and fin..	London leads significantly in total r..
--	--	--	---	--	---



Ace Superstore Analysis

Total revenue appears to drop in 2025, but t..	Top products like Portable Solar Gener..	Product Seasonality Trend (Total Sales) - ..	Year-over-year product sales reveal c..	This view compares sales revenue and fin..	London leads significantly in total r..
--	--	--	---	--	---

Top Best-Performing Products



Lowest Earning Orders by Revenue

Order ID	Plain Category	Region	
AFA-299374	Food	London	-£1.67
CCF-510430	Food	East of England	-£0.77
FLR-553771	Food	London	-£0.08
INT-994073	Food	South East	-£1.19
NFY-445394	Food	South West	-£1.57
NNR-119400	Food	London	-£0.41
SEL-567653	Food	East Midlands	-£0.57
TOZ-436225	Food	East of England	-£1.79
XBX-567819	Food	Scotland	-£1.74
XGT-786046	Food	Yorkshire & the Humber	£0.11

Highest Earning Orders by Revenue

Order ID	Plain Category	Region	
LBH-575068	Bicycles	East Midlands	£7,026.31
JTU-059137	Bicycles	South West	£6,551.93
EXW-171009	Outdoor	South West	£4,863.88
CFE-380125	Home	Scotland	£4,199.86
RHN-945795	Outdoor	Scotland	£4,159.90
UDF-960402	Outdoor	London	£4,139.90
IER-163956	Outdoor	West Midlands	£4,123.08
WDN-926004	Outdoor	North West	£3,926.38
LKJ-383680	Bicycles	Scotland	£3,760.17
FYB-126748	Home	Yorkshire and the Humber	£3,617.88

Ace Superstore Analysis

Total revenue appears to drop in 2025, but t..	Top products like Portable Solar Gener..	Product Seasonality Trend (Total Sales) - ..	Year-over-year product sales reveal c..	This view compares sales revenue and fin..	London leads significantly in total r..
--	--	--	---	--	---

Plain Categ..	Order Date											
	January	February	March	April	May	June	July	August	Septemb..	October	November	December
Bathroom	£946	£338	£644	£1,481	£174	£48	£73	£560	£314		£609	
Beauty	£2,584	£3,292	£3,299	£4,178	£3,183	£1,500	£369	£1,362	£1,664	£1,523	£2,513	£2,743
Garden	£5,142	£6,694	£6,803	£3,649	£3,518	£3,905	£3,209	£3,394	£4,237	£3,911	£4,113	£4,152

Year of Order Date

- ☒ 2023
- ☒ 2024
- ☒ 2025

Plain Category

- ☐ Accessories
- ☐ Apps
- ☐ Art Supplies
- ☐ Audio
- ☐ Automotive
- ☐ Baby
- ☒ Bathroom
- ☒ Beauty
- ☐ Bicycles
- ☐ Books
- ☐ Clothing
- ☐ Computers
- ☐ Crafts
- ☐ Electronics
- ☐ Fitness
- ☐ Food
- ☐ Footwear
- ☐ Furniture
- ☐ Gaming
- ☒ Garden
- ☐ Grooming
- ☐ Health
- ☐ Home
- ☐ Kitchen
- ☐ Music
- ☐ Office
- ☐ Others
- ☐ Outdoor
- ☐ Pets
- ☐ Photography
- ☐ Safety
- ☐ Sports
- ☐ Storage

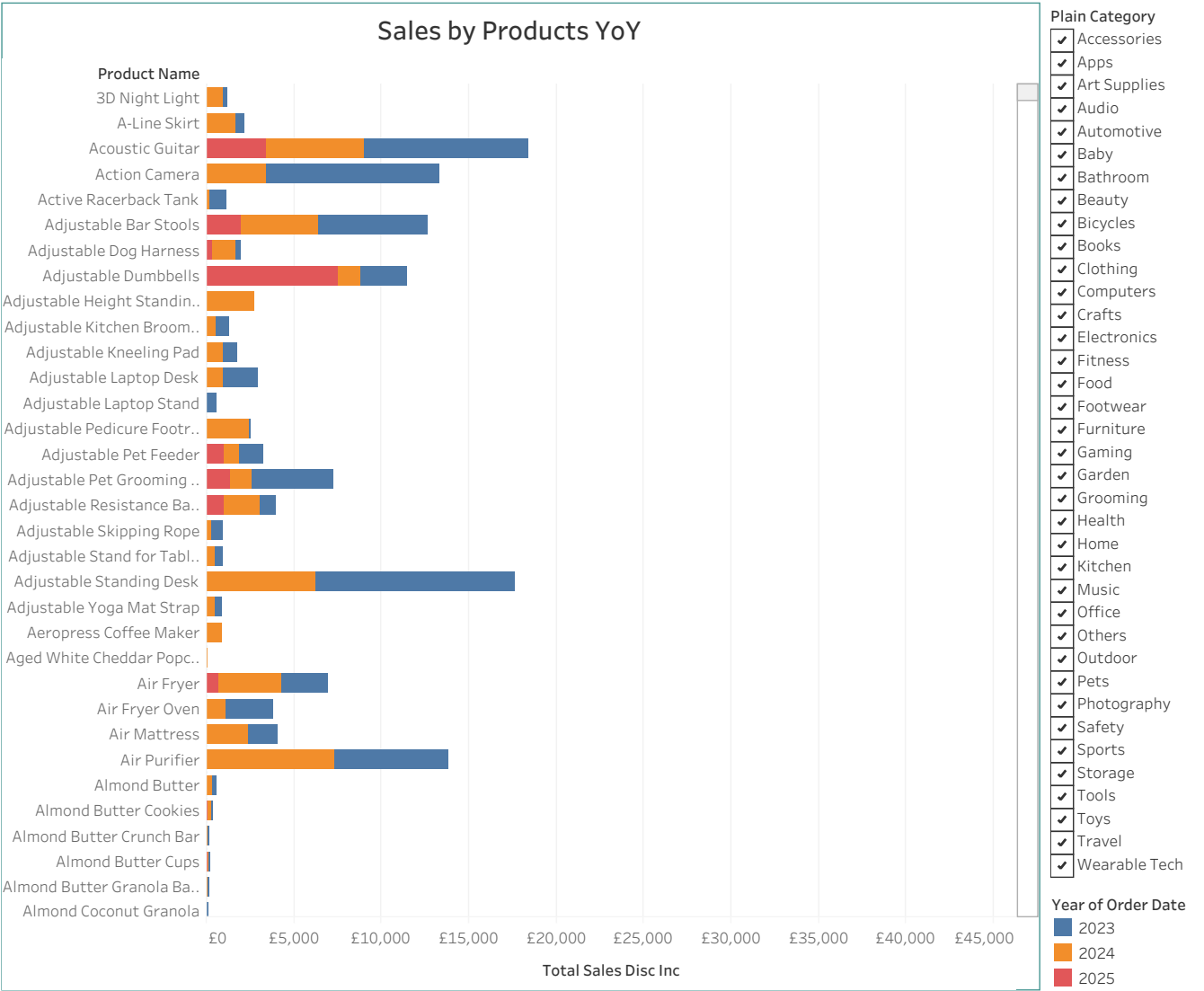
Total Sales Disc Inc

£48

£6,803

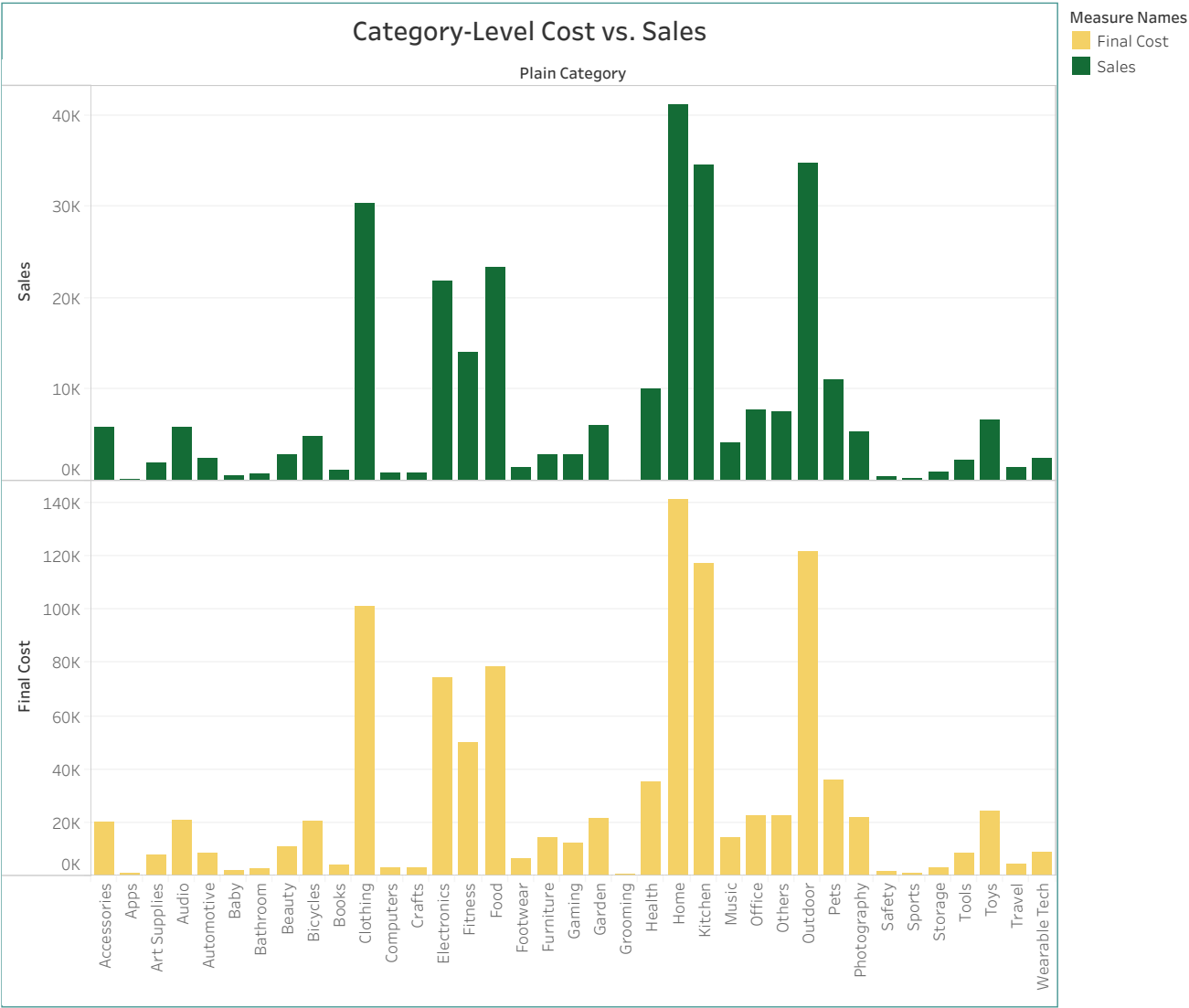
Ace Superstore Analysis

Total revenue appears to drop in 2025, but t..	Top products like Portable Solar Gener..	Product Seasonality Trend (Total Sales) - ..	Year-over-year product sales reveal c..	This view compares sales revenue and fin..	London leads significantly in total r..
--	--	--	---	--	---



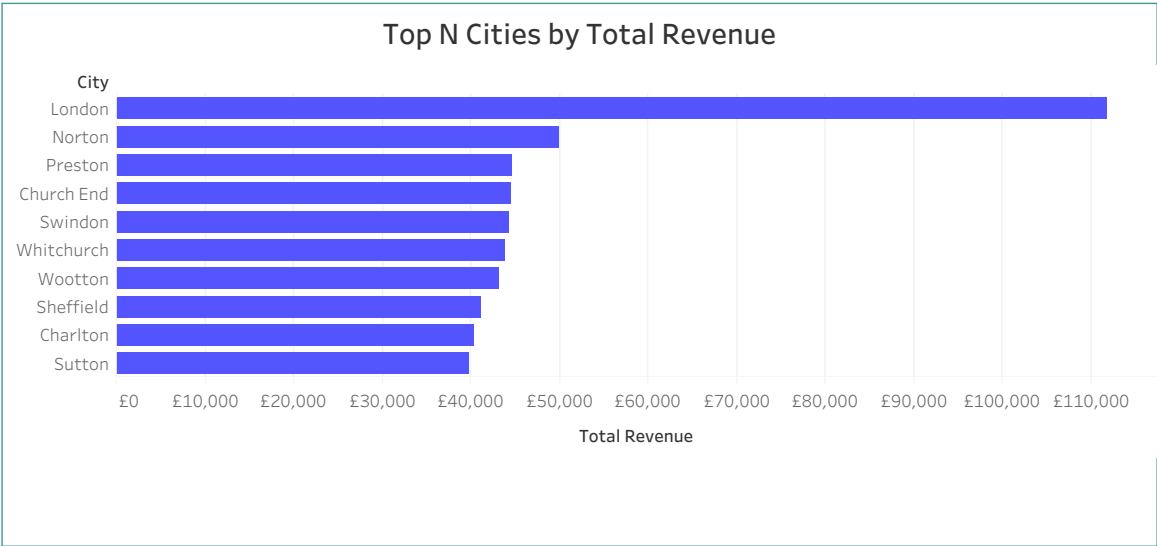
Ace Superstore Analysis

Total revenue appears to drop in 2025, but t..	Top products like Portable Solar Gener..	Product Seasonality Trend (Total Sales) - ..	Year-over-year product sales reveal c..	This view compares sales revenue and fin..	London leads significantly in total r..
--	--	--	---	--	---

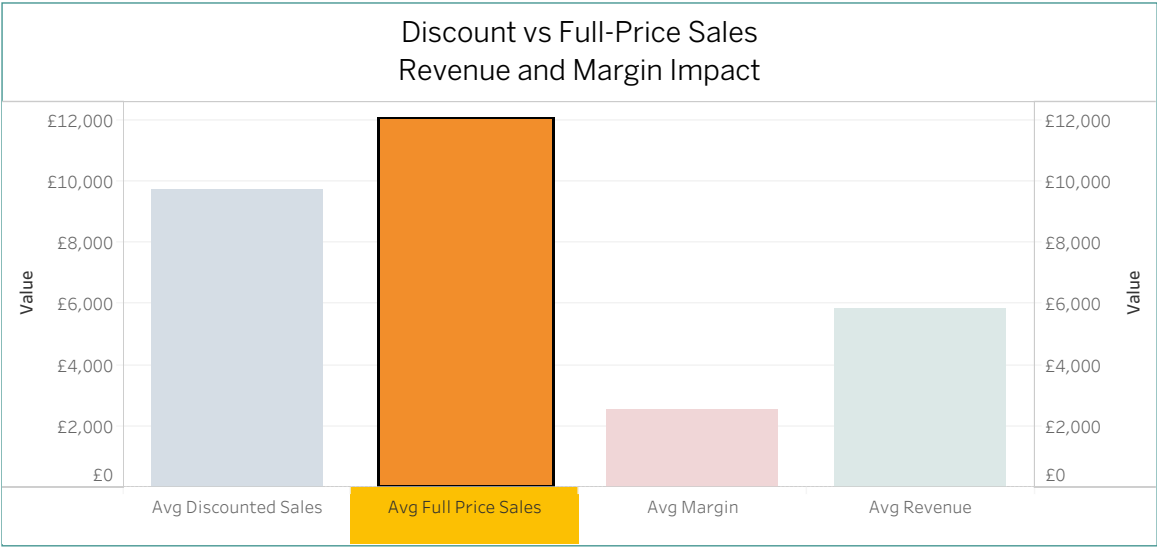


Ace Superstore Analysis

Total revenue appears to drop in 2025, but t..	Top products like Portable Solar Gener..	Product Seasonality Trend (Total Sales) - ..	Year-over-year product sales reveal c..	This view compares sales revenue and fin..	London leads significantly in total r..
--	--	--	---	--	---



Top N Cities
Top 10



Measure Names

- Avg Discounted Sales
- Avg Full Price Sales
- Avg Margin
- Avg Revenue