

SOCIALMEDIA - INSTAGRAM CLONE APP UI IN IONIC V1.0

Fabulous UI in Ionic

Created: 22/06/2023

Last Update: 22/06/2023

By: [RenderCodeTechnology](#)

Profile:

www.codecanyon.net.com/user/rendercodetechnology

E-mail: rendercodetechnology@gmail.com

TABLE OF CONTENTS

- A. [Basic Information](#)
- B. [Directories & File Uses](#)
- C. [Still have a question?](#)
- D. [Contact US](#)

A) Basic Information

- **Environment Setup** - Please visit this link and setup ionic CLI <https://ionicframework.com/docs/intro/cli>
- **Run our app with Expo** - Open **ionic-SocialMedia** folder on your selected IDE (VSCode is Recommended). Then follow below step.

- Run **npm install** command in terminal.

Note: If you get error in **npm install** then please try **yarn install** or **npm install --legacy-peer-deps**.

- For run android app you need to set your android sdk path at **ionic-SocialMedia/android/local.properties** at line number 8.

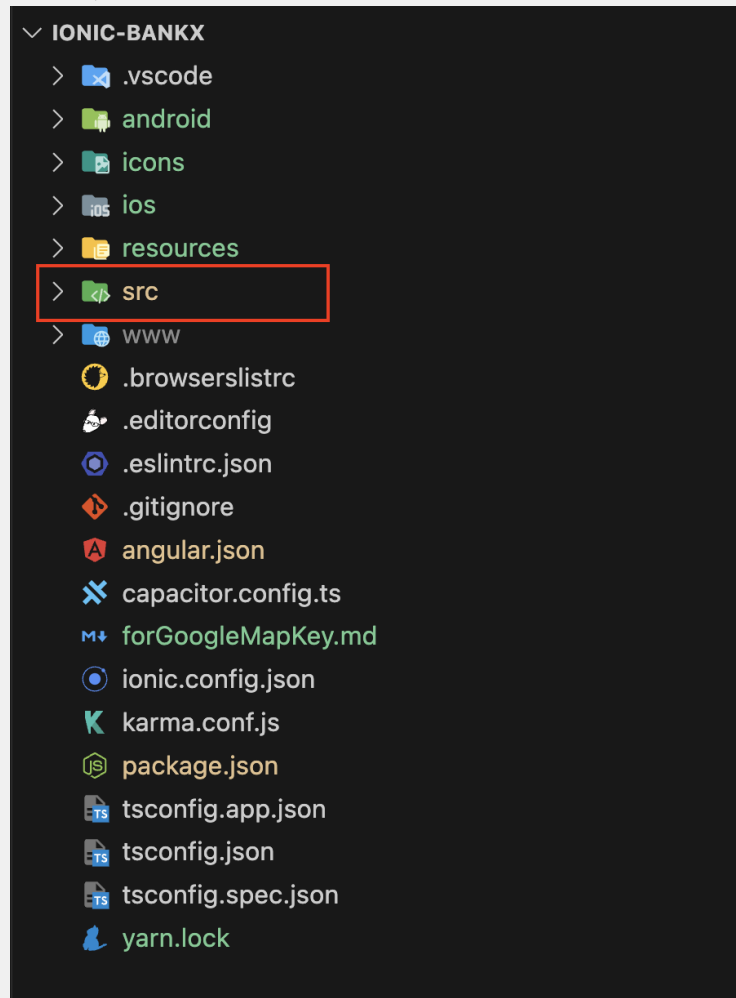
```
7 #Thu Jun 22 12:31:02 IST 2023
8 sdk.dir=/Users/UserName/Library/Android/sdk
9
```

- Run **ionic capacitor run android -l --external** command in terminal for run app for android.
 - Run **ionic capacitor run ios --livereload --external** command in terminal for run app for iOS.
For more about run ionic app please visit this link:<https://ionicframework.com/docs/cli/commands/capacitor-run>
- **Change App Icon-** <https://capacitorjs.com/docs/guides/splash-screens-and-icons>
- **Build & Release Android App-** <https://ionic.io/blog/building-and-releasing-your-capacitor-android-app>

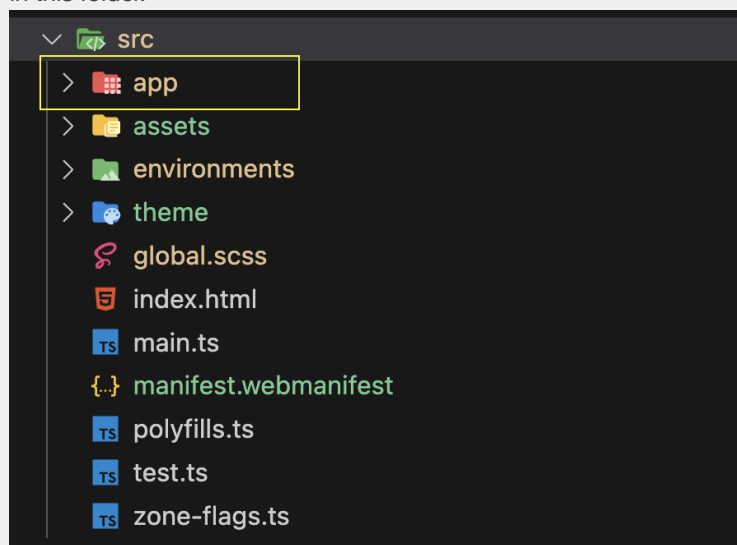
- **Build & Release iOS App-** <https://ionic.io/blog/building-and-releasing-your-capacitor-ios-app>

B) Directories & File Uses

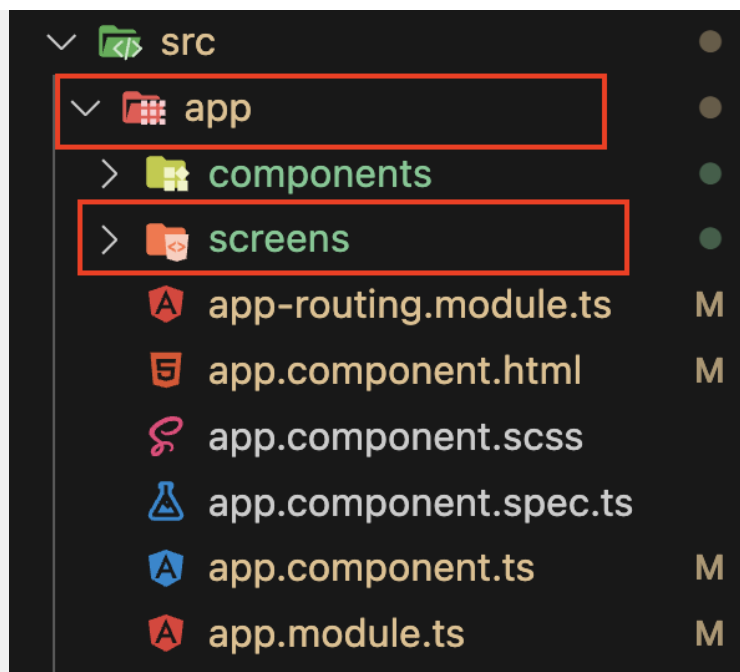
- **src** - Contain all images, fonts, screen code, services, environment variable, etc. in this folder



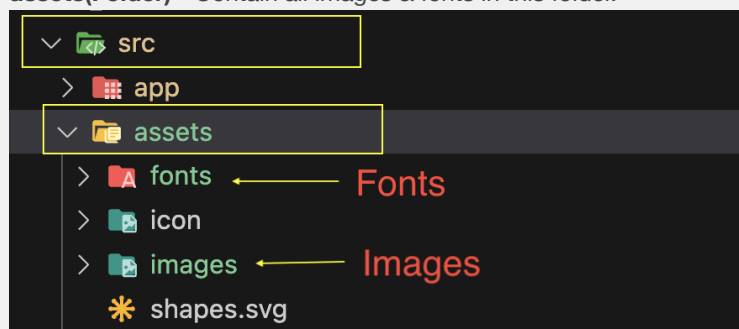
- **app(Folder)** - Contain all screens code, services, components in this folder.



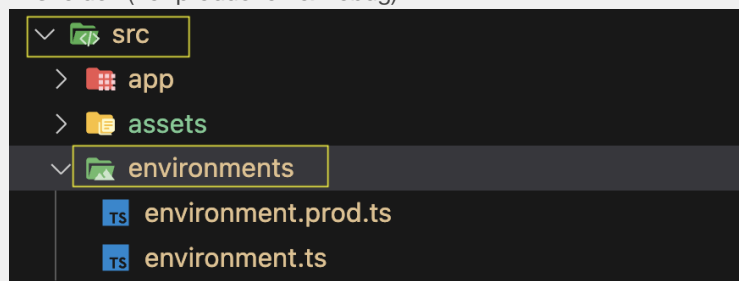
- **screens(Folder)** - Contain all screens code in this folder.



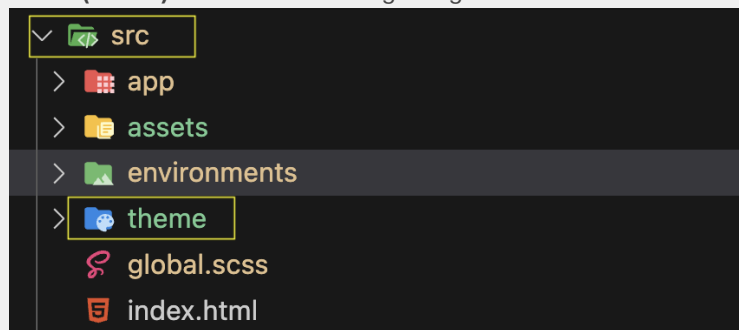
- **assets(Folder)** - Contain all images & fonts in this folder.



- **environments(Folder)** - Contain all environments variable in this folder. (For production & Debug).



- **theme(Folder)** - Contain all files regarding theme in this folder



C) Still Have a Question?

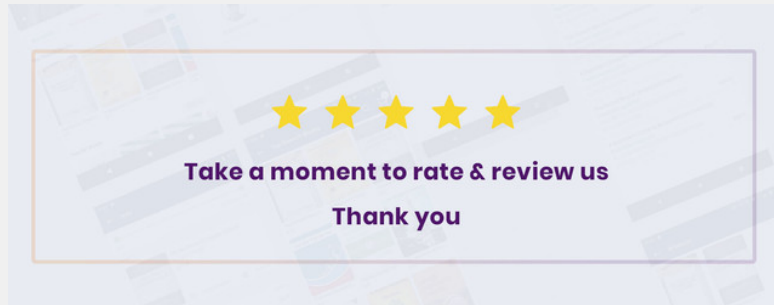
Please mail us on rendercodetechnology@gmail.com

D) Contact US

If you have any kind of problem with this code then please mail us on rendercodetechnology@gmail.com

If you have any project in flutter then please contact us. We are experience flutter developer team and build high quality apps for android and ios.

Once again, thank you so much for purchasing this item. As I said at the beginning, I'd be glad to help you if you have any questions relating to this item. No guarantees, but I'll do my best to assist. If you have a more general question relating to the application on Codecanyon, you might consider visiting the forums and asking your question in the "Item Discussion" section.



Feel Free To Contact Us rendercodetechnology@gmail.com