

Latest BTC Price

67,212

LatestPrice

BTC Daily Change Percentage

4.96%

DailyChange%

30-Day Avg Volume

89.95K

AvgVolume_30d

Select Date Range

7/18/2010



3/24/2024



Daily Change % By Date

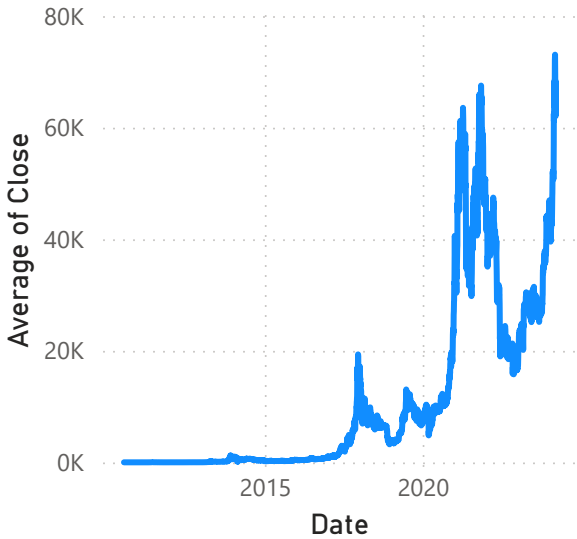
4.96%✓

Goal: 0%

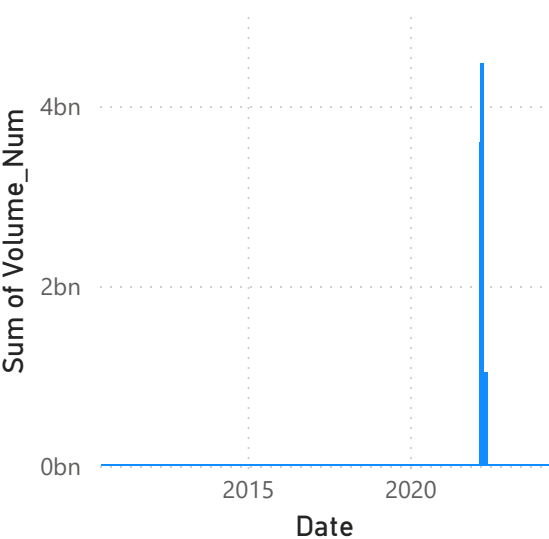
Bitcoin Performance Dashboard:

This Power BI dashboard offers a detailed snapshot of Bitcoin (BTC) metrics, including the latest price of 67,212, a daily change percentage of 4.96%, a 30-day average volume of 89.95K, and a goal daily change percentage of 4.96%. It features insightful visualizations such as the average close price by date, daily trading volume, daily change percentage by year, and a combined sum of volume and average close by year. With customizable filters, this dashboard is an effective tool for monitoring BTC trends and performance over time.

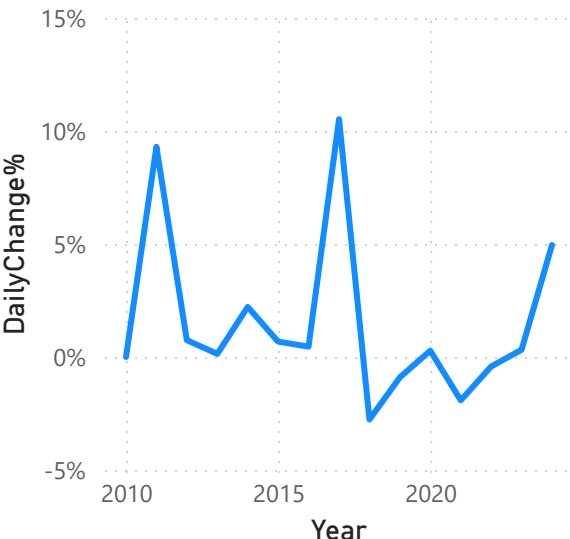
Average Of Close By Date



Daily Trading Volume



Daily Change % By Year



Sum Of Volume & Average Close By Year

