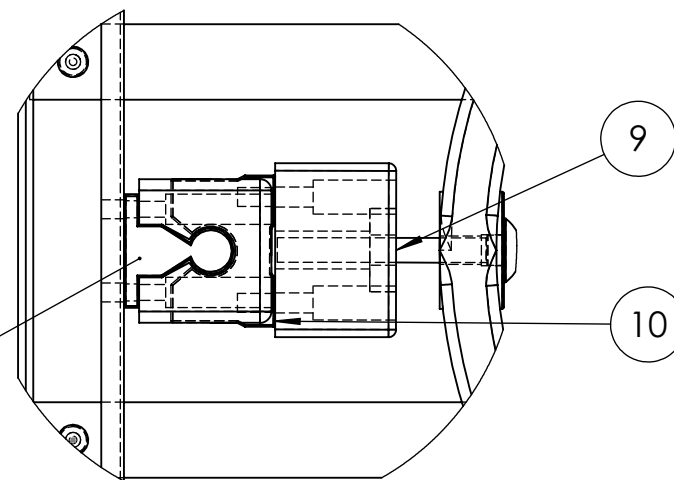
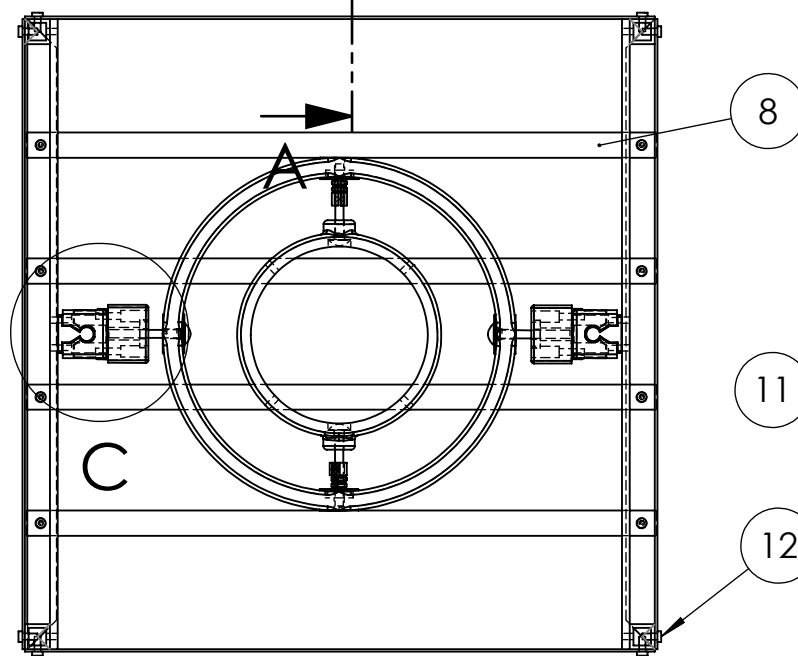
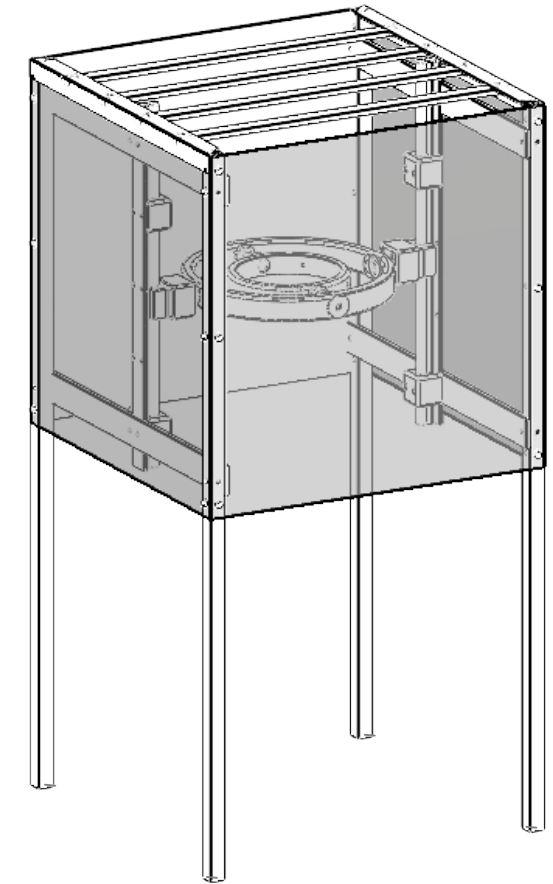


SECTION A-A
SCALE 1 : 6



DETAIL C
SCALE 1 : 2

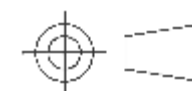


ITEM NO.	PART NUMBER	DESCRIPTION	QTY.
1	4.1.1	Bar	4
2	4.1.2	SHS	4
3	4.1.3	Polycarbonate Sheet	3
4	4.1.4	Plywood Sheet	1
5	4.1.5	SBR12UU Mount	2
6	4.1.6	Hardstop	4
7	4.2.0	Rotation Ring Assembly	1
8	4.3.0	Roof	1
9	22x8x7 bearing	22x8x7 bearing	2
10	SBR12UU	SBR12UU	2
11	SBR12 Linear Rail	SBR12 Linear Rail	2
12	M5 x 15	M5 Bolt	24

NOTES:
Assembly of
subsection 4

TITLE:

Cage Assembly



MONASH UNIVERSITY DEPARTMENT
OF MECHANICAL ENGINEERING

DATE:
24/05/2023

A3

SCALE:

DRN BY: DW

DWG NO. 4.0.0