

**COUNTY ELECTION REPORT**

State Form 47923 (R4/10-10)

Indiana Election Commission (IC 3-6-5-17; IC 3-6-5-17.5)

(CEB-9)

INSTRUCTIONS: Each county election board shall submit a report to the Indiana Election Division after each primary, general, and special election. The report must be mailed or hand delivered to the Indiana Election Division, Indiana Government Center South, 302 West Washington Street, Room E-204, Indianapolis, IN 46204-2743 not later than 14 days after each election.

COUNTY ELECTION REPORTFOR THE GENERAL ELECTION CONDUCTED ON NOVEMBER 6, 2012**REGISTRATION AND TURNOUT**

1. Number of registered voters in **county** at close of registration for this election: 12949
2. If the election was held only in part of the county, the number of registered voters in that part of the county at close of registration for this election:
NA
3. Number of voters voting in person at the polls: 5304
4. Number of all voters voting absentee: 2742
5. Number of Rejected Returned, Domestic Absentee Ballots: 7
6. Total number of voters who voted in this election (should equal #3 + #4): 8046

#7 - #9 are for General Elections Only – Otherwise, put NA

7. The combined total number of absentee ballots sent by county to military and overseas voters: 29
8. Total number of ballots in #6 returned by these voters (Include any Federal Write-in Absentee Ballots returned when voter did not return an official county ballot. Please note the number of these write-in ballots (FWABs) separately, as in "120 + 3 FWABs."): 19 + 1 FWAB
9. Total number of ballots in #7 counted: 20

ELECTION BUDGET AND EQUIPMENT

10. BUDGETED cost for this election. Estimate if necessary: \$30,500.00
11. What types of voting systems did the county use in this election? (check each one that applies)
☐ hand-counted paper ballot ☒ direct recording electronic voting unit ☐ optical scan ballot
12. Name of the vendor of each voting system the county used in this election: MICROVOTE

ENCLOSURES (Please attach sheets or printouts with the following information)

13. Describe any malfunction or other problem with your voting system during the election.

(Attach an extra page if necessary):

14. Canvasser sheets (official election results by precinct).

☐ (check box if applicable) County has provided an electronic version of the canvasser sheets to the Election Division.

15. Number of registered voters for each precinct in the county. (ATTACHED)
16. Names and mailing addresses for your county election board members and any board of voter registration officers.
17. Any sheets provided by the Election Division containing requests for additional information (including training and education survey).
18. The total number of provisional ballots cast by voters in the county in this election: 12
19. Total number of provisional ballots not counted by county election board: 10
20. Total number of provisional ballots counted by county election board: 2

INDIANA ELECTION DIVISION
2012 NOV 19 AM 11:25

County <u>Perry</u>	Signature <u>Jean M. Schultze</u>	Title <u>Perry County Clerk</u>
------------------------	--------------------------------------	------------------------------------



**STATEMENT OF THE CIRCUIT COURT CLERK
OF THE VOTES CAST FOR LOCAL OFFICES
AT THE GENERAL ELECTION**

State Form 47924 (R9/8-11)
Indiana Election Commission (IC 3-12-5-1)

(CEB-11)

INSTRUCTIONS: Not later than **NOON, Monday, November 19, 2012**, each circuit court clerk shall prepare this statement and transmit a copy to the Indiana Election Division by the **statewide voter registration system**, hand delivery, or certified mail.

If an office is not on the ballot in the county, write "NA" on the first line under the office title. If sufficient spaces are not provided under a particular office, photocopy the relevant page(s) or attach the information on separate sheets.

USE THE FOLLOWING ABBREVIATIONS: (D) refers to Democratic Party; (L) refers to Libertarian Party; (R) refers to Republican Party. Please print the full name of any other party following the candidate's name. (I) refers to an independent candidate; (W) refers to a write-in candidate.

EXAMPLE: Mary Smith (I) received 1,234 votes. John Doe (W) received 56 votes.

The candidate **declared elected** is marked with an "*".

Certify results for Judges and Prosecuting Attorney on **CEB-13 form**.

INDIANA ELECTION DIVISION
2012 NOV 19 AM 11:25

STATE OF INDIANA

COUNTY OF

PERRY

TO THE INDIANA ELECTION DIVISION:

As required by Indiana Code 3-12-5-1(a) and (b)(3), and as the duly elected and acting circuit court clerk of this county, I certify that at the general election held on November 6, 2012, the county election board of this county canvassed the votes cast in the precincts of this county and determined that the following candidates received the number of votes indicated.

I further certify that the county election board acted under IC 3-12-4-9 to declare candidates to be elected to the indicated offices, and that the names of the elected individuals are accurately set forth for the Governor to commission these officers under IC 4-3-1-5.

CLERK OF THE CIRCUIT COURT

_____ () received _____ votes*.

_____ () received _____ votes.

_____ () received _____ votes.

COUNTY AUDITOR

_____ () received _____ votes*.

_____ () received _____ votes.

_____ () received _____ votes.

COUNTY RECORDER

MARY LEE SMITH (D) received 5,901 votes*.

_____ () received _____ votes.

_____ () received _____ votes.

COUNTY TREASURER

_____ () received _____ votes*.

_____ () received _____ votes.

_____ () received _____ votes.

COUNTY SHERIFF

_____ () received _____ votes*.

_____ () received _____ votes.

_____ () received _____ votes.

COUNTY CORONER

_____ () received _____ votes*.

_____ () received _____ votes.

_____ () received _____ votes.

COUNTY SURVEYOR

ZACH DESPAIN (D) received 3,967 votes*.

DAVID K LYNCH (R) received 3,776 votes.

_____ () received _____ votes.

COUNTY ASSESSOR

_____ () received _____ votes*.
_____ () received _____ votes.
_____ () received _____ votes.

COUNTY COMMISSIONER 1ST DISTRICT

William (Bill) Amos (D) received 4,373 votes*.
Brian Steen (R) received 3,345 votes.
_____ () received _____ votes.

COUNTY COMMISSIONER 3RD DISTRICT

Randy Kieeman (D) received 5,903 votes*.
_____ () received _____ votes.
_____ () received _____ votes.

COUNTY COUNCIL AT-LARGE DISTRICT

Ron Crawford (D) received 4,426 votes*.
Steve Goodson (D) received 4,446 votes.
Diane Goffinet (D) received 4,571 votes.
Rudolph

COUNTY COUNCIL AT-LARGE DISTRICT

Bernie Bower (R) received 3,778 votes*.
Patrick Rich (R) received 3,627 votes.
_____ () received _____ votes.

COUNTY COUNCIL _____ DISTRICT

_____ () received _____ votes*.
_____ () received _____ votes.
_____ () received _____ votes.

COUNTY COUNCIL _____ DISTRICT

_____ () received _____ votes*.
_____ () received _____ votes.
_____ () received _____ votes.

COUNTY COUNCIL _____ DISTRICT

_____ () received _____ votes*.
_____ () received _____ votes.
_____ () received _____ votes.

COUNTY COUNCIL _____ DISTRICT

_____ () received _____ votes*.
_____ () received _____ votes.
_____ () received _____ votes.

COUNTY COUNCIL _____ DISTRICT

_____ () received _____ votes*.
_____ () received _____ votes.
_____ () received _____ votes.

TOWNSHIP ASSESSOR

_____ () received _____ votes*.
_____ () received _____ votes.
_____ () received _____ votes.

TOWNSHIP TRUSTEE

_____ () received _____ votes*.
_____ () received _____ votes.
_____ () received _____ votes.

TOWNSHIP BOARD MEMBER

_____ () received _____ votes*.
_____ () received _____ votes.
_____ () received _____ votes.

TOWNSHIP BOARD MEMBER

_____ () received _____ votes*.
_____ () received _____ votes.
_____ () received _____ votes.

TOWNSHIP BOARD MEMBER

_____ () received _____ votes*.
_____ () received _____ votes.
_____ () received _____ votes.

TOWN COUNCIL, TOWN OF _____

_____ () received _____ votes*.
_____ () received _____ votes.
_____ () received _____ votes.

TOWN COUNCIL, TOWN OF _____

_____ () received _____ votes*.
_____ () received _____ votes.
_____ () received _____ votes.

TOWN COUNCIL, TOWN OF _____

_____ () received _____ votes*.
_____ () received _____ votes.
_____ () received _____ votes.

TOWN JUDGE, TOWN OF _____

_____ () received _____ votes*.
_____ () received _____ votes.
_____ () received _____ votes.

TOWN CLERK-TREASURER, TOWN OF _____

_____ () received _____ votes*.
_____ () received _____ votes.
_____ () received _____ votes.

TOWN COUNCIL, TOWN OF _____

_____ () received _____ votes*.

_____ () received _____ votes.

_____ () received _____ votes.

TOWN COUNCIL, TOWN OF _____

_____ () received _____ votes*.

_____ () received _____ votes.

_____ () received _____ votes.

TOWN COUNCIL, TOWN OF _____

_____ () received _____ votes*.

_____ () received _____ votes.

_____ () received _____ votes.

TOWN JUDGE, TOWN OF _____

_____ () received _____ votes*.

_____ () received _____ votes.

_____ () received _____ votes.

TOWN CLERK-TREASURER, TOWN OF _____

_____ () received _____ votes*.

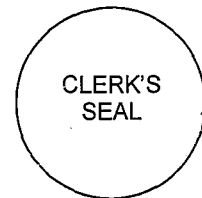
_____ () received _____ votes.

_____ () received _____ votes.

CERTIFIED, THIS THE 16th DAY OF NOVEMBER, 2012:

Jean M Schulthise
SIGNATURE OF CIRCUIT COURT CLERK

JEAN M Schulthise
PRINTED NAME





STATEMENT OF THE CIRCUIT COURT CLERK OF THE VOTES CAST
FOR THE RETENTION OF A JUSTICE OF THE SUPREME COURT OR
A JUDGE OF AN APPELLATE COURT

State Form 47926 (R11/8-11)
Indiana Election Commission (IC 3-12-5-1)

man (CEB-12)

INSTRUCTIONS: Not later than **NOON, Monday, November 19, 2012**, each circuit court clerk shall prepare this statement and transmit a copy to the Indiana Election Division by **the statewide voter registration system**, hand delivery, or certified mail. If a judge listed below was not on the ballot in your county, write "NA."

EXAMPLE: "YES" received 789 votes. "NO" received 123 votes.

STATE OF INDIANA)
COUNTY OF PERRY)

TO THE INDIANA ELECTION DIVISION:

As required by Indiana Code 3-12-5-1(h), and as the duly elected and acting circuit court clerk of this county, I certify that at the general election held on November 6, 2012, the county election board of this county canvassed the votes cast in the precincts of this county and determined that the number of votes cast for or against the ratification of an amendment to the Constitution of the State of Indiana and for or against the retention of the following Justice of the Indiana Supreme Court, Judge of the Indiana Court of Appeals, or Judge of the Indiana Tax Court were as indicated below:

INDIANA ELECTION DIVISION
2012 NOV 19 AM 11:25

JUDICIAL RETENTION PUBLIC QUESTIONS

INDIANA SUPREME COURT

1. Shall Justice STEVEN H. DAVID be retained in office?

"YES" received 3,776 votes.

"NO" received 2,030 votes.

INDIANA SUPREME COURT

2. Shall Justice ROBERT D. RUCKER be retained in office?

"YES" received 3,769 votes.

"NO" received 1,893 votes.

INDIANA COURT OF APPEALS, 1st DISTRICT

3. Shall Judge John G. Baker be retained in office?

"YES" received 3,870 votes.

"NO" received 1,851 votes.

INDIANA COURT OF APPEALS, 5th DISTRICT

4. Shall Judge Nancy H. Vaidik be retained in office?

"YES" received 3,923 votes.

"NO" received 1,811 votes.

INDIANA COURT OF APPEALS, _____ DISTRICT

5. Shall Judge _____ be retained in office?

"YES" received _____ votes.

"NO" received _____ votes.

INDIANA TAX COURT

6. Shall Judge _____ be retained in office?

"YES" received _____ votes.

"NO" received _____ votes.

CERTIFIED, THIS THE 16th DAY OF NOVEMBER, 2012:

Jean M. Schulthise
SIGNATURE OF CIRCUIT COURT CLERK

JEAN M. SCHULTHISE
PRINTED NAME





STATEMENT OF THE CIRCUIT COURT CLERK
OF THE VOTES CAST FOR FEDERAL, STATE, LEGISLATIVE,
AND JUDICIAL OFFICES, AND FOR PROSECUTING ATTORNEY
AT THE GENERAL ELECTION

MBL (CEB-13)

State Form 47925 (R7/8-11)
Indiana Election Commission (IC 3-12-5-6; 3-12-5-7)

INSTRUCTIONS: Not later than **NOON, Monday, November 19, 2012**, each circuit court clerk shall prepare this statement and transmit a copy to the Indiana Election Division by **the statewide voter registration system**, hand delivery, or certified mail. If an office is not on the ballot in the county, write "NA" on the first line under the office title. If sufficient spaces are not provided under a particular office, photocopy the relevant page(s) or attach the information on separate sheets. **The votes cast for candidates for governor and lieutenant governor are certified on the CEB-10 form.**

USE THE FOLLOWING ABBREVIATIONS: (D) refers to Democratic Party; (G) refers to Green Party; (L) refers to Libertarian Party; (R) refers to Republican Party. Please print the full name of any other party following the candidate's name. (I) refers to an independent candidate; (W) refers to a write-in candidate.

EXAMPLE: Mary Smith (I) received 1,234 votes. John Doe (W) received 56 votes.

STATE OF INDIANA

COUNTY OF PERRY

TO THE INDIANA ELECTION DIVISION:

As required by Indiana Code 3-12-5-6, and as the duly elected and acting circuit court clerk of this county, I certify that at the general election held on November 6, 2012, the county election board of this county canvassed the votes cast in the precincts of this county and determined that the following candidates received the number of votes indicated.

UNITED STATES SENATOR

JOE DONNELLY (D) received 4,722 votes.

ANDREW "ANDY" HORNING (L) received 342 votes.

RICHARD E. MOURDOCK (R) received 2,660 votes.

_____ () received _____ votes.

ATTORNEY GENERAL

KAY FLEMING (D) received 4,114 votes.

_____ (L) received _____ votes.

GREG ZOELLER (R) received 3,374 votes.

_____ () received _____ votes.

INDIANA ELECTION DIVISION
2012 NOV 19 11:25

SUPERINTENDENT OF PUBLIC INSTRUCTION

Glenda Ritz (D) received 4,589 votes.
____ (L) received _____ votes.
Greg Zoeller (R) received 2,975 votes.
____ () received _____ votes.

UNITED STATES REPRESENTATIVE, 8th DISTRICT

Dave Crooks (D) received 4,284 votes.
Bart Gadau (L) received 241 votes.
Larry D. Bucshon (R) received 3,149 votes.
____ () received _____ votes.

UNITED STATES REPRESENTATIVE, _____ DISTRICT

____ (D) received _____ votes.
____ (L) received _____ votes.
____ (R) received _____ votes.
____ () received _____ votes.

UNITED STATES REPRESENTATIVE, _____ DISTRICT

____ (D) received _____ votes.
____ (L) received _____ votes.
____ (R) received _____ votes.
____ () received _____ votes.

STATE SENATOR, _____ DISTRICT

_____ (D) received _____ votes.

_____ (L) received _____ votes.

_____ (R) received _____ votes.

_____ () received _____ votes.

STATE SENATOR, _____ DISTRICT

_____ (D) received _____ votes.

_____ (L) received _____ votes.

_____ (R) received _____ votes.

_____ () received _____ votes.

STATE SENATOR, _____ DISTRICT

_____ (D) received _____ votes.

_____ (L) received _____ votes.

_____ (R) received _____ votes.

_____ () received _____ votes.

STATE SENATOR, _____ DISTRICT

_____ (D) received _____ votes.

_____ (L) received _____ votes.

_____ (R) received _____ votes.

_____ () received _____ votes.

STATE SENATOR, _____ DISTRICT

_____ (D) received _____ votes.
_____ (L) received _____ votes.
_____ (R) received _____ votes.
_____ () received _____ votes.

STATE SENATOR, _____ DISTRICT

_____ (D) received _____ votes.
_____ (L) received _____ votes.
_____ (R) received _____ votes.
_____ () received _____ votes.

STATE SENATOR, _____ DISTRICT

_____ (D) received _____ votes.
_____ (L) received _____ votes.
_____ (R) received _____ votes.
_____ () received _____ votes.

STATE SENATOR, _____ DISTRICT

_____ (D) received _____ votes.
_____ (L) received _____ votes.
_____ (R) received _____ votes.
_____ () received _____ votes.

STATE REPRESENTATIVE, 74th DISTRICT

MICHAEL (MIKE) SCHRIEFER (D) received 3,697 votes.

_____ (L) received _____ votes.

LLOYD ARNOLD (R) received 4,113 votes.

_____ () received _____ votes.

STATE REPRESENTATIVE, _____ DISTRICT

_____ (D) received _____ votes.

_____ (L) received _____ votes.

_____ (R) received _____ votes.

_____ () received _____ votes.

STATE REPRESENTATIVE, _____ DISTRICT

_____ (D) received _____ votes.

_____ (L) received _____ votes.

_____ (R) received _____ votes.

_____ () received _____ votes.

STATE REPRESENTATIVE, _____ DISTRICT

_____ (D) received _____ votes.

_____ (L) received _____ votes.

_____ (R) received _____ votes.

_____ () received _____ votes.

STATE REPRESENTATIVE, _____ DISTRICT

_____ (D) received _____ votes.

_____ (L) received _____ votes.

_____ (R) received _____ votes.

_____ () received _____ votes.

STATE REPRESENTATIVE, _____ DISTRICT

_____ (D) received _____ votes.

_____ (L) received _____ votes.

_____ (R) received _____ votes.

_____ () received _____ votes.

STATE REPRESENTATIVE, _____ DISTRICT

_____ (D) received _____ votes.

_____ (L) received _____ votes.

_____ (R) received _____ votes.

_____ () received _____ votes.

STATE REPRESENTATIVE, _____ DISTRICT

_____ (D) received _____ votes.

_____ (L) received _____ votes.

_____ (R) received _____ votes.

_____ () received _____ votes.

JUDGE, SUPERIOR COURT # _____

_____ (D) received _____ votes.

_____ (L) received _____ votes.

_____ (R) received _____ votes.

_____ () received _____ votes.

JUDGE, SUPERIOR COURT # _____

_____ (D) received _____ votes.

_____ (L) received _____ votes.

_____ (R) received _____ votes.

_____ () received _____ votes.

JUDGE, SUPERIOR COURT # _____

_____ (D) received _____ votes.

_____ (L) received _____ votes.

_____ (R) received _____ votes.

_____ () received _____ votes.

JUDGE, SUPERIOR COURT # _____

_____ (D) received _____ votes.

_____ (L) received _____ votes.

_____ (R) received _____ votes.

_____ () received _____ votes.

JUDGE OF THE CIRCUIT COURT 70th DIVISION

Lucy Goffinet (D) received 6,053 votes.
____ (L) received _____ votes.
____ (R) received _____ votes.
____ () received _____ votes.

JUDGE OF THE CIRCUIT COURT _____ DIVISION

____ (D) received _____ votes.
____ (L) received _____ votes.
____ (R) received _____ votes.
____ () received _____ votes.

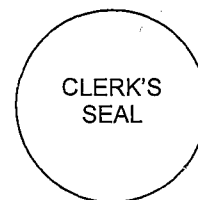
JUDGE OF _____ COURT _____ DIVISION

____ (D) received _____ votes.
____ (L) received _____ votes.
____ (R) received _____ votes.
____ () received _____ votes.

CERTIFIED, THIS THE 16th DAY OF NOVEMBER, 2012:

Jean M Schulthise
SIGNATURE OF CIRCUIT COURT CLERK

JEAN M Schulthise
PRINTED NAME





**STATEMENT OF VOTES CAST FOR
SCHOOL BOARD OFFICES AND ON LOCAL PUBLIC QUESTIONS**

State Form 48644 (R7/8-11)

Indiana Election Commission (IC 3-8-4-5, 3-8-7-5, 3-10-1-33, 3-12-4-9, 3-12-5-1)

(CEB-25)

INDIANA ELECTION DIVISION
2012 NOV 19 AM 11:26

INSTRUCTIONS: Not later than **NOON, Monday, May 21, 2012, after the primary election OR NOON, Monday, November 19, 2012 after the general election**, each circuit court clerk shall prepare this statement and transmit a copy to the Indiana Election Division by **the statewide voter registration system**, by hand delivery or certified mail.

STATE OF INDIANA

COUNTY OF PERRY

TO THE INDIANA ELECTION DIVISION:

SCHOOL BOARD OFFICES ELECTED AT THE GENERAL ELECTION

As required by Indiana Code 3-12-4-9 and 3-12-5-1(b)(3), I certify that the county election board of this county declared that the following candidates were elected as school board members at the school board election held at the same time as the general election held on November 6, 2012.

I have attached a document, labeled as "ATTACHMENT C" concerning candidates, which sets forth the following:

- (1) The name of each candidate elected as a school board member.
- (2) The mailing address of the candidate.
- (3) The school corporation that the candidate was elected to serve.
- (4) The name or number (if any), of the election district within the school corporation that the candidate was elected to represent.

LOCAL PUBLIC QUESTIONS

As required by Indiana Code 3-12-4-9 and 3-12-5-1(b)(3), I certify that:

- (1) the following local public questions were submitted to the voters of the indicated precincts at the same time as the primary or general election was conducted on (check one box) ☐ May 8, 2012 ☐ November 6, 2012; and
- (2) the county election board declared that the public questions were approved or defeated, as indicated below.

TEXT OF PUBLIC QUESTION:

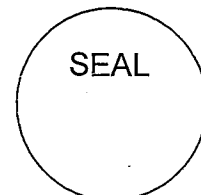
Votes cast _____ YES _____ NO

The public question was (check one box) ☐ Approved OR ☐ Defeated.

CERTIFIED, THIS THE 16th DAY OF NOVEMBER, 2012:

Jean M. Schulthise
SIGNATURE OF CIRCUIT COURT CLERK

JEAN M. SCHULTHISE
PRINTED NAME



ATTACHMENT C

TELL CITY SCHOOL BOARD

RANDY COLE

8765 STATE ROAD 37

TELL CITY, IN 47586

LARRY K. KLEEMAN

137 PERRY PARKWAY

TELL CITY, IN 47586

PERRY CENTRAL SCHOOL BOARD DISTRICT 2

TIMOTHY R. EDWARDS

18752 LEOPOLD-ORIOLE ROAD

LEOPOLD, IN 47551

PERRY CENTRAL SCHOOL BOARD DISTRICT 3

KEVIN W. ETIENNE

14760 ORIOLE ROAD

LEOPOLD, IN 47551

CANNELTON SCHOOL BOARD

CORY FAULKENBERG

4254 E. STATE ROAD 66

CANNELTON, IN 47520

WILLIAM GARRETT

4 PLEASANT VALLEY DRIVE

CANNELTON, IN 47520

11/16/201

10:21:25

Election Summary Report

EMS

Perry County, IN
2012 General Election
Election Date: 11/6/2012

M- # OF Machine Ballots	5304	NUMBER OF PRECINCTS:	21
A- # OF Absentee Ballots	2742	# OF PRECINCTS REPORTED:	21
P- # OF Provisional Ballots	0 2	# OF PRECINCTS NOT REPORTED:	0
PUBLIC COUNT:	8046 8048	# OF PRECINCTS INCOMPLETE:	0
REGISTERED VOTERS:	12949 62.14%		

VOTES

M	A	P	TOTAL	%	
VOTES= 7,879					President And Vice President
VOTE FOR 1					
2736	1578	0	4314 4316	54.75%	BARACK OBAMA (D)
2329	1074	0	3403	43.19%	MITT ROMNEY (R)
122	27	0	149	1.89%	GARY JOHNSON (L)
9	4	0	13	0.16%	WRITE-IN
VOTES= 7,723					United States Senator
VOTE FOR 1					
3057	1663	0	4720 4722	61.12%	JOE DONNELLY (D)
1762	898	0	2660	34.44%	RICHARD E. MOURDOCK (R)
273	69	0	342	4.43%	ANDREW "ANDY" HORNING (L)
1	0	0	1	0.01%	WRITE-IN
VOTES= 7,823					Governor And Lieutenant Gov
VOTE FOR 1					
2919	1604	0	4523 4524	57.82%	JOHN R. GREGG (D)
2097	1035	0	3132	40.04%	MIKE PENCE (R)
133	35	0	168	2.15%	RUPERT BONEHAM (L)
0	0	0	0	0.00%	WRITE-IN
VOTES= 7,487					Attorney General
VOTE FOR 1					
2596	1517	0	4113 4114	54.94%	KAY FLEMING (D)
2308	1066	0	3374	45.06%	GREG ZOELLER (R)
VOTES= 7,563					Superintendent of Public Instr
VOTE FOR 1					
2958	1630	0	4588 4589	60.66%	GLENDIA RITZ (D)
2017	958	0	2975	39.34%	TONY BENNETT (R)
VOTES= 7,673					United States Rep District 8
VOTE FOR 1					
2722	1560	0	4282 4284	55.81%	DAVE CROOKS (D)
2135	1014	0	3149	41.04%	LARRY D. BUCSHON (R)
195	46	0	241	3.14%	BART GADAU (L)
0	1	0	1	0.01%	WRITE-IN
VOTES= 7,808					State Representative District 74
VOTE FOR 1					
2244	1452	0	3696 3697	47.34%	MICHAEL (MIKE) SCHRIEFER (D)
2915	1197	0	4112 4113	52.66%	LLOYD ARNOLD (R)
VOTES= 6,051					Judge of 70th Circuit Court
VOTE FOR 1					
4017	2034	0	6051 6053	100.00%	LUCY GOFFINET (D)
0	0	0	0	0.00%	NO CANDIDATE FILED (R)
VOTES= 5,899					County Recorder
VOTE FOR 1					
3913	1986	0	5899 5901	100.00%	MARY LEE SMITH (D)
0	0	0	0	0.00%	NO CANDIDATE FILED (R)

INDIANA ELECTION DIVISION
2012 NOV 19 AM 11:26

Election Summary Report

Perry County, IN
2012 General Election
Election Date: 11/6/2012

M- # OF Machine Ballots	5304	NUMBER OF PRECINCTS:	21
A- # OF Absentee Ballots	2742	# OF PRECINCTS REPORTED:	21
P- # OF Provisional Ballots	0 2	# OF PRECINCTS NOT REPORTED:	0
PUBLIC COUNT:	8046 8048	# OF PRECINCTS INCOMPLETE:	0
REGISTERED VOTERS:	12949	62.14%	

----- VOTES -----

M	A	P	TOTAL	%	
VOTES= 7,741					County Surveyor
VOTE FOR 1					
2551	1415	0	3966 3967	51.23%	ZACH DESPAIN (D)
2545	1230	0	3775 3776	48.77%	DAVID K. LYNCH (R)
VOTES= 7,716					County Commissioner District 1
VOTE FOR 1					
2793	1578	0	4671 4673	56.65%	WILLIAM (BILL) AMOS (D)
2289	1056	0	3345	43.35%	BRIAN STEEN (R)
VOTES= 5,901					County Commissioner District 3
VOTE FOR 1					
3936	1965	0	5901 5903	100.00%	RANDY KLEAVING (D)
0	0	0	0	0.00%	NO CANDIDATE FILED (R)
VOTES= 20,844					County Council At-Large
VOTE FOR 3					
2899	1526	0	4425 4426	21.23%	RON CRAWFORD, SR. (D)
2920	1525	0	4445 4446	21.33%	STEVE GOODSON (D)
2905	1664	0	4571 4569	21.92%	DIANE GOFFINET RUDOLPH (D)
2534	1244	0	3778	18.13%	BERNIE BOWER (R)
2471	1156	0	3627	17.40%	PATRICK RICH (R)
VOTES= 7,168					Tell City School Board
VOTE FOR 2					
1571	794	0	2365	32.99%	RANDY COLE
1765	976	0	2741	38.24%	LARRY K. KLEEMAN
1269	793	0	2062	28.77%	RICK (COCKY) MAY
VOTES= 1,766					Perry Central Sch Board Dist 2
VOTE FOR 1					
1270	496	0	1766 1768	100.00%	TIMOTHY R. EDWARDS
VOTES= 1,817					Perry Central Sch Board Dist 3
VOTE FOR 1					
1316	501	0	1817	100.00%	KEVIN W. ETIENNE
VOTES= 682					Cannelton School Board
VOTE FOR 2					
168	96	0	264	38.71%	CORY FAULKENBERG
142	82	0	224	32.84%	WILLIAM GARRETT
123	71	0	194	28.45%	KENT E. LITTLE
VOTES= 5,805					Justice IN Supreme Court David
VOTE FOR 1					
2658	1117	0	3775 3776	65.03%	YES
1360	670	0	2030	34.97%	NO
VOTES= 5,661					Justice IN Supreme Court Rucker
VOTE FOR 1					
2641	1128	0	3769	66.58%	YES
1294	598	0	4892 1893	33.42%	NO

11/16/201 10:21:26

Election Summary Report

EMS

Perry County, IN
2012 General Election
Election Date: 11/6/2012

M- # OF Machine Ballots	5304	NUMBER OF PRECINCTS:	21
A- # OF Absentee Ballots	2742	# OF PRECINCTS REPORTED:	21
P- # OF Provisional Ballots	0	# OF PRECINCTS NOT REPORTED:	0
PUBLIC COUNT:	8046	# OF PRECINCTS INCOMPLETE:	0
REGISTERED VOTERS:	12949	62.14%	+ 2 PROVISIONAL

VOTES

M	A	P	TOTAL	%
VOTES= 5,720				
Judge IN Ct Appeals D1 Baker				
VOTE FOR 1				
2722	1147	0	3869 3870	67.64%
1256	595	0	1851	32.36%
VOTES= 5,733				
Judge IN Ct Appeals D5 Vaidik				
VOTE FOR 1				
2746	1176	0	3922 3923	68.41%
1234	577	0	1811	31.59%

Straight Party Summary Information

Democratic Party	1722
Libertarian Party	3
Republican Party	874

Jean M Schutthuse, Clerk
Mary Kay Elder Democrat
[Signature] REPUBLICAN

Precinct Summary Report

Perry County, IN
 2012 General Election
 Election Date: 11/6/2012
 18-OIL

M- # OF Machine Ballots 397
 A- # OF Absentee Ballots 144
 P- # OF Provisional Ballots 0
 PUBLIC COUNT: 541
 REGISTERED VOTERS: 809 66.87%

PRECINCT STATUS: REPORTED

----- VOTES -----

M	A	P	TOTAL	%
VOTES= 528				
159	47	0	206	39.02%
216	87	0	303	57.39%
14	4	0	18	3.41%
0	1	0	1	0.19%

President And Vice President

VOTE FOR 1

BARACK OBAMA (D)
 MITT ROMNEY (R)
 GARY JOHNSON (L)
 WRITE-IN

VOTES= 518				
177	62	0	239	46.14%
172	76	0	248	47.88%
28	3	0	31	5.98%
0	0	0	0	0.00%

United States Senator

VOTE FOR 1

JOE DONNELLY (D)
 RICHARD E. MOURDOCK (R)
 ANDREW "ANDY" HORNING (L)
 WRITE-IN

VOTES= 527				
179	60	0	239	45.35%
197	79	0	276	52.37%
11	1	0	12	2.28%
0	0	0	0	0.00%

Governor And Lieutenant Gov

VOTE FOR 1

JOHN R. GREGG (D)
 MIKE PENCE (R)
 RUPERT BONEHAM (L)
 WRITE-IN

VOTES= 505				
155	57	0	212	41.98%
215	78	0	293	58.02%

Attorney General

VOTE FOR 1

KAY FLEMING (D)
 GREG ZOELLER (R)

VOTES= 508				
193	60	0	253	49.80%
183	72	0	255	50.20%

Superintendent of Public Instr

VOTE FOR 1

GLENDIA RITZ (D)
 TONY BENNETT (R)

VOTES= 509				
161	55	0	216	42.44%
197	77	0	274	53.83%
17	2	0	19	3.73%
0	0	0	0	0.00%

United States Rep District 8

VOTE FOR 1

DAVE CROOKS (D)
 LARRY D. BUCSHON (R)
 BART GADAU (L)
 WRITE-IN

VOTES= 530				
144	44	0	188	35.47%
243	99	0	342	64.53%

State Representative District 74

VOTE FOR 1

MICHAEL (MIKE) SCHRIEFER (D)
 LLOYD ARNOLD (R)

VOTES= 359				
269	90	0	359	100.00%
0	0	0	0	0.00%

Judge of 70th Circuit Court

VOTE FOR 1

LUCY GOFFINET (D)
 NO CANDIDATE FILED (R)

Precinct Summary Report

Perry County, IN
2012 General Election
Election Date: 11/6/2012
18-OIL

M- # OF Machine Ballots 397
A- # OF Absentee Ballots 144
P- # OF Provisional Ballots 0
PUBLIC COUNT: 541
REGISTERED VOTERS: 809 66.87%

PRECINCT STATUS: REPORTED

----- VOTES -----

M	A	P	TOTAL	%	
VOTES= 351					County Recorder
VOTE FOR 1					
262	89	0	351	100.00%	MARY LEE SMITH (D)
0	0	0	0	0.00%	NO CANDIDATE FILED (R)
VOTES= 525					County Surveyor
VOTE FOR 1					
122	40	0	162	30.86%	ZACH DESPAIN (D)
263	100	0	363	69.14%	DAVID K. LYNCH (R)
VOTES= 510					County Commissioner District 1
VOTE FOR 1					
162	54	0	216	42.35%	WILLIAM (BILL) AMOS (D)
214	80	0	294	57.65%	BRIAN STEEN (R)
VOTES= 349					County Commissioner District 3
VOTE FOR 1					
264	85	0	349	100.00%	RANDY KLEAVING (D)
0	0	0	0	0.00%	NO CANDIDATE FILED (R)
VOTES= 1,290					County Council At-Large
VOTE FOR 3					
165	60	0	225	17.44%	RON CRAWFORD, SR. (D)
171	56	0	227	17.60%	STEVE GOODSON (D)
182	63	0	245	18.99%	DIANE GOFFINET RUDOLPH (D)
231	86	0	317	24.57%	BERNIE BOWER (R)
193	83	0	276	21.40%	PATRICK RICH (R)
VOTES= 357					Perry Central Sch Board Dist 2
VOTE FOR 1					
267	90	0	357	100.00%	TIMOTHY R. EDWARDS
VOTES= 363					Perry Central Sch Board Dist 3
VOTE FOR 1					
273	90	0	363	100.00%	KEVIN W. ETIENNE
VOTES= 401					Justice IN Supreme Court David
VOTE FOR 1					
175	54	0	229	57.11%	YES
129	43	0	172	42.89%	NO
VOTES= 394					Justice IN Supreme Court Rucker
VOTE FOR 1					
178	55	0	233	59.14%	YES
123	38	0	161	40.86%	NO

11/6/2012

08:21:06

Precinct Summary Report

EMS

Perry County, IN
2012 General Election
Election Date: 11/6/2012
18-OIL

M- # OF Machine Ballots 397
A- # OF Absentee Ballots 144
P- # OF Provisional Ballots 0
PUBLIC COUNT: 541
REGISTERED VOTERS: 809 66.87%

PRECINCT STATUS: REPORTED

VOTES

M	A	P	TOTAL	%	
VOTES= 391					Judge IN Ct Appeals D1 Baker
					VOTE FOR 1
177	58	0	235	60.10%	YES
120	36	0	156	39.90%	NO
VOTES= 395					Judge IN Ct Appeals D5 Vaidik
					VOTE FOR 1
175	55	0	230	58.23%	YES
125	40	0	165	41.77%	NO

Straight Party Summary Information

Democratic Party	71
Libertarian Party	0
Republican Party	93

Jean M Schultze, Clerk
Mary Kay Elder Democrat
OLH O Republican

11/6/2012

08:21:12

Precinct Summary Report

EMS

Perry County, IN
2012 General Election
Election Date: 11/6/2012
21-RONO

M- # OF Machine Ballots 83
A- # OF Absentee Ballots 49
P- # OF Provisional Ballots 0
PUBLIC COUNT: 132
REGISTERED VOTERS: 192 68.75%

PRECINCT STATUS: REPORTED

INDIANA ELECTION DIVISION
2012 NOV 19 AM 11:26

----- VOTES -----					
M	A	P	TOTAL	%	
VOTES= 128					
President And Vice President					
VOTE FOR 1					
35	32	0	67	52.34%	BARACK OBAMA (D)
43	16	0	59	46.09%	MITT ROMNEY (R)
2	0	0	2	1.56%	GARY JOHNSON (L)
0	0	0	0	0.00%	WRITE-IN
VOTES= 129					
United States Senator					
VOTE FOR 1					
45	37	0	82	63.57%	JOE DONNELLY (D)
31	9	0	40	31.01%	RICHARD E. MOURDOCK (R)
6	1	0	7	5.43%	ANDREW "ANDY" HORNING (L)
0	0	0	0	0.00%	WRITE-IN
VOTES= 129					
Governor And Lieutenant Gov					
VOTE FOR 1					
37	34	0	71	55.04%	JOHN R. GREGG (D)
41	15	0	56	43.41%	MIKE PENCE (R)
2	0	0	2	1.55%	RUPERT BONEHAM (L)
0	0	0	0	0.00%	WRITE-IN
VOTES= 125					
Attorney General					
VOTE FOR 1					
39	33	0	72	57.60%	KAY FLEMING (D)
39	14	0	53	42.40%	GREG ZOELLER (R)
VOTES= 126					
Superintendent of Public Instr					
VOTE FOR 1					
48	32	0	80	63.49%	GLENDA RITZ (D)
30	16	0	46	36.51%	TONY BENNETT (R)
VOTES= 124					
United States Rep District 8					
VOTE FOR 1					
41	30	0	71	57.26%	DAVE CROOKS (D)
35	16	0	51	41.13%	LARRY D. BUCSHON (R)
2	0	0	2	1.61%	BART GADAU (L)
0	0	0	0	0.00%	WRITE-IN
VOTES= 131					
State Representative District 74					
VOTE FOR 1					
23	27	0	50	38.17%	MICHAEL (MIKE) SCHRIEFER (D)
60	21	0	81	61.83%	LLOYD ARNOLD (R)
VOTES= 91					
Judge of 70th Circuit Court					
VOTE FOR 1					
54	37	0	91	100.00%	LUCY GOFFINET (D)
0	0	0	0	0.00%	NO CANDIDATE FILED (R)

11/6/2012

08:21:12

Precinct Summary Report

EMS

Perry County, IN
2012 General Election
Election Date: 11/6/2012
21-RONO

M- # OF Machine Ballots 83

A- # OF Absentee Ballots 49

PRECINCT STATUS: REPORTED

P- # OF Provisional Ballots 0

PUBLIC COUNT: 132

REGISTERED VOTERS: 192 68.75%

VOTES

M	A	P	TOTAL	%
---	---	---	-------	---

VOTES= 96

County Recorder

VOTE FOR 1

59	37	0	96	100.00%
0	0	0	0	0.00%

MARY LEE SMITH (D)
NO CANDIDATE FILED (R)

VOTES= 129

County Surveyor

VOTE FOR 1

39	31	0	70	54.26%
43	16	0	59	45.74%

ZACH DESPAIN (D)
DAVID K. LYNCH (R)

VOTES= 130

County Commissioner District 1

VOTE FOR 1

40	34	0	74	56.92%
43	13	0	56	43.08%

WILLIAM (BILL) AMOS (D)
BRIAN STEEN (R)

VOTES= 99

County Commissioner District 3

VOTE FOR 1

61	38	0	99	100.00%
0	0	0	0	0.00%

RANDY KLEAVING (D)
NO CANDIDATE FILED (R)

VOTES= 353

County Council At-Large

VOTE FOR 3

43	33	0	76	21.53%
54	32	0	86	24.36%
42	34	0	76	21.53%
47	18	0	65	18.41%
35	15	0	50	14.16%

RON CRAWFORD, SR. (D)
STEVE GOODSON (D)
DIANE GOFFINET RUDOLPH (D)
BERNIE BOWER (R)
PATRICK RICH (R)

VOTES= 85

Perry Central Sch Board Dist 2

VOTE FOR 1

56	29	0	85	100.00%
----	----	---	----	---------

TIMOTHY R. EDWARDS

VOTES= 81

Perry Central Sch Board Dist 3

VOTE FOR 1

59	22	0	81	100.00%
----	----	---	----	---------

KEVIN W. ETIENNE

VOTES= 90

Justice IN Supreme Court David

VOTE FOR 1

38	19	0	57	63.33%
22	11	0	33	36.67%

YES
NO

VOTES= 85

Justice IN Supreme Court Rucker

VOTE FOR 1

38	17	0	55	64.71%
19	11	0	30	35.29%

YES
NO

11/6/2012

08:21:12

Precinct Summary Report

EMS

Perry County, IN
2012 General Election
Election Date: 11/6/2012
21-RONO

M- # OF Machine Ballots 83
A- # OF Absentee Ballots 49
P- # OF Provisional Ballots 0
PUBLIC COUNT: 132
REGISTERED VOTERS: 192

68.75%

PRECINCT STATUS: REPORTED

VOTES

M	A	P	TOTAL	%
---	---	---	-------	---

VOTES= 84

Judge IN Ct Appeals D1 Baker
VOTE FOR 1

37	17	0	54	64.29%
19	11	0	30	35.71%

YES
NO

VOTES= 91

Judge IN Ct Appeals D5 Vaidik
VOTE FOR 1

43	19	0	62	68.13%
19	10	0	29	31.87%

YES
NO

Straight Party Summary Information

Democratic Party	21
Libertarian Party	0
Republican Party	11

Jan M. Schultze, Clerk
Mary Kay Elder Democrat
OK [Signature] REPUBLICAN

11/6/2012

08:20:43

Precinct Summary Report

EMS

Perry County, IN

2012 General Election

Election Date: 11/6/2012

20-DERBY

M- # OF Machine Ballots 83

A- # OF Absentee Ballots 46

P- # OF Provisional Ballots 0

PUBLIC COUNT: 129

REGISTERED VOTERS: 174 74.14%

PRECINCT STATUS: REPORTED

INDIANA ELECTION DIVISION

2012 NOV 19 AM 11:26

----- VOTES -----

M	A	P	TOTAL	%
---	---	---	-------	---

VOTES= 126

President And Vice President

VOTE FOR 1

38	37	0	75	59.52%
41	8	0	49	38.89%
2	0	0	2	1.59%
0	0	0	0	0.00%

BARACK OBAMA (D)
 MITT ROMNEY (R)
 GARY JOHNSON (L)
 WRITE-IN

VOTES= 126

United States Senator

VOTE FOR 1

44	37	0	81	64.29%
32	9	0	41	32.54%
4	0	0	4	3.17%
0	0	0	0	0.00%

JOE DONNELLY (D)
 RICHARD E. MOURDOCK (R)
 ANDREW "ANDY" HORNING (L)
 WRITE-IN

VOTES= 125

Governor And Lieutenant Gov

VOTE FOR 1

39	36	0	75	60.00%
37	10	0	47	37.60%
3	0	0	3	2.40%
0	0	0	0	0.00%

JOHN R. GREGG (D)
 MIKE PENCE (R)
 RUPERT BONEHAM (L)
 WRITE-IN

VOTES= 121

Attorney General

VOTE FOR 1

43	31	0	74	61.16%
33	14	0	47	38.84%

KAY FLEMING (D)
 GREG ZOELLER (R)

VOTES= 120

Superintendent of Public Instr

VOTE FOR 1

43	35	0	78	65.00%
32	10	0	42	35.00%

GLENDIA RITZ (D)
 TONY BENNETT (R)

VOTES= 123

United States Rep District 8

VOTE FOR 1

35	34	0	69	56.10%
38	11	0	49	39.84%
5	0	0	5	4.07%
0	0	0	0	0.00%

DAVE CROOKS (D)
 LARRY D. BUCSHON (R)
 BART GADAU (L)
 WRITE-IN

VOTES= 126

State Representative District 74

VOTE FOR 1

31	31	0	62	49.21%
49	15	0	64	50.79%

MICHAEL (MIKE) SCHRIEFER (D)
 LLOYD ARNOLD (R)

VOTES= 104

Judge of 70th Circuit Court

VOTE FOR 1

64	40	0	104	100.00%
0	0	0	0	0.00%

LUCY GOFFINET (D)
 NO CANDIDATE FILED (R)

Precinct Summary Report

Perry County, IN
2012 General Election
Election Date: 11/6/2012
20-DERBY

M- # OF Machine Ballots 83
A- # OF Absentee Ballots 46
P- # OF Provisional Ballots 0
PUBLIC COUNT: 129
REGISTERED VOTERS: 174 74.14%

PRECINCT STATUS: REPORTED

----- VOTES -----

M	A	P	TOTAL	%
---	---	---	-------	---

VOTES= 105

County Recorder

VOTE FOR 1

65	40	0	105	100.00%
0	0	0	0	0.00%

MARY LEE SMITH (D)
NO CANDIDATE FILED (R)

VOTES= 124

County Surveyor

VOTE FOR 1

35	31	0	66	53.23%
43	15	0	58	46.77%

ZACH DESPAIN (D)
DAVID K. LYNCH (R)

VOTES= 125

County Commissioner District 1

VOTE FOR 1

45	37	0	82	65.60%
35	8	0	43	34.40%

WILLIAM (BILL) AMOS (D)
BRIAN STEEN (R)

VOTES= 103

County Commissioner District 3

VOTE FOR 1

63	40	0	103	100.00%
0	0	0	0	0.00%

RANDY KLEAVING (D)
NO CANDIDATE FILED (R)

VOTES= 350

County Council At-Large

VOTE FOR 3

44	37	0	81	23.14%
47	35	0	82	23.43%
42	36	0	78	22.29%
45	12	0	57	16.29%
41	11	0	52	14.86%

RON CRAWFORD, SR. (D)
STEVE GOODSON (D)
DIANE GOFFINET RUDOLPH (D)
BERNIE BOWER (R)
PATRICK RICH (R)

VOTES= 83

Perry Central Sch Board Dist 2

VOTE FOR 1

60	23	0	83	100.00%
----	----	---	----	---------

TIMOTHY R. EDWARDS

VOTES= 90

Perry Central Sch Board Dist 3

VOTE FOR 1

65	25	0	90	100.00%
----	----	---	----	---------

KEVIN W. ETIENNE

VOTES= 90

Justice IN Supreme Court David

VOTE FOR 1

40	18	0	58	64.44%
24	8	0	32	35.56%

YES
NO

VOTES= 85

Justice IN Supreme Court Rucker

VOTE FOR 1

41	19	0	60	70.59%
22	3	0	25	29.41%

YES
NO

Precinct Summary Report

Perry County, IN
 2012 General Election
 Election Date: 11/6/2012
 20-DERBY

M- # OF Machine Ballots 83
 A- # OF Absentee Ballots 46
 P- # OF Provisional Ballots 0
 PUBLIC COUNT: 129
 REGISTERED VOTERS: 174 74.14%

PRECINCT STATUS: REPORTED

-----VOTES-----

M	A	P	TOTAL	%
---	---	---	-------	---

VOTES= 88

Judge IN Ct Appeals D1 Baker

VOTE FOR 1

39	22	0	61	69.32%
24	3	0	27	30.68%

YES

NO

VOTES= 85

Judge IN Ct Appeals D5 Vaidik

VOTE FOR 1

37	20	0	57	67.06%
24	4	0	28	32.94%

YES

NO

Straight Party Summary Information

Democratic Party	40
Libertarian Party	0
Republican Party	10

Jean M Schulthess, Clerk
Mary Kay Elder Democrat
John D. R. F. ...

Precinct Summary Report

Perry County, IN
2012 General Election
Election Date: 11/6/2012
17-LEOPOLD

M- # OF Machine Ballots 240
A- # OF Absentee Ballots 120
P- # OF Provisional Ballots 0
PUBLIC COUNT: 360
REGISTERED VOTERS: 490 73.47%

PRECINCT STATUS: REPORTED

2012 NOV 19 AM 11:26
INDIANA ELECTION DIVISION

----- VOTES -----

M	A	P	TOTAL	%
---	---	---	-------	---

VOTES= 350

President And Vice President

VOTE FOR 1

122	76	0	198	56.57%
105	36	0	141	40.29%
8	3	0	11	3.14%
0	0	0	0	0.00%

BARACK OBAMA (D)
MITT ROMNEY (R)
GARY JOHNSON (L)
WRITE-IN

VOTES= 345

United States Senator

VOTE FOR 1

134	77	0	211	61.16%
84	32	0	116	33.62%
15	3	0	18	5.22%
0	0	0	0	0.00%

JOE DONNELLY (D)
RICHARD E. MOURDOCK (R)
ANDREW "ANDY" HORNING (L)
WRITE-IN

VOTES= 352

Governor And Lieutenant Gov

VOTE FOR 1

144	75	0	219	62.22%
84	39	0	123	34.94%
8	2	0	10	2.84%
0	0	0	0	0.00%

JOHN R. GREGG (D)
MIKE PENCE (R)
RUPERT BONEHAM (L)
WRITE-IN

VOTES= 337

Attorney General

VOTE FOR 1

134	72	0	206	61.13%
93	38	0	131	38.87%

KAY FLEMING (D)
GREG ZOELLER (R)

VOTES= 342

Superintendent of Public Instr

VOTE FOR 1

148	75	0	223	65.20%
83	36	0	119	34.80%

GLENDIA RITZ (D)
TONY BENNETT (R)

VOTES= 344

United States Rep District 8

VOTE FOR 1

129	72	0	201	58.43%
89	37	0	126	36.63%
14	3	0	17	4.94%
0	0	0	0	0.00%

DAVE CROOKS (D)
LARRY D. BUCSHON (R)
BART GADAU (L)
WRITE-IN

VOTES= 355

State Representative District 74

VOTE FOR 1

90	64	0	154	43.38%
147	54	0	201	56.62%

MICHAEL (MIKE) SCHRIEFER (D)
LLOYD ARNOLD (R)

VOTES= 275

Judge of 70th Circuit Court

VOTE FOR 1

185	90	0	275	100.00%
0	0	0	0	0.00%

LUCY GOFFINET (D)
NO CANDIDATE FILED (R)

Precinct Summary Report

Perry County, IN
2012 General Election
Election Date: 11/6/2012
17-LEOPOLD

M- # OF Machine Ballots 240
A- # OF Absentee Ballots 120
P- # OF Provisional Ballots 0
PUBLIC COUNT: 360
REGISTERED VOTERS: 490 73.47%

PRECINCT STATUS: REPORTED

----- VOTES -----

M	A	P	TOTAL	%
---	---	---	-------	---

VOTES= 278

County Recorder

VOTE FOR 1

185	93	0	278	100.00%
0	0	0	0	0.00%

MARY LEE SMITH (D)
NO CANDIDATE FILED (R)

VOTES= 356

County Surveyor

VOTE FOR 1

101	53	0	154	43.26%
137	65	0	202	56.74%

ZACH DESPAIN (D)
DAVID K. LYNCH (R)

VOTES= 354

County Commissioner District 1

VOTE FOR 1

123	72	0	195	55.08%
112	47	0	159	44.92%

WILLIAM (BILL) AMOS (D)
BRIAN STEEN (R)

VOTES= 279

County Commissioner District 3

VOTE FOR 1

185	94	0	279	100.00%
0	0	0	0	0.00%

RANDY KLEAVING (D)
NO CANDIDATE FILED (R)

VOTES= 937

County Council At-Large

VOTE FOR 3

142	56	0	198	21.13%
131	72	0	203	21.66%
127	76	0	203	21.66%
129	59	0	188	20.06%
102	43	0	145	15.47%

RON CRAWFORD, SR. (D)
STEVE GOODSON (D)
DIANE GOFFINET RUDOLPH (D)
BERNIE BOWER (R)
PATRICK RICH (R)

VOTES= 279

Perry Central Sch Board Dist 2

VOTE FOR 1

188	91	0	279	100.00%
-----	----	---	-----	---------

TIMOTHY R. EDWARDS

VOTES= 273

Perry Central Sch Board Dist 3

VOTE FOR 1

189	84	0	273	100.00%
-----	----	---	-----	---------

KEVIN W. ETIENNE

VOTES= 279

Justice IN Supreme Court David

VOTE FOR 1

109	51	0	160	57.35%
82	37	0	119	42.65%

YES
NO

VOTES= 275

Justice IN Supreme Court Rucker

VOTE FOR 1

112	50	0	162	58.91%
77	36	0	113	41.09%

YES
NO

11/6/2012

08:21:00

Precinct Summary Report

EMS

Perry County, IN
2012 General Election
Election Date: 11/6/2012
17-LEOPOLD

M- # OF Machine Ballots 240
A- # OF Absentee Ballots 120
P- # OF Provisional Ballots 0
PUBLIC COUNT: 360
REGISTERED VOTERS: 490 73.47%

PRECINCT STATUS: REPORTED

VOTES

M	A	P	TOTAL	%
VOTES= 281				
114	50	0	164	58.36%
80	37	0	117	41.64%

Judge IN Ct Appeals D1 Baker

VOTE FOR 1

YES

NO

VOTES= 279

Judge IN Ct Appeals D5 Vaidik

VOTE FOR 1

YES

NO

Straight Party Summary Information

Democratic Party	59
Libertarian Party	0
Republican Party	34

Jean M. Schultze, Clerk
Mary Kay Eldred Democrat
DR [Signature] REPUBLICAN

11/6/2012

07:03:00

Precinct Summary Report

EMS

Perry County, IN

2012 General Election

Election Date: 11/6/2012

01-CANNELTON 1

M- # OF Machine Ballots 98

A- # OF Absentee Ballots 46

P- # OF Provisional Ballots 0

PUBLIC COUNT: 144

REGISTERED VOTERS: 242 59.50%

PRECINCT STATUS: REPORTED

VOTES

M	A	P	TOTAL	%	
VOTES= 138					President And Vice President
VOTE FOR 1					
49	33	0	82	59.42%	BARACK OBAMA (D)
38	13	0	51	36.96%	MITT ROMNEY (R)
1	0	0	1	0.72%	GARY JOHNSON (L)
4	0	0	4	2.90%	WRITE-IN
VOTES= 134					United States Senator
VOTE FOR 1					
51	33	0	84	62.69%	JOE DONNELLY (D)
32	9	0	41	30.60%	RICHARD E. MOURDOCK (R)
9	0	0	9	6.72%	ANDREW "ANDY" HORNING (L)
0	0	0	0	0.00%	WRITE-IN
VOTES= 138					Governor And Lieutenant Gov
VOTE FOR 1					
57	33	0	90	65.22%	JOHN R. GREGG (D)
31	12	0	43	31.16%	MIKE PENCE (R)
5	0	0	5	3.62%	RUPERT BONEHAM (L)
0	0	0	0	0.00%	WRITE-IN
VOTES= 130					Attorney General
VOTE FOR 1					
46	28	0	74	56.92%	KAY FLEMING (D)
42	14	0	56	43.08%	GREG ZOELLER (R)
VOTES= 135					Superintendent of Public Instr
VOTE FOR 1					
63	32	0	95	70.37%	GLENDIA RITZ (D)
29	11	0	40	29.63%	TONY BENNETT (R)
VOTES= 130					United States Rep District 8
VOTE FOR 1					
47	30	0	77	59.23%	DAVE CROOKS (D)
36	11	0	47	36.15%	LARRY D. BUCSHON (R)
6	0	0	6	4.62%	BART GADAU (L)
0	0	0	0	0.00%	WRITE-IN
VOTES= 136					State Representative District 74
VOTE FOR 1					
47	28	0	75	55.15%	MICHAEL (MIKE) SCHRIEFER (D)
46	15	0	61	44.85%	LLOYD ARNOLD (R)
VOTES= 110					Judge of 70th Circuit Court
VOTE FOR 1					
71	39	0	110	100.00%	LUCY GOFFINET (D)
0	0	0	0	0.00%	NO CANDIDATE FILED (R)

2012 NOV 19 AM 11:26

INDIANA ELECTION DIVISION

Precinct Summary Report

Perry County, IN
2012 General Election
Election Date: 11/6/2012
01-CANNELTON 1

M- # OF Machine Ballots 98
A- # OF Absentee Ballots 46
P- # OF Provisional Ballots 0
PUBLIC COUNT: 144
REGISTERED VOTERS: 242 59.50%

PRECINCT STATUS: REPORTED

----- VOTES -----

M	A	P	TOTAL	%	
VOTES= 102					County Recorder
VOTE FOR 1					
70	32	0	102	100.00%	MARY LEE SMITH (D)
0	0	0	0	0.00%	NO CANDIDATE FILED (R)
VOTES= 136					County Surveyor
VOTE FOR 1					
48	29	0	77	56.62%	ZACH DESPAIN (D)
46	13	0	59	43.38%	DAVID K. LYNCH (R)
VOTES= 138					County Commissioner District 1
VOTE FOR 1					
53	23	0	76	55.07%	WILLIAM (BILL) AMOS (D)
42	20	0	62	44.93%	BRIAN STEEN (R)
VOTES= 98					County Commissioner District 3
VOTE FOR 1					
67	31	0	98	100.00%	RANDY KLEAVING (D)
0	0	0	0	0.00%	NO CANDIDATE FILED (R)
VOTES= 369					County Council At-Large
VOTE FOR 3					
53	26	0	79	21.41%	RON CRAWFORD, SR. (D)
51	23	0	74	20.05%	STEVE GOODSON (D)
51	33	0	84	22.76%	DIANE GOFFINET RUDOLPH (D)
44	19	0	63	17.07%	BERNIE BOWER (R)
47	22	0	69	18.70%	PATRICK RICH (R)
VOTES= 201					Cannelton School Board
VOTE FOR 2					
51	26	0	77	38.31%	CORY FAULKENBERG
55	20	0	75	37.31%	WILLIAM GARRETT
33	16	0	49	24.38%	KENT E. LITTLE
VOTES= 103					Justice IN Supreme Court David
VOTE FOR 1					
43	20	0	63	61.17%	YES
29	11	0	40	38.83%	NO
VOTES= 98					Justice IN Supreme Court Rucker
VOTE FOR 1					
40	21	0	61	62.24%	YES
28	9	0	37	37.76%	NO
VOTES= 100					Judge IN Ct Appeals D1 Baker
VOTE FOR 1					
45	19	0	64	64.00%	YES
26	10	0	36	36.00%	NO

11/6/2012

07:03:01

Precinct Summary Report

EMS

Perry County, IN
 2012 General Election
 Election Date: 11/6/2012
 01-CANNELTON 1

M- # OF Machine Ballots 98
 A- # OF Absentee Ballots 46
 P- # OF Provisional Ballots 0
 PUBLIC COUNT: 144
 REGISTERED VOTERS: 242 59.50%

PRECINCT STATUS: REPORTED

VOTES

M	A	P	TOTAL	%	
VOTES= 99					Judge IN Ct Appeals D5 Vaidik
					VOTE FOR 1
45	18	0	63	63.64%	YES
26	10	0	36	36.36%	NO

Straight Party Summary Information

Democratic Party	34
Libertarian Party	0
Republican Party	14

Jean M Schulthess, Clerk
Mary Kay Elder, Republican
OC Hin *Republican*

11/6/2012

07:03:28

Precinct Summary Report

EMS

Perry County, IN

2012 General Election

Election Date: 11/6/2012

02-CANNELTON 2

M- # OF Machine Ballots 246

A- # OF Absentee Ballots 156

P- # OF Provisional Ballots 0

PUBLIC COUNT: 402

REGISTERED VOTERS: 843 47.69%

PRECINCT STATUS: REPORTED

 INDIANA ELECTION DIVISION
 2012 NOV 19 AM 11:26

VOTES

M	A	P	TOTAL	%	
VOTES= 394					President And Vice President
					VOTE FOR 1
145	101	0	246	62.44%	BARACK OBAMA (D)
90	49	0	139	35.28%	MITT ROMNEY (R)
7	2	0	9	2.28%	GARY JOHNSON (L)
0	0	0	0	0.00%	WRITE-IN
VOTES= 378					United States Senator
					VOTE FOR 1
152	93	0	245	64.81%	JOE DONNELLY (D)
68	41	0	109	28.84%	RICHARD E. MOURDOCK (R)
16	8	0	24	6.35%	ANDREW "ANDY" HORNING (L)
0	0	0	0	0.00%	WRITE-IN
VOTES= 381					Governor And Lieutenant Gov
					VOTE FOR 1
147	97	0	244	64.04%	JOHN R. GREGG (D)
83	48	0	131	34.38%	MIKE PENCE (R)
3	3	0	6	1.57%	RUPERT BONEHAM (L)
0	0	0	0	0.00%	WRITE-IN
VOTES= 373					Attorney General
					VOTE FOR 1
137	96	0	233	62.47%	KAY FLEMING (D)
90	50	0	140	37.53%	GREG ZOELLER (R)
VOTES= 370					Superintendent of Public Instr
					VOTE FOR 1
132	100	0	232	62.70%	GLENDA RITZ (D)
95	43	0	138	37.30%	TONY BENNETT (R)
VOTES= 379					United States Rep District 8
					VOTE FOR 1
132	95	0	227	59.89%	DAVE CROOKS (D)
90	49	0	139	36.68%	LARRY D. BUCSHON (R)
10	3	0	13	3.43%	BART GADAU (L)
0	0	0	0	0.00%	WRITE-IN
VOTES= 380					State Representative District 74
					VOTE FOR 1
119	87	0	206	54.21%	MICHAEL (MIKE) SCHRIEFER (D)
116	58	0	174	45.79%	LLOYD ARNOLD (R)
VOTES= 301					Judge of 70th Circuit Court
					VOTE FOR 1
190	111	0	301	100.00%	LUCY GOFFINET (D)
0	0	0	0	0.00%	NO CANDIDATE FILED (R)

11/6/2012

07:03:28

Precinct Summary Report

EMS

Perry County, IN
2012 General Election
Election Date: 11/6/2012
02-CANNELTON 2

M- # OF Machine Ballots 246
A- # OF Absentee Ballots 156
P- # OF Provisional Ballots 0
PUBLIC COUNT: 402
REGISTERED VOTERS: 843 47.69%

PRECINCT STATUS: REPORTED

VOTES

M	A	P	TOTAL	%
---	---	---	-------	---

VOTES= 286

County Recorder

VOTE FOR 1

182	104	0	286	100.00%
0	0	0	0	0.00%

MARY LEE SMITH (D)
NO CANDIDATE FILED (R)

VOTES= 379

County Surveyor

VOTE FOR 1

138	88	0	226	59.63%
94	59	0	153	40.37%

ZACH DESPAIN (D)
DAVID K. LYNCH (R)

VOTES= 385

County Commissioner District 1

VOTE FOR 1

146	91	0	237	61.56%
89	59	0	148	38.44%

WILLIAM (BILL) AMOS (D)
BRIAN STEEN (R)

VOTES= 285

County Commissioner District 3

VOTE FOR 1

182	103	0	285	100.00%
0	0	0	0	0.00%

RANDY KLEAVING (D)
NO CANDIDATE FILED (R)

VOTES= 1,031

County Council At-Large

VOTE FOR 3

156	98	0	254	24.64%
137	95	0	232	22.50%
154	98	0	252	24.44%
92	49	0	141	13.68%
95	57	0	152	14.74%

RON CRAWFORD, SR. (D)
STEVE GOODSON (D)
DIANE GOFFINET RUDOLPH (D)
BERNIE BOWER (R)
PATRICK RICH (R)

VOTES= 481

Cannelton School Board

VOTE FOR 2

117	70	0	187	38.88%
87	62	0	149	30.98%
90	55	0	145	30.15%

CORY FAULKENBERG
WILLIAM GARRETT
KENT E. LITTLE

VOTES= 252

Justice IN Supreme Court David

VOTE FOR 1

124	50	0	174	69.05%
47	31	0	78	30.95%

YES

NO

VOTES= 247

Justice IN Supreme Court Rucker

VOTE FOR 1

121	43	0	164	66.40%
49	34	0	83	33.60%

YES

NO

VOTES= 250

Judge IN Ct Appeals D1 Baker

VOTE FOR 1

123	51	0	174	69.60%
46	30	0	76	30.40%

YES

NO

Precinct Summary Report

EMS

Perry County, IN
 2012 General Election
 Election Date: 11/6/2012
 02-CANNELTON 2

M- # OF Machine Ballots	246	
A- # OF Absentee Ballots	156	PRECINCT STATUS: REPORTED
P- # OF Provisional Ballots	0	
PUBLIC COUNT:	402	
REGISTERED VOTERS:	843	47.69%

----- VOTES -----

M	A	P	TOTAL	%	
VOTES= 259					Judge IN Ct Appeals D5 Vaidik
					VOTE FOR 1
131	53	0	184	71.04%	YES
45	30	0	75	28.96%	NO

Straight Party Summary Information

Democratic Party	119
Libertarian Party	0
Republican Party	60

Jean M Schulthuse, Clerk
Mary Kay Elder Democrat
[Signature] Republican

11/6/2012

06:53:40

Precinct Summary Report

EMS

Perry County, IN
2012 General Election
Election Date: 11/6/2012
19-TOBIN

M- # OF Machine Ballots 224
A- # OF Absentee Ballots 125
P- # OF Provisional Ballots 0
PUBLIC COUNT: 349
REGISTERED VOTERS: 544 64.15%

PRECINCT STATUS: REPORTED

2012 NOV 19 AM 11:26

INDIANA ELECTION DIVISION

----- VOTES -----

M	A	P	TOTAL	%	
VOTES= 342					President And Vice President
VOTE FOR 1					
107	60	0	167	48.83%	BARACK OBAMA (D)
106	58	0	164	47.95%	MITT ROMNEY (R)
6	4	0	10	2.92%	GARY JOHNSON (L)
0	1	0	1	0.29%	WRITE-IN
VOTES= 335					United States Senator
VOTE FOR 1					
116	67	0	183	54.63%	JOE DONNELLY (D)
85	54	0	139	41.49%	RICHARD E. MOURDOCK (R)
10	3	0	13	3.88%	ANDREW "ANDY" HORNING (L)
0	0	0	0	0.00%	WRITE-IN
VOTES= 343					Governor And Lieutenant Gov
VOTE FOR 1					
118	59	0	177	51.60%	JOHN R. GREGG (D)
92	63	0	155	45.19%	MIKE PENCE (R)
8	3	0	11	3.21%	RUPERT BONEHAM (L)
0	0	0	0	0.00%	WRITE-IN
VOTES= 327					Attorney General
VOTE FOR 1					
105	58	0	163	49.85%	KAY FLEMING (D)
102	62	0	164	50.15%	GREG ZOELLER (R)
VOTES= 331					Superintendent of Public Instr
VOTE FOR 1					
117	63	0	180	54.38%	GLENDIA RITZ (D)
93	58	0	151	45.62%	TONY BENNETT (R)
VOTES= 337					United States Rep District 8
VOTE FOR 1					
107	61	0	168	49.85%	DAVE CROOKS (D)
98	57	0	155	45.99%	LARRY D. BUCSHON (R)
10	4	0	14	4.15%	BART GADAU (L)
0	0	0	0	0.00%	WRITE-IN
VOTES= 340					State Representative District 74
VOTE FOR 1					
85	53	0	138	40.59%	MICHAEL (MIKE) SCHRIEFER (D)
132	70	0	202	59.41%	LLOYD ARNOLD (R)
VOTES= 245					Judge of 70th Circuit Court
VOTE FOR 1					
158	87	0	245	100.00%	LUCY GOFFINET (D)
0	0	0	0	0.00%	NO CANDIDATE FILED (R)

Precinct Summary Report

Perry County, IN
 2012 General Election
 Election Date: 11/6/2012
 19-TOBIN

M- # OF Machine Ballots 224
 A- # OF Absentee Ballots 125
 P- # OF Provisional Ballots 0
 PUBLIC COUNT: 349
 REGISTERED VOTERS: 544 64.15%

PRECINCT STATUS: REPORTED

----- VOTES -----

M	A	P	TOTAL	%	
VOTES= 240					
County Recorder					
VOTE FOR 1					
156	84	0	240	100.00%	MARY LEE SMITH (D)
0	0	0	0	0.00%	NO CANDIDATE FILED (R)
VOTES= 338					
County Surveyor					
VOTE FOR 1					
104	52	0	156	46.15%	ZACH DESPAIN (D)
111	71	0	182	53.85%	DAVID K. LYNCH (R)
VOTES= 338					
County Commissioner District 1					
VOTE FOR 1					
115	64	0	179	52.96%	WILLIAM (BILL) AMOS (D)
100	59	0	159	47.04%	BRIAN STEEN (R)
VOTES= 236					
County Commissioner District 3					
VOTE FOR 1					
152	84	0	236	100.00%	RANDY KLEAVING (D)
0	0	0	0	0.00%	NO CANDIDATE FILED (R)
VOTES= 874					
County Council At-Large					
VOTE FOR 3					
123	58	0	181	20.71%	RON CRAWFORD, SR. (D)
107	56	0	163	18.65%	STEVE GOODSON (D)
120	67	0	187	21.40%	DIANE GOFFINET RUDOLPH (D)
103	71	0	174	19.91%	BERNIE BOWER (R)
105	64	0	169	19.34%	PATRICK RICH (R)
VOTES= 180					
Perry Central Sch Board Dist 2					
VOTE FOR 1					
114	66	0	180	100.00%	TIMOTHY R. EDWARDS
VOTES= 195					
Perry Central Sch Board Dist 3					
VOTE FOR 1					
119	76	0	195	100.00%	KEVIN W. ETIENNE
VOTES= 239					
Justice IN Supreme Court David					
VOTE FOR 1					
91	55	0	146	61.09%	YES
59	34	0	93	38.91%	NO
VOTES= 238					
Justice IN Supreme Court Rucker					
VOTE FOR 1					
97	57	0	154	64.71%	YES
54	30	0	84	35.29%	NO

11/6/2012

06:53:40

Precinct Summary Report

EMS

Perry County, IN
 2012 General Election
 Election Date: 11/6/2012
 19-TOBIN

M- # OF Machine Ballots 224
 A- # OF Absentee Ballots 125
 P- # OF Provisional Ballots 0
 PUBLIC COUNT: 349
 REGISTERED VOTERS: 544 64.15%

PRECINCT STATUS: REPORTED

VOTES

M	A	P	TOTAL	%
VOTES= 234				
96	52	0	148	63.25%
54	32	0	86	36.75%
VOTES= 236				
93	58	0	151	63.98%
55	30	0	85	36.02%

Judge IN Ct Appeals D1 Baker

VOTE FOR 1

YES

NO

Judge IN Ct Appeals D5 Vaidik

VOTE FOR 1

YES

NO

Straight Party Summary Information

Democratic Party	77
Libertarian Party	0
Republican Party	57

Jean M Schultuse, Clerk
 Mary Kay Elder Democrat
 DR h R5DNBLIN

11/6/2012

07:17:07

Precinct Summary Report

EMS

Perry County, IN
2012 General Election
Election Date: 11/6/2012
15-CLARK 1

M- # OF Machine Ballots 223
A- # OF Absentee Ballots 68
P- # OF Provisional Ballots 0
PUBLIC COUNT: 291
REGISTERED VOTERS: 423 68.79%

PRECINCT STATUS: REPORTED

INDIANA ELECTION DIVISION
2012 NOV 19 AM 11:26

----- VOTES -----					
M	A	P	TOTAL	%	
VOTES= 283					President And Vice President
					VOTE FOR 1
104	29	0	133	47.00%	BARACK OBAMA (D)
107	35	0	142	50.18%	MITT ROMNEY (R)
7	1	0	8	2.83%	GARY JOHNSON (L)
0	0	0	0	0.00%	WRITE-IN
VOTES= 273					United States Senator
					VOTE FOR 1
107	36	0	143	52.38%	JOE DONNELLY (D)
86	26	0	112	41.03%	RICHARD E. MOURDOCK (R)
15	3	0	18	6.59%	ANDREW "ANDY" HORNING (L)
0	0	0	0	0.00%	WRITE-IN
VOTES= 280					Governor And Lieutenant Gov
					VOTE FOR 1
112	30	0	142	50.71%	JOHN R. GREGG (D)
96	32	0	128	45.71%	MIKE PENCE (R)
6	4	0	10	3.57%	RUPERT BONEHAM (L)
0	0	0	0	0.00%	WRITE-IN
VOTES= 267					Attorney General
					VOTE FOR 1
101	33	0	134	50.19%	KAY FLEMING (D)
101	32	0	133	49.81%	GREG ZOELLER (R)
VOTES= 264					Superintendent of Public Instr
					VOTE FOR 1
116	34	0	150	56.82%	GLENDA RITZ (D)
84	30	0	114	43.18%	TONY BENNETT (R)
VOTES= 274					United States Rep District 8
					VOTE FOR 1
104	34	0	138	50.36%	DAVE CROOKS (D)
95	27	0	122	44.53%	LARRY D. BUCSHON (R)
10	4	0	14	5.11%	BART GADAU (L)
0	0	0	0	0.00%	WRITE-IN
VOTES= 283					State Representative District 74
					VOTE FOR 1
94	30	0	124	43.82%	MICHAEL (MIKE) SCHRIEFER (D)
121	38	0	159	56.18%	LLOYD ARNOLD (R)
VOTES= 194					Judge of 70th Circuit Court
					VOTE FOR 1
148	46	0	194	100.00%	LUCY GOFFINET (D)
0	0	0	0	0.00%	NO CANDIDATE FILED (R)

11/6/2012

07:17:07

Precinct Summary Report

EMS

Perry County, IN
2012 General Election
Election Date: 11/6/2012
15-CLARK 1

M- # OF Machine Ballots 223
A- # OF Absentee Ballots 68
P- # OF Provisional Ballots 0
PUBLIC COUNT: 291
REGISTERED VOTERS: 423

68.79%

PRECINCT STATUS: REPORTED

VOTES

M	A	P	TOTAL	%	
VOTES= 191					County Recorder
VOTE FOR 1					
147	44	0	191	100.00%	MARY LEE SMITH (D)
0	0	0	0	0.00%	NO CANDIDATE FILED (R)
VOTES= 275					County Surveyor
VOTE FOR 1					
90	27	0	117	42.55%	ZACH DESPAIN (D)
120	38	0	158	57.45%	DAVID K. LYNCH (R)
VOTES= 273					County Commissioner District 1
VOTE FOR 1					
103	35	0	138	50.55%	WILLIAM (BILL) AMOS (D)
105	30	0	135	49.45%	BRIAN STEEN (R)
VOTES= 191					County Commissioner District 3
VOTE FOR 1					
144	47	0	191	100.00%	RANDY KLEAVING (D)
0	0	0	0	0.00%	NO CANDIDATE FILED (R)
VOTES= 717					County Council At-Large
VOTE FOR 3					
116	30	0	146	20.36%	RON CRAWFORD, SR. (D)
106	28	0	134	18.69%	STEVE GOODSON (D)
124	31	0	155	21.62%	DIANE GOFFINET RUDOLPH (D)
105	38	0	143	19.94%	BERNIE BOWER (R)
103	36	0	139	19.39%	PATRICK RICH (R)
VOTES= 166					Perry Central Sch Board Dist 2
VOTE FOR 1					
126	40	0	166	100.00%	TIMOTHY R. EDWARDS
VOTES= 183					Perry Central Sch Board Dist 3
VOTE FOR 1					
144	39	0	183	100.00%	KEVIN W. ETIENNE
VOTES= 218					Justice IN Supreme Court David
VOTE FOR 1					
109	25	0	134	61.47%	YES
64	20	0	84	38.53%	NO
VOTES= 208					Justice IN Supreme Court Rucker
VOTE FOR 1					
103	31	0	134	64.42%	YES
61	13	0	74	35.58%	NO

11/6/2012

07:17:07

Precinct Summary Report

EMS

Perry County, IN

2012 General Election

Election Date: 11/6/2012

15-CLARK 1

M- # OF Machine Ballots 223

A- # OF Absentee Ballots 68

P- # OF Provisional Ballots 0

PUBLIC COUNT: 291

REGISTERED VOTERS: 423 68.79%

PRECINCT STATUS: REPORTED

VOTES

M	A	P	TOTAL	%	
VOTES= 214					Judge IN Ct Appeals D1 Baker
					VOTE FOR 1
110	33	0	143	66.82%	YES
62	9	0	71	33.18%	NO
VOTES= 207					Judge IN Ct Appeals D5 Vaidik
					VOTE FOR 1
105	30	0	135	65.22%	YES
59	13	0	72	34.78%	NO

Straight Party Summary Information

Democratic Party	60
Libertarian Party	0
Republican Party	55

Jean M. Schultze, Clerk
Mary Kay Elder Democrat
[Signature] REPUBLICAN

Precinct Summary Report

EMS

Perry County, IN
2012 General Election
Election Date: 11/6/2012
16-CLARK 2

M- # OF Machine Ballots 210
A- # OF Absentee Ballots 54
P- # OF Provisional Ballots 0
PUBLIC COUNT: 264
REGISTERED VOTERS: 400 66.00%

PRECINCT STATUS: REPORTED

2012 NOV 19 AM 11:26
INDIANA ELECTION DIVISION

----- VOTES -----

M	A	P	TOTAL	%	
VOTES= 257					President And Vice President
VOTE FOR 1					
77	20	0	97 98	37.74%	BARACK OBAMA (D)
122	27	0	149	57.98%	MITT ROMNEY (R)
8	2	0	10	3.89%	GARY JOHNSON (L)
1	0	0	1	0.39%	WRITE-IN
VOTES= 255					United States Senator
VOTE FOR 1					
88	23	0	111 112	43.53%	JOE DONNELLY (D)
105	24	0	129	50.59%	RICHARD E. MOURDOCK (R)
12	3	0	15	5.88%	ANDREW "ANDY" HORNING (L)
0	0	0	0	0.00%	WRITE-IN
VOTES= 259					Governor And Lieutenant Gov
VOTE FOR 1					
79	20	0	99	38.22%	JOHN R. GREGG (D)
121	32	0	153	59.07%	MIKE PENCE (R)
7	0	0	7	2.70%	RUPERT BONEHAM (L)
0	0	0	0	0.00%	WRITE-IN
VOTES= 242					Attorney General
VOTE FOR 1					
78	21	0	99	40.91%	KAY FLEMING (D)
115	28	0	143	59.09%	GREG ZOELLER (R)
VOTES= 251					Superintendent of Public Instr
VOTE FOR 1					
96	22	0	118	47.01%	GLENDA RITZ (D)
106	27	0	133	52.99%	TONY BENNETT (R)
VOTES= 253					United States Rep District 8
VOTE FOR 1					
83	20	0	103 104	40.71%	DAVE CROOKS (D)
110	28	0	138	54.55%	LARRY D. BUCSHON (R)
10	2	0	12	4.74%	BART GADAU (L)
0	0	0	0	0.00%	WRITE-IN
VOTES= 257					State Representative District 74
VOTE FOR 1					
71	20	0	91	35.41%	MICHAEL (MIKE) SCHRIEFER (D)
135	31	0	166 167	64.59%	LLOYD ARNOLD (R)
VOTES= 166					Judge of 70th Circuit Court
VOTE FOR 1					
133	33	0	166 167	100.00%	LUCY GOFFINET (D)
0	0	0	0	0.00%	NO CANDIDATE FILED (R)

Precinct Summary Report

Perry County, IN
 2012 General Election
 Election Date: 11/6/2012
 16-CLARK 2

M- # OF Machine Ballots 210
 A- # OF Absentee Ballots 54
 P- # OF Provisional Ballots 0
 PUBLIC COUNT: 264 2.65
 REGISTERED VOTERS: 400 66.00%
 PRECINCT STATUS: REPORTED

----- VOTES -----

M	A	P	TOTAL	%	
VOTES= 165					County Recorder
VOTE FOR 1					
131	34	0	165	100.00%	MARY LEE SMITH (D)
0	0	0	0	0.00%	NO CANDIDATE FILED (R)
VOTES= 254					County Surveyor
VOTE FOR 1					
59	16	0	75	29.53%	ZACH DESPAIN (D)
145	34	0	179	70.47%	DAVID K. LYNCH (R)
VOTES= 249					County Commissioner District 1
VOTE FOR 1					
82	25	0	107	42.97%	WILLIAM (BILL) AMOS (D)
116	26	0	142	57.03%	BRIAN STEEN (R)
VOTES= 168					County Commissioner District 3
VOTE FOR 1					
135	33	0	168	100.00%	RANDY KLEAVING (D)
0	0	0	0	0.00%	NO CANDIDATE FILED (R)
VOTES= 641					County Council At-Large
VOTE FOR 3					
86	26	0	112	17.47%	RON CRAWFORD, SR. (D)
86	23	0	109	17.00%	STEVE GOODSON (D)
108	28	0	136	21.22%	DIANE GOFFINET RUDOLPH (D)
119	28	0	147	22.93%	BERNIE BOWER (R)
108	29	0	137	21.37%	PATRICK RICH (R)
VOTES= 151					Perry Central Sch Board Dist 2
VOTE FOR 1					
124	27	0	151	100.00%	TIMOTHY R. EDWARDS
VOTES= 163					Perry Central Sch Board Dist 3
VOTE FOR 1					
131	32	0	163	100.00%	KEVIN W. ETIENNE
VOTES= 189					Justice IN Supreme Court David
VOTE FOR 1					
88	22	0	110	58.20%	YES
71	8	0	79	41.80%	NO
VOTES= 181					Justice IN Supreme Court Rucker
VOTE FOR 1					
90	22	0	112	61.88%	YES
62	7	0	69	38.12%	NO

Precinct Summary Report

EMS

Perry County, IN
 2012 General Election
 Election Date: 11/6/2012
 16-CLARK 2

M- # OF Machine Ballots	210	
A- # OF Absentee Ballots	54	PRECINCT STATUS: REPORTED
P- # OF Provisional Ballots	0	
PUBLIC COUNT:	264	
REGISTERED VOTERS:	400	66.00%

----- VOTES -----

M	A	P	TOTAL	%	
VOTES= 183					Judge IN Ct Appeals D1 Baker
					VOTE FOR 1
94	21	0	115	62.84%	YES
60	8	0	68	37.16%	NO
VOTES= 183					Judge IN Ct Appeals D5 Vaidik
					VOTE FOR 1
93	24	0	117	63.93%	YES
61	5	0	66	36.07%	NO

Straight Party Summary Information

Democratic Party	35
Libertarian Party	0
Republican Party	48

Jean M. Schulthess, Clerk
Mary Kay Elden, Democrat
OR *REPUBLICAN*

11/6/2012

07:22:01

Precinct Summary Report

EMS

Perry County, IN
2012 General Election
Election Date: 11/6/2012
14-ANDERSON

M- # OF Machine Ballots 494
A- # OF Absentee Ballots 224
P- # OF Provisional Ballots 0
PUBLIC COUNT: 718
REGISTERED VOTERS: 1058 67.86%

PRECINCT STATUS: REPORTED

INDIANA ELECTION DIVISION
2012 NOV 19 AM 11:26

VOTES

M	A	P	TOTAL	%	
VOTES= 710					President And Vice President
VOTE FOR 1					
250	117	0	367	51.69%	BARACK OBAMA (D)
224	102	0	326	45.92%	MITT ROMNEY (R)
13	2	0	15	2.11%	GARY JOHNSON (L)
1	1	0	2	0.28%	WRITE-IN
VOTES= 701					United States Senator
VOTE FOR 1					
301	126	0	427	60.91%	JOE DONNELLY (D)
155	85	0	240	34.24%	RICHARD E. MOURDOCK (R)
26	8	0	34	4.85%	ANDREW "ANDY" HORNING (L)
0	0	0	0	0.00%	WRITE-IN
VOTES= 706					Governor And Lieutenant Gov
VOTE FOR 1					
288	123	0	411	58.22%	JOHN R. GREGG (D)
184	91	0	275	38.95%	MIKE PENCE (R)
14	6	0	20	2.83%	RUPERT BONEHAM (L)
0	0	0	0	0.00%	WRITE-IN
VOTES= 664					Attorney General
VOTE FOR 1					
241	119	0	360	54.22%	KAY FLEMING (D)
211	93	0	304	45.78%	GREG ZOELLER (R)
VOTES= 678					Superintendent of Public Instr
VOTE FOR 1					
284	128	0	412	60.77%	GLENDA RITZ (D)
179	87	0	266	39.23%	TONY BENNETT (R)
VOTES= 691					United States Rep District 8
VOTE FOR 1					
272	117	0	389	56.30%	DAVE CROOKS (D)
191	94	0	285	41.24%	LARRY D. BUCSHON (R)
12	5	0	17	2.46%	BART GADAU (L)
0	0	0	0	0.00%	WRITE-IN
VOTES= 707					State Representative District 74
VOTE FOR 1					
180	101	0	281	39.75%	MICHAEL (MIKE) SCHRIEFER (D)
308	118	0	426	60.25%	LLOYD ARNOLD (R)
VOTES= 557					Judge of 70th Circuit Court
VOTE FOR 1					
379	178	0	557	100.00%	LUCY GOFFINET (D)
0	0	0	0	0.00%	NO CANDIDATE FILED (R)

Precinct Summary Report

Perry County, IN
 2012 General Election
 Election Date: 11/6/2012
 14-ANDERSON

M- # OF Machine Ballots 494
 A- # OF Absentee Ballots 224
 P- # OF Provisional Ballots 0
 PUBLIC COUNT: 718
 REGISTERED VOTERS: 1058 67.86%

PRECINCT STATUS: REPORTED

----- VOTES -----

M	A	P	TOTAL	%	
VOTES= 553					County Recorder
VOTE FOR 1					
378	175	0	553	100.00%	MARY LEE SMITH (D)
0	0	0	0	0.00%	NO CANDIDATE FILED (R)
VOTES= 697					County Surveyor
VOTE FOR 1					
204	89	0	293	42.04%	ZACH DESPAIN (D)
273	131	0	404	57.96%	DAVID K. LYNCH (R)
VOTES= 693					County Commissioner District 1
VOTE FOR 1					
266	130	0	396	57.14%	WILLIAM (BILL) AMOS (D)
211	86	0	297	42.86%	BRIAN STEEN (R)
VOTES= 574					County Commissioner District 3
VOTE FOR 1					
400	174	0	574	100.00%	RANDY KLEAVING (D)
0	0	0	0	0.00%	NO CANDIDATE FILED (R)
VOTES= 1,860					County Council At-Large
VOTE FOR 3					
264	121	0	385	20.70%	RON CRAWFORD, SR. (D)
260	107	0	367	19.73%	STEVE GOODSON (D)
273	132	0	405	21.77%	DIANE GOFFINET RUDOLPH (D)
268	115	0	383	20.59%	BERNIE BOWER (R)
215	105	0	320	17.20%	PATRICK RICH (R)
VOTES= 465					Perry Central Sch Board Dist 2
VOTE FOR 1					
335	130	0	465	100.00%	TIMOTHY R. EDWARDS
VOTES= 469					Perry Central Sch Board Dist 3
VOTE FOR 1					
336	133	0	469	100.00%	KEVIN W. ETIENNE
VOTES= 504					Justice IN Supreme Court David
VOTE FOR 1					
239	84	0	323	64.09%	YES
117	64	0	181	35.91%	NO
VOTES= 494					Justice IN Supreme Court Rucker
VOTE FOR 1					
232	84	0	316	63.97%	YES
116	62	0	178	36.03%	NO

11/6/2012

07:22:01

Precinct Summary Report

EMS

Perry County, IN

2012 General Election

Election Date: 11/6/2012

14-ANDERSON

M- # OF Machine Ballots 494

A- # OF Absentee Ballots 224

P- # OF Provisional Ballots 0

PUBLIC COUNT: 718

REGISTERED VOTERS: 1058 67.86%

PRECINCT STATUS: REPORTED

VOTES

M	A	P	TOTAL	%	
VOTES= 501					Judge IN Ct Appeals D1 Baker
VOTE FOR 1					
244	85	0	329	65.67%	YES
109	63	0	172	34.33%	NO
VOTES= 494					Judge IN Ct Appeals D5 Vaidik
VOTE FOR 1					
240	86	0	326	65.99%	YES
109	59	0	168	34.01%	NO

Straight Party Summary Information

Democratic Party	119
Libertarian Party	0
Republican Party	58

Jean M Schulhouse, Clerk
Mary Kay Elder Democrat
[Signature] Republican

11/6/2012

07:00:20

Precinct Summary Report

EMS

Perry County, IN
 2012 General Election
 Election Date: 11/6/2012
 03-TELL CITY 1

M- # OF Machine Ballots 297
 A- # OF Absentee Ballots 166
 P- # OF Provisional Ballots 0
 PUBLIC COUNT: 463
 REGISTERED VOTERS: 765 60.52%

PRECINCT STATUS: REPORTED

2012 NOV 19 AM 11:26

INDIANA ELECTION DIVISION

----- VOTES -----

M	A	P	TOTAL	%	
VOTES= 451					President And Vice President
VOTE FOR 1					
147	83	0	230 231	51.00%	BARACK OBAMA (D)
137	77	0	214	47.45%	MITT ROMNEY (R)
7	0	0	7	1.55%	GARY JOHNSON (L)
0	0	0	0	0.00%	WRITE-IN
VOTES= 441					United States Senator
VOTE FOR 1					
167	94	0	261 262	59.18%	JOE DONNELLY (D)
106	63	0	169	38.32%	RICHARD E. MOURDOCK (R)
10	1	0	11	2.49%	ANDREW "ANDY" HORNING (L)
0	0	0	0	0.00%	WRITE-IN
VOTES= 453					Governor And Lieutenant Gov
VOTE FOR 1					
148	83	0	231 232	50.99%	JOHN R. GREGG (D)
131	79	0	210	46.36%	MIKE PENCE (R)
10	2	0	12	2.65%	RUPERT BONEHAM (L)
0	0	0	0	0.00%	WRITE-IN
VOTES= 431					Attorney General
VOTE FOR 1					
135	79	0	214 215	49.65%	KAY FLEMING (D)
139	78	0	217	50.35%	GREG ZOELLER (R)
VOTES= 437					Superintendent of Public Instr
VOTE FOR 1					
157	86	0	243 244	55.61%	GLENDA RITZ (D)
122	72	0	194	44.39%	TONY BENNETT (R)
VOTES= 439					United States Rep District 8
VOTE FOR 1					
148	87	0	235 236	53.53%	DAVE CROOKS (D)
123	72	0	195	44.42%	LARRY D. BUCSHON (R)
9	0	0	9	2.05%	BART GADAU (L)
0	0	0	0	0.00%	WRITE-IN
VOTES= 447					State Representative District 74
VOTE FOR 1					
121	79	0	200 201	44.74%	MICHAEL (MIKE) SCHRIEFER (D)
165	82	0	247	55.26%	LLOYD ARNOLD (R)
VOTES= 336					Judge of 70th Circuit Court
VOTE FOR 1					
221	115	0	336 337	100.00%	LUCY GOFFINET (D)
0	0	0	0	0.00%	NO CANDIDATE FILED (R)

Precinct Summary Report

Perry County, IN
2012 General Election
Election Date: 11/6/2012
03-TELL CITY 1

M- # OF Machine Ballots 297
A- # OF Absentee Ballots 166
P- # OF Provisional Ballots 0
PUBLIC COUNT: 463
REGISTERED VOTERS: 765 60.52%

PRECINCT STATUS: REPORTED

----- VOTES -----

M	A	P	TOTAL	%	
VOTES= 327					County Recorder
VOTE FOR 1					
216	111	0	327 328	100.00%	MARY LEE SMITH (D)
0	0	0	0	0.00%	NO CANDIDATE FILED (R)
VOTES= 441					County Surveyor
VOTE FOR 1					
137	77	0	214 215	48.53%	ZACH DESPAIN (D)
146	81	0	227	51.47%	DAVID K. LYNCH (R)
VOTES= 450					County Commissioner District 1
VOTE FOR 1					
142	83	0	225 226	50.00%	WILLIAM (BILL) AMOS (D)
149	76	0	225	50.00%	BRIAN STEEN (R)
VOTES= 316					County Commissioner District 3
VOTE FOR 1					
207	109	0	316 317	100.00%	RANDY KLEAVING (D)
0	0	0	0	0.00%	NO CANDIDATE FILED (R)
VOTES= 1,213					County Council At-Large
VOTE FOR 3					
154	76	0	230 231	18.96%	RON CRAWFORD, SR. (D)
151	80	0	231 232	19.04%	STEVE GOODSON (D)
150	97	0	247 248	20.36%	DIANE GOFFINET RUDOLPH (D)
154	98	0	252	20.77%	BERNIE BOWER (R)
169	84	0	253	20.86%	PATRICK RICH (R)
VOTES= 729					Tell City School Board
VOTE FOR 2					
134	92	0	226	31.00%	RANDY COLE
178	98	0	276	37.86%	LARRY K. KLEEMAN
146	81	0	227	31.14%	RICK (COCKY) MAY
VOTES= 347					Justice IN Supreme Court David
VOTE FOR 1					
156	78	0	234	67.44%	YES
76	37	0	113	32.56%	NO
VOTES= 334					Justice IN Supreme Court Rucker
VOTE FOR 1					
159	76	0	235	70.36%	YES
66	33	0	99	29.64%	NO
VOTES= 333					Judge IN Ct Appeals D1 Baker
VOTE FOR 1					
161	73	0	234	70.27%	YES
64	35	0	99	29.73%	NO

11/6/2012

07:00:20

Precinct Summary Report

EMS

Perry County, IN
 2012 General Election
 Election Date: 11/6/2012
 03-TELL CITY 1

M- # OF Machine Ballots 297
 A- # OF Absentee Ballots 166
 P- # OF Provisional Ballots 0
 PUBLIC COUNT: 463
 REGISTERED VOTERS: 765 60.52%

PRECINCT STATUS: REPORTED

VOTES

M	A	P	TOTAL	%	
VOTES= 338					Judge IN Ct Appeals D5 Vaidik
					VOTE FOR 1
169	76	0	245	72.49%	YES
61	32	0	93	27.51%	NO

Straight Party Summary Information

Democratic Party	71
Libertarian Party	0
Republican Party	61

Jean M. Schultze, Clerk
Mary Kay Elder Democrat
OK *For P.L. 20*

11/6/2012

07:00:50

Precinct Summary Report

EMS

Perry County, IN
2012 General Election
Election Date: 11/6/2012
04-TELL CITY 2

M- # OF Machine Ballots 198
A- # OF Absentee Ballots 111
P- # OF Provisional Ballots 0
PUBLIC COUNT: 309
REGISTERED VOTERS: 570 54.21%

PRECINCT STATUS: REPORTED

INDIANA ELECTION DIVISION
2012 NOV 19 AM 11:26

VOTES

M	A	P	TOTAL	%	
VOTES= 303					
President And Vice President					
VOTE FOR 1					
109	64	0	173	57.10%	BARACK OBAMA (D)
80	44	0	124	40.92%	MITT ROMNEY (R)
3	2	0	5	1.65%	GARY JOHNSON (L)
1	0	0	1	0.33%	WRITE-IN
VOTES= 300					
United States Senator					
VOTE FOR 1					
120	69	0	189	63.00%	JOE DONNELLY (D)
62	37	0	99	33.00%	RICHARD E. MOURDOCK (R)
9	3	0	12	4.00%	ANDREW "ANDY" HORNING (L)
0	0	0	0	0.00%	WRITE-IN
VOTES= 300					
Governor And Lieutenant Gov					
VOTE FOR 1					
111	64	0	175	58.33%	JOHN R. GREGG (D)
73	43	0	116	38.67%	MIKE PENCE (R)
7	2	0	9	3.00%	RUPERT BONEHAM (L)
0	0	0	0	0.00%	WRITE-IN
VOTES= 283					
Attorney General					
VOTE FOR 1					
100	62	0	162	57.24%	KAY FLEMING (D)
79	42	0	121	42.76%	GREG ZOELLER (R)
VOTES= 291					
Superintendent of Public Instr					
VOTE FOR 1					
112	66	0	178	61.17%	GLENDA RITZ (D)
73	40	0	113	38.83%	TONY BENNETT (R)
VOTES= 296					
United States Rep District 8					
VOTE FOR 1					
109	65	0	174	58.78%	DAVE CROOKS (D)
73	40	0	113	38.18%	LARRY D. BUCSHON (R)
7	2	0	9	3.04%	BART GADAU (L)
0	0	0	0	0.00%	WRITE-IN
VOTES= 298					
State Representative District 74					
VOTE FOR 1					
94	64	0	158	53.02%	MICHAEL (MIKE) SCHRIEFER (D)
99	41	0	140	46.98%	LLOYD ARNOLD (R)
VOTES= 223					
Judge of 70th Circuit Court					
VOTE FOR 1					
151	72	0	223	100.00%	LUCY GOFFINET (D)
0	0	0	0	0.00%	NO CANDIDATE FILED (R)

Precinct Summary Report

Perry County, IN
 2012 General Election
 Election Date: 11/6/2012
 04-TELL CITY 2

M- # OF Machine Ballots 198
 A- # OF Absentee Ballots 111
 P- # OF Provisional Ballots 0
 PUBLIC COUNT: 309
 REGISTERED VOTERS: 570 54.21%

PRECINCT STATUS: REPORTED

----- VOTES -----

M	A	P	TOTAL	%	
VOTES= 222					County Recorder
VOTE FOR 1					
148	74	0	222	100.00%	MARY LEE SMITH (D)
0	0	0	0	0.00%	NO CANDIDATE FILED (R)
VOTES= 295					County Surveyor
VOTE FOR 1					
105	62	0	167	56.61%	ZACH DESPAIN (D)
84	44	0	128	43.39%	DAVID K. LYNCH (R)
VOTES= 292					County Commissioner District 1
VOTE FOR 1					
114	64	0	178	60.96%	WILLIAM (BILL) AMOS (D)
75	39	0	114	39.04%	BRIAN STEEN (R)
VOTES= 228					County Commissioner District 3
VOTE FOR 1					
150	78	0	228	100.00%	RANDY KLEAVING (D)
0	0	0	0	0.00%	NO CANDIDATE FILED (R)
VOTES= 801					County Council At-Large
VOTE FOR 3					
102	60	0	162	20.22%	RON CRAWFORD, SR. (D)
117	62	0	179	22.35%	STEVE GOODSON (D)
106	72	0	178	22.22%	DIANE GOFFINET RUDOLPH (D)
87	48	0	135	16.85%	BERNIE BOWER (R)
98	49	0	147	18.35%	PATRICK RICH (R)
VOTES= 434					Tell City School Board
VOTE FOR 2					
90	50	0	140	32.26%	RANDY COLE
100	62	0	162	37.33%	LARRY K. KLEEMAN
89	43	0	132	30.41%	RICK (COCKY) MAY
VOTES= 204					Justice IN Supreme Court David
VOTE FOR 1					
94	37	0	131	64.22%	YES
52	21	0	73	35.78%	NO
VOTES= 197					Justice IN Supreme Court Rucker
VOTE FOR 1					
97	38	0	135	68.53%	YES
44	18	0	62	31.47%	NO
VOTES= 200					Judge IN Ct Appeals D1 Baker
VOTE FOR 1					
101	43	0	144	72.00%	YES
41	15	0	56	28.00%	NO

Precinct Summary Report

Perry County, IN
2012 General Election
Election Date: 11/6/2012
04-TELL CITY 2

M- # OF Machine Ballots 198
A- # OF Absentee Ballots 111
P- # OF Provisional Ballots 0
PUBLIC COUNT: 309
REGISTERED VOTERS: 570

PRECINCT STATUS: REPORTED

54.21%

----- VOTES -----

M	A	P	TOTAL	%
VOTES= 197				
99	40	0	139	70.56%
42	16	0	58	29.44%

Judge IN Ct Appeals D5 Vaidik
VOTE FOR 1

YES
NO

Straight Party Summary Information

Democratic Party	72
Libertarian Party	1
Republican Party	34

Gian M. Schulthuse, Clerk
Mary Kay Elder Democrat
OKL W *LIBERTARIAN*

11/6/2012

07:01:04

Precinct Summary Report

EMS

Perry County, IN

2012 General Election

Election Date: 11/6/2012

05-TELL CITY 3

M- # OF Machine Ballots 221

A- # OF Absentee Ballots 119

P- # OF Provisional Ballots 0

PUBLIC COUNT: 340

REGISTERED VOTERS: 657 51.75%

PRECINCT STATUS: REPORTED

 INDIANA ELECTION DIVISION
 2012 NOV 19 AM 11:26

VOTES

M	A	P	TOTAL	%	
VOTES= 335					President And Vice President
					VOTE FOR 1
117	75	0	192	57.31%	BARACK OBAMA (D)
96	42	0	138	41.19%	MITT ROMNEY (R)
5	0	0	5	1.49%	GARY JOHNSON (L)
0	0	0	0	0.00%	WRITE-IN
VOTES= 327					United States Senator
					VOTE FOR 1
126	81	0	207	63.30%	JOE DONNELLY (D)
75	31	0	106	32.42%	RICHARD E. MOURDOCK (R)
9	5	0	14	4.28%	ANDREW "ANDY" HORNING (L)
0	0	0	0	0.00%	WRITE-IN
VOTES= 335					Governor And Lieutenant Gov
					VOTE FOR 1
130	79	0	209	62.39%	JOHN R. GREGG (D)
83	39	0	122	36.42%	MIKE PENCE (R)
3	1	0	4	1.19%	RUPERT BONEHAM (L)
0	0	0	0	0.00%	WRITE-IN
VOTES= 318					Attorney General
					VOTE FOR 1
116	77	0	193	60.69%	KAY FLEMING (D)
89	36	0	125	39.31%	GREG ZOELLER (R)
VOTES= 319					Superintendent of Public Instr
					VOTE FOR 1
126	81	0	207	64.89%	GLENDIA RITZ (D)
80	32	0	112	35.11%	TONY BENNETT (R)
VOTES= 323					United States Rep District 8
					VOTE FOR 1
113	77	0	190	58.82%	DAVE CROOKS (D)
88	34	0	122	37.77%	LARRY D. BUCSHON (R)
8	3	0	11	3.41%	BART GADAU (L)
0	0	0	0	0.00%	WRITE-IN
VOTES= 333					State Representative District 74
					VOTE FOR 1
101	75	0	176	52.85%	MICHAEL (MIKE) SCHRIEFER (D)
115	42	0	157	47.15%	LLOYD ARNOLD (R)
VOTES= 263					Judge of 70th Circuit Court
					VOTE FOR 1
170	93	0	263	100.00%	LUCY GOFFINET (D)
0	0	0	0	0.00%	NO CANDIDATE FILED (R)

11/6/2012

07:01:04

Precinct Summary Report

EMS

Perry County, IN
2012 General Election
Election Date: 11/6/2012
05-TELL CITY 3

M- # OF Machine Ballots 221
A- # OF Absentee Ballots 119
P- # OF Provisional Ballots 0
PUBLIC COUNT: 340
REGISTERED VOTERS: 657

PRECINCT STATUS: REPORTED

VOTES

M	A	P	TOTAL	%	
VOTES= 252					County Recorder
VOTE FOR 1					
162	90	0	252	100.00%	MARY LEE SMITH (D)
0	0	0	0	0.00%	NO CANDIDATE FILED (R)
VOTES= 326					County Surveyor
VOTE FOR 1					
122	80	0	202	61.96%	ZACH DESPAIN (D)
88	36	0	124	38.04%	DAVID K. LYNCH (R)
VOTES= 324					County Commissioner District 1
VOTE FOR 1					
113	76	0	189	58.33%	WILLIAM (BILL) AMOS (D)
96	39	0	135	41.67%	BRIAN STEEN (R)
VOTES= 253					County Commissioner District 3
VOTE FOR 1					
163	90	0	253	100.00%	RANDY KLEAVING (D)
0	0	0	0	0.00%	NO CANDIDATE FILED (R)
VOTES= 882					County Council At-Large
VOTE FOR 3					
120	76	0	196	22.22%	RON CRAWFORD, SR. (D)
119	74	0	193	21.88%	STEVE GOODSON (D)
116	79	0	195	22.11%	DIANE GOFFINET RUDOLPH (D)
100	44	0	144	16.33%	BERNIE BOWER (R)
108	46	0	154	17.46%	PATRICK RICH (R)
VOTES= 516					Tell City School Board
VOTE FOR 2					
129	62	0	191	37.02%	RANDY COLE
128	61	0	189	36.63%	LARRY K. KLEEMAN
83	53	0	136	26.36%	RICK (COCKY) MAY
VOTES= 249					Justice IN Supreme Court David
VOTE FOR 1					
117	50	0	167	67.07%	YES
54	28	0	82	32.93%	NO
VOTES= 240					Justice IN Supreme Court Rucker
VOTE FOR 1					
111	46	0	157	65.42%	YES
56	27	0	83	34.58%	NO
VOTES= 248					Judge IN Ct Appeals D1 Baker
VOTE FOR 1					
116	51	0	167	67.34%	YES
53	28	0	81	32.66%	NO

11/6/2012

07:01:04

Precinct Summary Report

EMS

Perry County, IN

2012 General Election

Election Date: 11/6/2012

05-TELL CITY 3

M- # OF Machine Ballots 221

A- # OF Absentee Ballots 119

P- # OF Provisional Ballots 0

PUBLIC COUNT: 340

REGISTERED VOTERS: 657 51.75%

PRECINCT STATUS: REPORTED

VOTES

M	A	P	TOTAL	%	
VOTES= 245					Judge IN Ct Appeals D5 Vaidik
					VOTE FOR 1
115	55	0	170	69.39%	YES
53	22	0	75	30.61%	NO

Straight Party Summary Information

Democratic Party	83
Libertarian Party	1
Republican Party	31

Jean M Schultze, Clerk
Mary Kay Elder Democrat
OKh REPUBLICAN

Precinct Summary Report

Perry County, IN
 2012 General Election
 Election Date: 11/6/2012
 06-TELL CITY 4

INDIANA ELECTION DIVISION
 2012 NOV 10 AM 11:26

M- # OF Machine Ballots 319
 A- # OF Absentee Ballots 188
 P- # OF Provisional Ballots 0
 PUBLIC COUNT: 507
 REGISTERED VOTERS: 708 71.61%

PRECINCT STATUS: REPORTED

----- VOTES -----

M	A	P	TOTAL	%	
VOTES= 497					President And Vice President
VOTE FOR 1					
143	93	0	236	47.48%	BARACK OBAMA (D)
164	90	0	254	51.11%	MITT ROMNEY (R)
5	2	0	7	1.41%	GARY JOHNSON (L)
0	0	0	0	0.00%	WRITE-IN
VOTES= 488					United States Senator
VOTE FOR 1					
184	98	0	282	57.79%	JOE DONNELLY (D)
105	81	0	186	38.11%	RICHARD E. MOURDOCK (R)
18	2	0	20	4.10%	ANDREW "ANDY" HORNING (L)
0	0	0	0	0.00%	WRITE-IN
VOTES= 499					Governor And Lieutenant Gov
VOTE FOR 1					
172	97	0	269	53.91%	JOHN R. GREGG (D)
134	83	0	217	43.49%	MIKE PENCE (R)
10	3	0	13	2.61%	RUPERT BONEHAM (L)
0	0	0	0	0.00%	WRITE-IN
VOTES= 481					Attorney General
VOTE FOR 1					
156	91	0	247	51.35%	KAY FLEMING (D)
144	90	0	234	48.65%	GREG ZOELLER (R)
VOTES= 484					Superintendent of Public Instr
VOTE FOR 1					
177	101	0	278	57.44%	GLENDIA RITZ (D)
127	79	0	206	42.56%	TONY BENNETT (R)
VOTES= 492					United States Rep District 8
VOTE FOR 1					
158	89	0	247	50.20%	DAVE CROOKS (D)
138	91	0	229	46.54%	LARRY D. BUCSHON (R)
13	3	0	16	3.25%	BART GADAU (L)
0	0	0	0	0.00%	WRITE-IN
VOTES= 491					State Representative District 74
VOTE FOR 1					
132	97	0	229	46.64%	MICHAEL (MIKE) SCHRIEFER (D)
177	85	0	262	53.36%	LLOYD ARNOLD (R)
VOTES= 391					Judge of 70th Circuit Court
VOTE FOR 1					
255	136	0	391	100.00%	LUCY GOFFINET (D)
0	0	0	0	0.00%	NO CANDIDATE FILED (R)

Precinct Summary Report

Perry County, IN
2012 General Election
Election Date: 11/6/2012
06-TELL CITY 4

M- # OF Machine Ballots 319
A- # OF Absentee Ballots 188
P- # OF Provisional Ballots 0
PUBLIC COUNT: 507
REGISTERED VOTERS: 708 71.61%

PRECINCT STATUS: REPORTED

----- VOTES -----

M	A	P	TOTAL	%	
VOTES= 380					County Recorder
VOTE FOR 1					
247	133	0	380	100.00%	MARY LEE SMITH (D)
0	0	0	0	0.00%	NO CANDIDATE FILED (R)
VOTES= 487					County Surveyor
VOTE FOR 1					
159	88	0	247	50.72%	ZACH DESPAIN (D)
148	92	0	240	49.28%	DAVID K. LYNCH (R)
VOTES= 486					County Commissioner District 1
VOTE FOR 1					
162	98	0	260	53.50%	WILLIAM (BILL) AMOS (D)
144	82	0	226	46.50%	BRIAN STEEN (R)
VOTES= 365					County Commissioner District 3
VOTE FOR 1					
238	127	0	365	100.00%	RANDY KLEAVING (D)
0	0	0	0	0.00%	NO CANDIDATE FILED (R)
VOTES= 1,329					County Council At-Large
VOTE FOR 3					
176	91	0	267	20.09%	RON CRAWFORD, SR. (D)
175	95	0	270	20.32%	STEVE GOODSON (D)
165	101	0	266	20.02%	DIANE GOFFINET RUDOLPH (D)
173	94	0	267	20.09%	BERNIE BOWER (R)
171	88	0	259	19.49%	PATRICK RICH (R)
VOTES= 810					Tell City School Board
VOTE FOR 2					
167	78	0	245	30.25%	RANDY COLE
198	111	0	309	38.15%	LARRY K. KLEEMAN
158	98	0	256	31.60%	RICK (COCKY) MAY
VOTES= 395					Justice IN Supreme Court David
VOTE FOR 1					
185	92	0	277	70.13%	YES
74	44	0	118	29.87%	NO
VOTES= 384					Justice IN Supreme Court Rucker
VOTE FOR 1					
182	96	0	278	72.40%	YES
74	32	0	106	27.60%	NO
VOTES= 383					Judge IN Ct Appeals D1 Baker
VOTE FOR 1					
188	93	0	281	73.37%	YES
69	33	0	102	26.63%	NO

11/6/2012

06:38:13

Precinct Summary Report

EMS

Perry County, IN

2012 General Election

Election Date: 11/6/2012

06-TELL CITY 4

M- # OF Machine Ballots 319
 A- # OF Absentee Ballots 188
 P- # OF Provisional Ballots 0
 PUBLIC COUNT: 507
 REGISTERED VOTERS: 708 71.61%

PRECINCT STATUS: REPORTED

VOTES

M	A	P	TOTAL	%	
VOTES= 388					Judge IN Ct Appeals D5 Vaidik
					VOTE FOR 1
192	99	0	291	75.00%	YES
63	34	0	97	25.00%	NO

Straight Party Summary Information

Democratic Party	95
Libertarian Party	0
Republican Party	47

Jean M. Schulthess, Clerk
Mary Kay Elder Democrat
DLH Republican

Precinct Summary Report

Perry County, IN
2012 General Election
Election Date: 11/6/2012
07-TELL CITY 5

M- # OF Machine Ballots 271
A- # OF Absentee Ballots 165
P- # OF Provisional Ballots 0
PUBLIC COUNT: 436
REGISTERED VOTERS: 823 52.98%

PRECINCT STATUS: REPORTED

INDIANA ELECTION DIVISION
2012 NOV 19 AM 11:26

----- VOTES -----

M	A	P	TOTAL	%	
VOTES= 429					President And Vice President
VOTE FOR 1					
160	98	0	258	60.14%	BARACK OBAMA (D)
98	64	0	162	37.76%	MITT ROMNEY (R)
6	2	0	8	1.86%	GARY JOHNSON (L)
1	0	0	1	0.23%	WRITE-IN
VOTES= 418					United States Senator
VOTE FOR 1					
171	107	0	278	66.51%	JOE DONNELLY (D)
78	51	0	129	30.86%	RICHARD E. MOURDOCK (R)
10	1	0	11	2.63%	ANDREW "ANDY" HORNING (L)
0	0	0	0	0.00%	WRITE-IN
VOTES= 421					Governor And Lieutenant Gov
VOTE FOR 1					
160	105	0	265	62.95%	JOHN R. GREGG (D)
95	56	0	151	35.87%	MIKE PENCE (R)
4	1	0	5	1.19%	RUPERT BONEHAM (L)
0	0	0	0	0.00%	WRITE-IN
VOTES= 407					Attorney General
VOTE FOR 1					
140	96	0	236	57.99%	KAY FLEMING (D)
110	61	0	171	42.01%	GREG ZOELLER (R)
VOTES= 408					Superintendent of Public Instr
VOTE FOR 1					
150	105	0	255	62.50%	GLENDIA RITZ (D)
100	53	0	153	37.50%	TONY BENNETT (R)
VOTES= 418					United States Rep District 8
VOTE FOR 1					
144	102	0	246	58.85%	DAVE CROOKS (D)
106	56	0	162	38.76%	LARRY D. BUCSHON (R)
7	3	0	10	2.39%	BART GADAU (L)
0	0	0	0	0.00%	WRITE-IN
VOTES= 424					State Representative District 74
VOTE FOR 1					
118	100	0	218	51.42%	MICHAEL (MIKE) SCHRIEFER (D)
145	61	0	206	48.58%	LLOYD ARNOLD (R)
VOTES= 328					Judge of 70th Circuit Court
VOTE FOR 1					
207	121	0	328	100.00%	LUCY GOFFINET (D)
0	0	0	0	0.00%	NO CANDIDATE FILED (R)

Precinct Summary Report

Perry County, IN
2012 General Election
Election Date: 11/6/2012
07-TELL CITY 5

M- # OF Machine Ballots 271
A- # OF Absentee Ballots 165
P- # OF Provisional Ballots 0
PUBLIC COUNT: 436
REGISTERED VOTERS: 823 52.98%

PRECINCT STATUS: REPORTED

----- VOTES -----

M	A	P	TOTAL	%	
VOTES= 321					County Recorder
VOTE FOR 1					
200	121	0	321	100.00%	MARY LEE SMITH (D)
0	0	0	0	0.00%	NO CANDIDATE FILED (R)
VOTES= 417					County Surveyor
VOTE FOR 1					
139	90	0	229	54.92%	ZACH DESPAIN (D)
117	71	0	188	45.08%	DAVID K. LYNCH (R)
VOTES= 417					County Commissioner District 1
VOTE FOR 1					
154	97	0	251	60.19%	WILLIAM (BILL) AMOS (D)
105	61	0	166	39.81%	BRIAN STEEN (R)
VOTES= 323					County Commissioner District 3
VOTE FOR 1					
202	121	0	323	100.00%	RANDY KLEAVING (D)
0	0	0	0	0.00%	NO CANDIDATE FILED (R)
VOTES= 1,145					County Council At-Large
VOTE FOR 3					
159	105	0	264	23.06%	RON CRAWFORD, SR. (D)
172	104	0	276	24.10%	STEVE GOODSON (D)
150	107	0	257	22.45%	DIANE GOFFINET RUDOLPH (D)
104	70	0	174	15.20%	BERNIE BOWER (R)
116	58	0	174	15.20%	PATRICK RICH (R)
VOTES= 658					Tell City School Board
VOTE FOR 2					
134	86	0	220	33.43%	RANDY COLE
148	104	0	252	38.30%	LARRY K. KLEEMAN
106	80	0	186	28.27%	RICK (COCKY) MAY
VOTES= 299					Justice IN Supreme Court David
VOTE FOR 1					
120	63	0	183	61.20%	YES
72	44	0	116	38.80%	NO
VOTES= 297					Justice IN Supreme Court Rucker
VOTE FOR 1					
122	67	0	189	63.64%	YES
70	38	0	108	36.36%	NO
VOTES= 298					Judge IN Ct Appeals D1 Baker
VOTE FOR 1					
123	65	0	188	63.09%	YES
71	39	0	110	36.91%	NO

11/6/2012

07:10:56

Precinct Summary Report

EMS

Perry County, IN
 2012 General Election
 Election Date: 11/6/2012
 07-TELL CITY 5

M- # OF Machine Ballots 271
 A- # OF Absentee Ballots 165
 P- # OF Provisional Ballots 0
 PUBLIC COUNT: 436
 REGISTERED VOTERS: 823 52.98%

PRECINCT STATUS: REPORTED

VOTES

M	A	P	TOTAL	%	
VOTES= 300					Judge IN Ct Appeals D5 Vaidik
					VOTE FOR 1
126	67	0	193	64.33%	YES
70	37	0	107	35.67%	NO

Straight Party Summary Information

Democratic Party	105
Libertarian Party	0
Republican Party	45

Jean M Schulthuse, Clerk
Mary Kay Elder Democrat
OK [Signature] REPUBLICAN

11/6/2012

07:11:35

Precinct Summary Report

EMS

Perry County, IN
2012 General Election
Election Date: 11/6/2012
08-TELL CITY 6

M- # OF Machine Ballots 261
A- # OF Absentee Ballots 130
P- # OF Provisional Ballots 0
PUBLIC COUNT: 391
REGISTERED VOTERS: 645 60.62%

PRECINCT STATUS: REPORTED

INDIANA ELECTION DIVISION
2012 NOV 19 AM 11:26

----- VOTES -----					
M	A	P	TOTAL	%	
VOTES= 378					President And Vice President
					VOTE FOR 1
163	91	0	254	67.20%	BARACK OBAMA (D)
86	35	0	121	32.01%	MITT ROMNEY (R)
3	0	0	3	0.79%	GARY JOHNSON (L)
0	0	0	0	0.00%	WRITE-IN
VOTES= 369					United States Senator
					VOTE FOR 1
174	90	0	264	71.54%	JOE DONNELLY (D)
65	30	0	95	25.75%	RICHARD E. MOURDOCK (R)
8	2	0	10	2.71%	ANDREW "ANDY" HORNING (L)
0	0	0	0	0.00%	WRITE-IN
VOTES= 371					Governor And Lieutenant Gov
					VOTE FOR 1
154	85	0	239	64.42%	JOHN R. GREGG (D)
91	35	0	126	33.96%	MIKE PENCE (R)
6	0	0	6	1.62%	RUPERT BONEHAM (L)
0	0	0	0	0.00%	WRITE-IN
VOTES= 362					Attorney General
					VOTE FOR 1
151	84	0	235	64.92%	KAY FLEMING (D)
93	34	0	127	35.08%	GREG ZOELLER (R)
VOTES= 362					Superintendent of Public Instr
					VOTE FOR 1
159	89	0	248	68.51%	GLENDA RITZ (D)
82	32	0	114	31.49%	TONY BENNETT (R)
VOTES= 369					United States Rep District 8
					VOTE FOR 1
150	84	0	234	63.41%	DAVE CROOKS (D)
88	36	0	124	33.60%	LARRY D. BUCSHON (R)
10	1	0	11	2.98%	BART GADAU (L)
0	0	0	0	0.00%	WRITE-IN
VOTES= 375					State Representative District 74
					VOTE FOR 1
127	80	0	207	55.20%	MICHAEL (MIKE) SCHRIEFER (D)
126	42	0	168	44.80%	LLOYD ARNOLD (R)
VOTES= 310					Judge of 70th Circuit Court
					VOTE FOR 1
212	98	0	310	100.00%	LUCY GOFFINET (D)
0	0	0	0	0.00%	NO CANDIDATE FILED (R)

Precinct Summary Report

Perry County, IN
2012 General Election
Election Date: 11/6/2012
08-TELL CITY 6

M- # OF Machine Ballots 261
A- # OF Absentee Ballots 130
P- # OF Provisional Ballots 0
PUBLIC COUNT: 391
REGISTERED VOTERS: 645 60.62%

PRECINCT STATUS: REPORTED

----- VOTES -----

M	A	P	TOTAL	%	
VOTES= 299					County Recorder
VOTE FOR 1					
201	98	0	299	100.00%	MARY LEE SMITH (D)
0	0	0	0	0.00%	NO CANDIDATE FILED (R)
VOTES= 374					County Surveyor
VOTE FOR 1					
146	84	0	230	61.50%	ZACH DESPAIN (D)
104	40	0	144	38.50%	DAVID K. LYNCH (R)
VOTES= 370					County Commissioner District 1
VOTE FOR 1					
164	85	0	249	67.30%	WILLIAM (BILL) AMOS (D)
84	37	0	121	32.70%	BRIAN STEEN (R)
VOTES= 302					County Commissioner District 3
VOTE FOR 1					
206	96	0	302	100.00%	RANDY KLEAVING (D)
0	0	0	0	0.00%	NO CANDIDATE FILED (R)
VOTES= 1,047					County Council At-Large
VOTE FOR 3					
167	93	0	260	24.83%	RON CRAWFORD, SR. (D)
170	92	0	262	25.02%	STEVE GOODSON (D)
158	83	0	241	23.02%	DIANE GOFFINET RUDOLPH (D)
97	45	0	142	13.56%	BERNIE BOWER (R)
102	40	0	142	13.56%	PATRICK RICH (R)
VOTES= 562					Tell City School Board
VOTE FOR 2					
124	52	0	176	31.32%	RANDY COLE
143	79	0	222	39.50%	LARRY K. KLEEMAN
105	59	0	164	29.18%	RICK (COCKY) MAY
VOTES= 268					Justice IN Supreme Court David
VOTE FOR 1					
139	50	0	189	70.52%	YES
49	30	0	79	29.48%	NO
VOTES= 262					Justice IN Supreme Court Rucker
VOTE FOR 1					
140	48	0	188	71.76%	YES
45	29	0	74	28.24%	NO
VOTES= 265					Judge IN Ct Appeals D1 Baker
VOTE FOR 1					
145	50	0	195	73.58%	YES
43	27	0	70	26.42%	NO

Precinct Summary Report

Perry County, IN
 2012 General Election
 Election Date: 11/6/2012
 08-TELL CITY 6

M- # OF Machine Ballots	261	
A- # OF Absentee Ballots	130	PRECINCT STATUS: REPORTED
P- # OF Provisional Ballots	0	
PUBLIC COUNT:	391	
REGISTERED VOTERS:	645	60.62%

----- VOTES -----

M	A	P	TOTAL	%	
VOTES= 269					Judge IN Ct Appeals D5 Vaidik
					VOTE FOR 1
145	53	0	198	73.61%	YES
44	27	0	71	26.39%	NO

Straight Party Summary Information

Democratic Party	110
Libertarian Party	0
Republican Party	25

Jean M Schulhouse, Clerk
Mary Kay Elder Democrat
[Signature] Republican

11/6/2012

07:12:02

Precinct Summary Report

EMS

Perry County, IN

2012 General Election

Election Date: 11/6/2012

09-TELL CITY 7

M- # OF Machine Ballots 277

A- # OF Absentee Ballots 119

P- # OF Provisional Ballots 0

PUBLIC COUNT: 396

REGISTERED VOTERS: 673 58.84%

PRECINCT STATUS: REPORTED

 INDIANA ELECTION DIVISION
 2012 NOV 19 AM 11:25

VOTES

M	A	P	TOTAL	%	
VOTES= 384					President And Vice President
					VOTE FOR 1
165	87	0	252	65.63%	BARACK OBAMA (D)
100	26	0	126	32.81%	MITT ROMNEY (R)
5	1	0	6	1.56%	GARY JOHNSON (L)
0	0	0	0	0.00%	WRITE-IN
VOTES= 374					United States Senator
					VOTE FOR 1
166	84	0	250	66.84%	JOE DONNELLY (D)
77	25	0	102	27.27%	RICHARD E. MOURDOCK (R)
15	6	0	21	5.61%	ANDREW "ANDY" HORNING (L)
1	0	0	1	0.27%	WRITE-IN
VOTES= 383					Governor And Lieutenant Gov
					VOTE FOR 1
170	80	0	250	65.27%	JOHN R. GREGG (D)
92	32	0	124	32.38%	MIKE PENCE (R)
6	3	0	9	2.35%	RUPERT BONEHAM (L)
0	0	0	0	0.00%	WRITE-IN
VOTES= 362					Attorney General
					VOTE FOR 1
148	80	0	228	62.98%	KAY FLEMING (D)
102	32	0	134	37.02%	GREG ZOELLER (R)
VOTES= 365					Superintendent of Public Instr
					VOTE FOR 1
161	83	0	244	66.85%	GLENDIA RITZ (D)
92	29	0	121	33.15%	TONY BENNETT (R)
VOTES= 372					United States Rep District 8
					VOTE FOR 1
158	82	0	240	64.52%	DAVE CROOKS (D)
92	28	0	120	32.26%	LARRY D. BUCSHON (R)
9	3	0	12	3.23%	BART GADAU (L)
0	0	0	0	0.00%	WRITE-IN
VOTES= 381					State Representative District 74
					VOTE FOR 1
137	77	0	214	56.17%	MICHAEL (MIKE) SCHRIEFER (D)
131	36	0	167	43.83%	LLOYD ARNOLD (R)
VOTES= 312					Judge of 70th Circuit Court
					VOTE FOR 1
216	96	0	312	100.00%	LUCY GOFFINET (D)
0	0	0	0	0.00%	NO CANDIDATE FILED (R)

11/6/2012

07:12:02

Precinct Summary Report

EMS

Perry County, IN

2012 General Election

Election Date: 11/6/2012

09-TELL CITY 7

M- # OF Machine Ballots 277
 A- # OF Absentee Ballots 119
 P- # OF Provisional Ballots 0
 PUBLIC COUNT: 396
 REGISTERED VOTERS: 673 58.84%

PRECINCT STATUS: REPORTED

VOTES

M	A	P	TOTAL	%
VOTES= 301				
206	95	0	301	100.00%
0	0	0	0	0.00%
VOTES= 377				
148	77	0	225	59.68%
114	38	0	152	40.32%
VOTES= 374				
164	78	0	242	64.71%
95	37	0	132	35.29%
VOTES= 306				
212	94	0	306	100.00%
0	0	0	0	0.00%
VOTES= 1,057				
173	71	0	244	23.08%
172	79	0	251	23.75%
173	89	0	262	24.79%
106	39	0	145	13.72%
115	40	0	155	14.66%
VOTES= 545				
142	52	0	194	35.60%
143	65	0	208	38.17%
91	52	0	143	26.24%
VOTES= 269				
147	52	0	199	73.98%
50	20	0	70	26.02%
VOTES= 260				
147	53	0	200	76.92%
45	15	0	60	23.08%
VOTES= 262				
150	54	0	204	77.86%
44	14	0	58	22.14%

County Recorder

VOTE FOR 1

MARY LEE SMITH (D)

NO CANDIDATE FILED (R)

County Surveyor

VOTE FOR 1

ZACH DESPAIN (D)

DAVID K. LYNCH (R)

County Commissioner District 1

VOTE FOR 1

WILLIAM (BILL) AMOS (D)

BRIAN STEEN (R)

County Commissioner District 3

VOTE FOR 1

RANDY KLEAVING (D)

NO CANDIDATE FILED (R)

County Council At-Large

VOTE FOR 3

RON CRAWFORD, SR. (D)

STEVE GOODSON (D)

DIANE GOFFINET RUDOLPH (D)

BERNIE BOWER (R)

PATRICK RICH (R)

Tell City School Board

VOTE FOR 2

RANDY COLE

LARRY K. KLEEMAN

RICK (COCKY) MAY

Justice IN Supreme Court David

VOTE FOR 1

YES

NO

Justice IN Supreme Court Rucker

VOTE FOR 1

YES

NO

Judge IN Ct Appeals D1 Baker

VOTE FOR 1

YES

NO

11/6/2012

07:12:03

Precinct Summary Report

EMS

Perry County, IN
2012 General Election
Election Date: 11/6/2012
09-TELL CITY 7

M- # OF Machine Ballots 277
A- # OF Absentee Ballots 119
P- # OF Provisional Ballots 0
PUBLIC COUNT: 396
REGISTERED VOTERS: 673 58.84%

PRECINCT STATUS: REPORTED

VOTES

M	A	P	TOTAL	%	
					Judge IN Ct Appeals D5 Vaidik
					VOTE FOR 1
151	50	0	201	75.85%	YES
46	18	0	64	24.15%	NO

Straight Party Summary Information

Democratic Party	125
Libertarian Party	1
Republican Party	35

Jean M. Schultze, Clerk
Mary Kay Elder Democrat
DKH Republican

11/6/2012

06:37:50

Precinct Summary Report

EMS

Perry County, IN

2012 General Election

Election Date: 11/6/2012

10-TELL CITY 8

M- # OF Machine Ballots 224

A- # OF Absentee Ballots 195

P- # OF Provisional Ballots 0

PUBLIC COUNT: 419

REGISTERED VOTERS: 717 58.44%

PRECINCT STATUS: REPORTED

 INDIANA ELECTION DIVISION
 2012 NOV 19 AM 11:26

VOTES

M	A	P	TOTAL	%	
VOTES= 411					President And Vice President
					VOTE FOR 1
115	132	0	247	60.10%	BARACK OBAMA (D)
96	61	0	157	38.20%	MITT ROMNEY (R)
6	1	0	7	1.70%	GARY JOHNSON (L)
0	0	0	0	0.00%	WRITE-IN
VOTES= 407					United States Senator
					VOTE FOR 1
135	133	0	268	65.85%	JOE DONNELLY (D)
72	51	0	123	30.22%	RICHARD E. MOURDOCK (R)
13	3	0	16	3.93%	ANDREW "ANDY" HORNING (L)
0	0	0	0	0.00%	WRITE-IN
VOTES= 405					Governor And Lieutenant Gov
					VOTE FOR 1
117	122	0	239	59.01%	JOHN R. GREGG (D)
95	66	0	161	39.75%	MIKE PENCE (R)
4	1	0	5	1.23%	RUPERT BONEHAM (L)
0	0	0	0	0.00%	WRITE-IN
VOTES= 388					Attorney General
					VOTE FOR 1
107	113	0	220	56.70%	KAY FLEMING (D)
103	65	0	168	43.30%	GREG ZOELLER (R)
VOTES= 389					Superintendent of Public Instr
					VOTE FOR 1
120	124	0	244	62.72%	GLENDA RITZ (D)
90	55	0	145	37.28%	TONY BENNETT (R)
VOTES= 400					United States Rep District 8
					VOTE FOR 1
114	123	0	237	59.25%	DAVE CROOKS (D)
88	62	0	150	37.50%	LARRY D. BUCSHON (R)
12	1	0	13	3.25%	BART GADAU (L)
0	0	0	0	0.00%	WRITE-IN
VOTES= 403					State Representative District 74
					VOTE FOR 1
90	118	0	208	51.61%	MICHAEL (MIKE) SCHRIEFER (D)
125	70	0	195	48.39%	LLOYD ARNOLD (R)
VOTES= 337					Judge of 70th Circuit Court
					VOTE FOR 1
180	157	0	337	100.00%	LUCY GOFFINET (D)
0	0	0	0	0.00%	NO CANDIDATE FILED (R)

11/6/2012

06:37:51

Precinct Summary Report

EMS

Perry County, IN

2012 General Election

Election Date: 11/6/2012

10-TELL CITY 8

M- # OF Machine Ballots 224
 A- # OF Absentee Ballots 195
 P- # OF Provisional Ballots 0
 PUBLIC COUNT: 419
 REGISTERED VOTERS: 717 58.44%

PRECINCT STATUS: REPORTED

VOTES

M	A	P	TOTAL	%	
VOTES= 316					County Recorder
VOTE FOR 1					
168	148	0	316	100.00%	MARY LEE SMITH (D)
0	0	0	0	0.00%	NO CANDIDATE FILED (R)
VOTES= 405					County Surveyor
VOTE FOR 1					
135	122	0	257	63.46%	ZACH DESPAIN (D)
81	67	0	148	36.54%	DAVID K. LYNCH (R)
VOTES= 402					County Commissioner District 1
VOTE FOR 1					
117	132	0	249	61.94%	WILLIAM (BILL) AMOS (D)
97	56	0	153	38.06%	BRIAN STEEN (R)
VOTES= 310					County Commissioner District 3
VOTE FOR 1					
164	146	0	310	100.00%	RANDY KLEAVING (D)
0	0	0	0	0.00%	NO CANDIDATE FILED (R)
VOTES= 1,106					County Council At-Large
VOTE FOR 3					
114	128	0	242	21.88%	RON CRAWFORD, SR. (D)
130	125	0	255	23.06%	STEVE GOODSON (D)
131	135	0	266	24.05%	DIANE GOFFINET RUDOLPH (D)
96	71	0	167	15.10%	BERNIE BOWER (R)
107	69	0	176	15.91%	PATRICK RICH (R)
VOTES= 607					Tell City School Board
VOTE FOR 2					
114	79	0	193	31.80%	RANDY COLE
145	101	0	246	40.53%	LARRY K. KLEEMAN
85	83	0	168	27.68%	RICK (COCKY) MAY
VOTES= 293					Justice IN Supreme Court David
VOTE FOR 1					
132	67	0	199	67.92%	YES
51	43	0	94	32.08%	NO
VOTES= 290					Justice IN Supreme Court Rucker
VOTE FOR 1					
127	80	0	207	71.38%	YES
51	32	0	83	28.62%	NO
VOTES= 290					Judge IN Ct Appeals D1 Baker
VOTE FOR 1					
130	76	0	206	71.03%	YES
49	35	0	84	28.97%	NO

11/6/2012

06:37:51

Precinct Summary Report

EMS

Perry County, IN

2012 General Election

Election Date: 11/6/2012

10-TELL CITY 8

M- # OF Machine Ballots 224

A- # OF Absentee Ballots 195

P- # OF Provisional Ballots 0

PUBLIC COUNT: 419

REGISTERED VOTERS: 717 58.44%

PRECINCT STATUS: REPORTED

VOTES

M	A	P	TOTAL	%	
VOTES= 293					Judge IN Ct Appeals D5 Vaidik
					VOTE FOR 1
136	81	0	217	74.06%	YES
44	32	0	76	25.94%	NO

Straight Party Summary Information

Democratic Party	114
Libertarian Party	0
Republican Party	36

Jean M Schulthuse, Clerk
 Mary Kay Elder Democrat
 [Signature] Republican

11/6/2012

06:33:13

Precinct Summary Report

EMS

Perry County, IN

2012 General Election

Election Date: 11/6/2012

13-TROY

M- # OF Machine Ballots 128

A- # OF Absentee Ballots 23

P- # OF Provisional Ballots 0

PUBLIC COUNT: 151

REGISTERED VOTERS: 237 63.71%

PRECINCT STATUS: REPORTED

 INDIANA ELECTION DIVISION
 2012 NOV 19 AM 11:27

VOTES

M	A	P	TOTAL	%	
VOTES= 150					President And Vice President
					VOTE FOR 1
77	12	0	89	59.33%	BARACK OBAMA (D)
46	11	0	57	38.00%	MITT ROMNEY (R)
4	0	0	4	2.67%	GARY JOHNSON (L)
0	0	0	0	0.00%	WRITE-IN
VOTES= 144					United States Senator
					VOTE FOR 1
79	11	0	90	62.50%	JOE DONNELLY (D)
40	9	0	49	34.03%	RICHARD E. MOURDOCK (R)
4	1	0	5	3.47%	ANDREW "ANDY" HORNING (L)
0	0	0	0	0.00%	WRITE-IN
VOTES= 147					Governor And Lieutenant Gov
					VOTE FOR 1
73	13	0	86	58.50%	JOHN R. GREGG (D)
48	10	0	58	39.46%	MIKE PENCE (R)
3	0	0	3	2.04%	RUPERT BONEHAM (L)
0	0	0	0	0.00%	WRITE-IN
VOTES= 143					Attorney General
					VOTE FOR 1
70	13	0	83	58.04%	KAY FLEMING (D)
51	9	0	60	41.96%	GREG ZOELLER (R)
VOTES= 144					Superintendent of Public Instr
					VOTE FOR 1
78	12	0	90	62.50%	GLENDA RITZ (D)
44	10	0	54	37.50%	TONY BENNETT (R)
VOTES= 144					United States Rep District 8
					VOTE FOR 1
76	12	0	88	61.11%	DAVE CROOKS (D)
42	9	0	51	35.42%	LARRY D. BUCSHON (R)
5	0	0	5	3.47%	BART GADAU (L)
0	0	0	0	0.00%	WRITE-IN
VOTES= 147					State Representative District 74
					VOTE FOR 1
69	12	0	81	55.10%	MICHAEL (MIKE) SCHRIEFER (D)
56	10	0	66	44.90%	LLOYD ARNOLD (R)
VOTES= 121					Judge of 70th Circuit Court
					VOTE FOR 1
102	19	0	121	100.00%	LUCY GOFFINET (D)
0	0	0	0	0.00%	NO CANDIDATE FILED (R)

11/6/2012

06:33:13

Precinct Summary Report

EMS

Perry County, IN
2012 General Election
Election Date: 11/6/2012
13-TROY

M- # OF Machine Ballots 128
A- # OF Absentee Ballots 23
P- # OF Provisional Ballots 0
PUBLIC COUNT: 151
REGISTERED VOTERS: 237 63.71%

PRECINCT STATUS: REPORTED

VOTES

M	A	P	TOTAL	%	
VOTES= 115					County Recorder
VOTE FOR 1					
97	18	0	115	100.00%	MARY LEE SMITH (D)
0	0	0	0	0.00%	NO CANDIDATE FILED (R)
VOTES= 147					County Surveyor
VOTE FOR 1					
77	9	0	86	58.50%	ZACH DESPAIN (D)
48	13	0	61	41.50%	DAVID K. LYNCH (R)
VOTES= 146					County Commissioner District 1
VOTE FOR 1					
71	10	0	81	55.48%	WILLIAM (BILL) AMOS (D)
53	12	0	65	44.52%	BRIAN STEEN (R)
VOTES= 115					County Commissioner District 3
VOTE FOR 1					
96	19	0	115	100.00%	RANDY KLEAVING (D)
0	0	0	0	0.00%	NO CANDIDATE FILED (R)
VOTES= 404					County Council At-Large
VOTE FOR 3					
91	15	0	106	26.24%	RON CRAWFORD, SR. (D)
79	14	0	93	23.02%	STEVE GOODSON (D)
78	11	0	89	22.03%	DIANE GOFFINET RUDOLPH (D)
46	9	0	55	13.61%	BERNIE BOWER (R)
50	11	0	61	15.10%	PATRICK RICH (R)
VOTES= 227					Tell City School Board
VOTE FOR 2					
69	14	0	83	36.56%	RANDY COLE
73	9	0	82	36.12%	LARRY K. KLEEMAN
54	8	0	62	27.31%	RICK (COCKY) MAY
VOTES= 114					Justice IN Supreme Court David
VOTE FOR 1					
63	9	0	72	63.16%	YES
35	7	0	42	36.84%	NO
VOTES= 110					Justice IN Supreme Court Rucker
VOTE FOR 1					
64	7	0	71	64.55%	YES
31	8	0	39	35.45%	NO
VOTES= 115					Judge IN Ct Appeals D1 Baker
VOTE FOR 1					
69	7	0	76	66.09%	YES
31	8	0	39	33.91%	NO

11/6/2012

06:33:13

Precinct Summary Report

EMS

Perry County, IN
 2012 General Election
 Election Date: 11/6/2012
 13-TROY

M- # OF Machine Ballots 128
 A- # OF Absentee Ballots 23
 P- # OF Provisional Ballots 0
 PUBLIC COUNT: 151
 REGISTERED VOTERS: 237 63.71%

PRECINCT STATUS: REPORTED

VOTES

M	A	P	TOTAL	%	
VOTES= 117					Judge IN Ct Appeals D5 Vaidik
					VOTE FOR 1
70	8	0	78	66.67%	YES
31	8	0	39	33.33%	NO

Straight Party Summary Information

Democratic Party	51
Libertarian Party	0
Republican Party	17

Jean M Schultze, Clerk
Mary Kay Elder Democrat
IR [Signature] Republican

Precinct Summary Report

EMS

Perry County, IN
 2012 General Election
 Election Date: 11/6/2012
 11-TROY TOWNSHIP 1

M- # OF Machine Ballots 500
 A- # OF Absentee Ballots 343
 P- # OF Provisional Ballots 0
 PUBLIC COUNT: 843
 REGISTERED VOTERS: 1167 72.24%

PRECINCT STATUS: REPORTED

2012 NOV 19 AM 11:27

INDIANA ELECTION DIVISION

----- VOTES -----					
M	A	P	TOTAL	%	
VOTES= 829					President And Vice President
					VOTE FOR 1
276	209	0	485	58.50%	BARACK OBAMA (D)
210	126	0	336	40.53%	MITT ROMNEY (R)
6	1	0	7	0.84%	GARY JOHNSON (L)
1	0	0	1	0.12%	WRITE-IN
VOTES= 818					United States Senator
					VOTE FOR 1
327	215	0	542	66.26%	JOE DONNELLY (D)
144	101	0	245	29.95%	RICHARD E. MOURDOCK (R)
20	11	0	31	3.79%	ANDREW "ANDY" HORNING (L)
0	0	0	0	0.00%	WRITE-IN
VOTES= 825					Governor And Lieutenant Gov
					VOTE FOR 1
293	221	0	514	62.30%	JOHN R. GREGG (D)
186	114	0	300	36.36%	MIKE PENCE (R)
10	1	0	11	1.33%	RUPERT BONEHAM (L)
0	0	0	0	0.00%	WRITE-IN
VOTES= 789					Attorney General
					VOTE FOR 1
235	193	0	428	54.25%	KAY FLEMING (D)
228	133	0	361	45.75%	GREG ZOELLER (R)
VOTES= 805					Superintendent of Public Instr
					VOTE FOR 1
293	210	0	503	62.48%	GLENDIA RITZ (D)
187	115	0	302	37.52%	TONY BENNETT (R)
VOTES= 818					United States Rep District 8
					VOTE FOR 1
277	206	0	483	59.05%	DAVE CROOKS (D)
196	117	0	313	38.26%	LARRY D. BUCSHON (R)
14	7	0	21	2.57%	BART GADAU (L)
0	1	0	1	0.12%	WRITE-IN
VOTES= 818					State Representative District 74
					VOTE FOR 1
222	187	0	409	50.00%	MICHAEL (MIKE) SCHRIEFER (D)
268	141	0	409	50.00%	LLOYD ARNOLD (R)
VOTES= 661					Judge of 70th Circuit Court
					VOTE FOR 1
401	260	0	661	100.00%	LUCY GOFFINET (D)
0	0	0	0	0.00%	NO CANDIDATE FILED (R)

Precinct Summary Report

Perry County, IN
 2012 General Election
 Election Date: 11/6/2012
 11-TROY TOWNSHIP 1

M- # OF Machine Ballots 500
 A- # OF Absentee Ballots 343
 P- # OF Provisional Ballots 0
 PUBLIC COUNT: 843
 REGISTERED VOTERS: 1167 72.24%

PRECINCT STATUS: REPORTED

----- VOTES -----

M	A	P	TOTAL	%	
VOTES= 642					County Recorder
					VOTE FOR 1
388	254	0	642	100.00%	MARY LEE SMITH (D)
0	0	0	0	0.00%	NO CANDIDATE FILED (R)
VOTES= 811					County Surveyor
					VOTE FOR 1
270	186	0	456	56.23%	ZACH DESPAIN (D)
211	144	0	355	43.77%	DAVID K. LYNCH (R)
VOTES= 813					County Commissioner District 1
					VOTE FOR 1
288	202	0	490	60.27%	WILLIAM (BILL) AMOS (D)
192	131	0	323	39.73%	BRIAN STEEN (R)
VOTES= 640					County Commissioner District 3
					VOTE FOR 1
396	244	0	640	100.00%	RANDY KLEAVING (D)
0	0	0	0	0.00%	NO CANDIDATE FILED (R)
VOTES= 2,233					County Council At-Large
					VOTE FOR 3
283	182	0	465	20.82%	RON CRAWFORD, SR. (D)
293	193	0	486	21.76%	STEVE GOODSON (D)
276	196	0	472	21.14%	DIANE GOFFINET RUDOLPH (D)
255	167	0	422	18.90%	BERNIE BOWER (R)
245	143	0	388	17.38%	PATRICK RICH (R)
VOTES= 1,379					Tell City School Board
					VOTE FOR 2
295	162	0	457	33.14%	RANDY COLE
313	205	0	518	37.56%	LARRY K. KLEEMAN
231	173	0	404	29.30%	RICK (COCKY) MAY
VOTES= 653					Justice IN Supreme Court David
					VOTE FOR 1
293	159	0	452	69.22%	YES
116	85	0	201	30.78%	NO
VOTES= 637					Justice IN Supreme Court Rucker
					VOTE FOR 1
281	153	0	434	68.13%	YES
120	83	0	203	31.87%	NO
VOTES= 652					Judge IN Ct Appeals D1 Baker
					VOTE FOR 1
296	164	0	460	70.55%	YES
113	79	0	192	29.45%	NO

Precinct Summary Report

EMS

Perry County, IN
 2012 General Election
 Election Date: 11/6/2012
 11-TROY TOWNSHIP 1

M- # OF Machine Ballots 500
 A- # OF Absentee Ballots 343
 P- # OF Provisional Ballots 0
 PUBLIC COUNT: 843
 REGISTERED VOTERS: 1167 72.24%

PRECINCT STATUS: REPORTED

----- VOTES -----

M	A	P	TOTAL	%	
VOTES= 649					Judge IN Ct Appeals D5 Vaidik
					VOTE FOR 1
302	170	0	472	72.73%	YES
105	72	0	177	27.27%	NO

Straight Party Summary Information

Democratic Party	157
Libertarian Party	0
Republican Party	66

Jean M Schultze, Clerk
 Mary Kay Elder, Democrat
 REPUBLICAN

11/6/2012

06:56:58

Precinct Summary Report

EMS

Perry County, IN

2012 General Election

Election Date: 11/6/2012

12-TROY TOWNSHIP 2

M- # OF Machine Ballots 310
 A- # OF Absentee Ballots 151
 P- # OF Provisional Ballots 0
 PUBLIC COUNT: 461
 REGISTERED VOTERS: 812 56.77%

PRECINCT STATUS: REPORT

2012 NOV 19 AM 11:27
 INDIANA ELECTION DIVISION

VOTES

M	A	P	TOTAL	%	
VOTES= 456					President And Vice President
VOTE FOR 1					
178	82	0	260	57.02%	BARACK OBAMA (D)
124	67	0	191	41.89%	MITT ROMNEY (R)
4	0	0	4	0.88%	GARY JOHNSON (L)
0	1	0	1	0.22%	WRITE-IN
VOTES= 443					United States Senator
VOTE FOR 1					
193	90	0	283	63.88%	JOE DONNELLY (D)
88	54	0	142	32.05%	RICHARD E. MOURDOCK (R)
16	2	0	18	4.06%	ANDREW "ANDY" HORNING (L)
0	0	0	0	0.00%	WRITE-IN
VOTES= 444					Governor And Lieutenant Gov
VOTE FOR 1					
191	88	0	279	62.84%	JOHN R. GREGG (D)
103	57	0	160	36.04%	MIKE PENCE (R)
3	2	0	5	1.13%	RUPERT BONEHAM (L)
0	0	0	0	0.00%	WRITE-IN
VOTES= 432					Attorney General
VOTE FOR 1					
159	81	0	240	55.56%	KAY FLEMING (D)
129	63	0	192	44.44%	GREG ZOELLER (R)
VOTES= 434					Superintendent of Public Instr
VOTE FOR 1					
185	92	0	277	63.82%	GLENDIA RITZ (D)
106	51	0	157	36.18%	TONY BENNETT (R)
VOTES= 438					United States Rep District 8
VOTE FOR 1					
164	85	0	249	56.85%	DAVE CROOKS (D)
122	62	0	184	42.01%	LARRY D. BUCSHON (R)
5	0	0	5	1.14%	BART GADAU (L)
0	0	0	0	0.00%	WRITE-IN
VOTES= 446					State Representative District 74
VOTE FOR 1					
149	78	0	227	50.90%	MICHAEL (MIKE) SCHRIEFER (D)
151	68	0	219	49.10%	LLOYD ARNOLD (R)
VOTES= 367					Judge of 70th Circuit Court
VOTE FOR 1					
251	116	0	367	100.00%	LUCY GOFFINET (D)
0	0	0	0	0.00%	NO CANDIDATE FILED (R)

Precinct Summary Report

Perry County, IN
 2012 General Election
 Election Date: 11/6/2012
 12-TROY TOWNSHIP 2

M- # OF Machine Ballots 310
 A- # OF Absentee Ballots 151
 P- # OF Provisional Ballots 0
 PUBLIC COUNT: 461
 REGISTERED VOTERS: 812 56.77%

PRECINCT STATUS: REPORTED

-----VOTES-----

M	A	P	TOTAL	%	
VOTES= 357					County Recorder
VOTE FOR 1					
245	112	0	357	100.00%	MARY LEE SMITH (D)
0	0	0	0	0.00%	NO CANDIDATE FILED (R)
VOTES= 448					County Surveyor
VOTE FOR 1					
173	84	0	257	57.37%	ZACH DESPAIN (D)
129	62	0	191	42.63%	DAVID K. LYNCH (R)
VOTES= 447					County Commissioner District 1
VOTE FOR 1					
169	88	0	257	57.49%	WILLIAM (BILL) AMOS (D)
132	58	0	190	42.51%	BRIAN STEEN (R)
VOTES= 361					County Commissioner District 3
VOTE FOR 1					
249	112	0	361	100.00%	RANDY KLEAVING (D)
0	0	0	0	0.00%	NO CANDIDATE FILED (R)
VOTES= 1,205					County Council At-Large
VOTE FOR 3					
168	84	0	252	20.91%	RON CRAWFORD, SR. (D)
192	80	0	272	22.57%	STEVE GOODSON (D)
179	96	0	275	22.82%	DIANE GOFFINET RUDOLPH (D)
133	64	0	197	16.35%	BERNIE BOWER (R)
146	63	0	209	17.34%	PATRICK RICH (R)
VOTES= 701					Tell City School Board
VOTE FOR 2					
173	67	0	240	34.24%	RANDY COLE
196	81	0	277	39.51%	LARRY K. KLEEMAN
121	63	0	184	26.25%	RICK (COCKY) MAY
VOTES= 349					Justice IN Supreme Court David
VOTE FOR 1					
156	62	0	218	62.46%	YES
87	44	0	131	37.54%	NO
VOTES= 345					Justice IN Supreme Court Rucker
VOTE FOR 1					
159	65	0	224	64.93%	YES
81	40	0	121	35.07%	NO
VOTES= 348					Judge IN Ct Appeals D1 Baker
VOTE FOR 1					
164	63	0	227	65.23%	YES
78	43	0	121	34.77%	NO

Precinct Summary Report

Perry County, IN
2012 General Election
Election Date: 11/6/2012
12-TROY TOWNSHIP 2

M- # OF Machine Ballots 310
A- # OF Absentee Ballots 151
P- # OF Provisional Ballots 0
PUBLIC COUNT: 461
REGISTERED VOTERS: 812 56.77%

PRECINCT STATUS: REPORTED

----- VOTES -----

M	A	P	TOTAL	%	
VOTES= 344					Judge IN Ct Appeals D5 Vaidik
					VOTE FOR 1
165	61	0	226	65.70%	YES
75	43	0	118	34.30%	NO

Straight Party Summary Information

Democratic Party	104
Libertarian Party	0
Republican Party	37

Jean M Schulthuse, Clerk
Mary Kay Elder Democrat
DLH REPUBLICAN