

Top 10 Languages Worked With by Respondents

 We can't load this visualization.

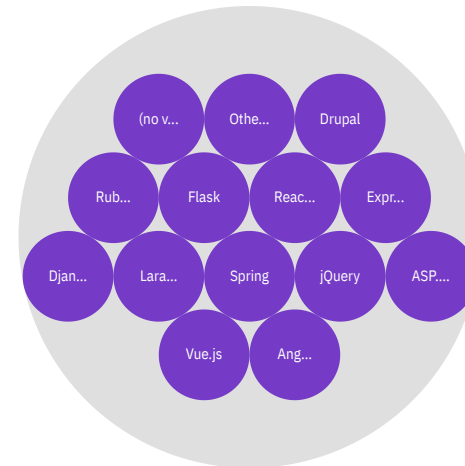
Top 10 Databases Work With by Respondents

⌵ We can't load this visualization.

Platforms most Used by Respondents



Top Web Frameworks Worked with



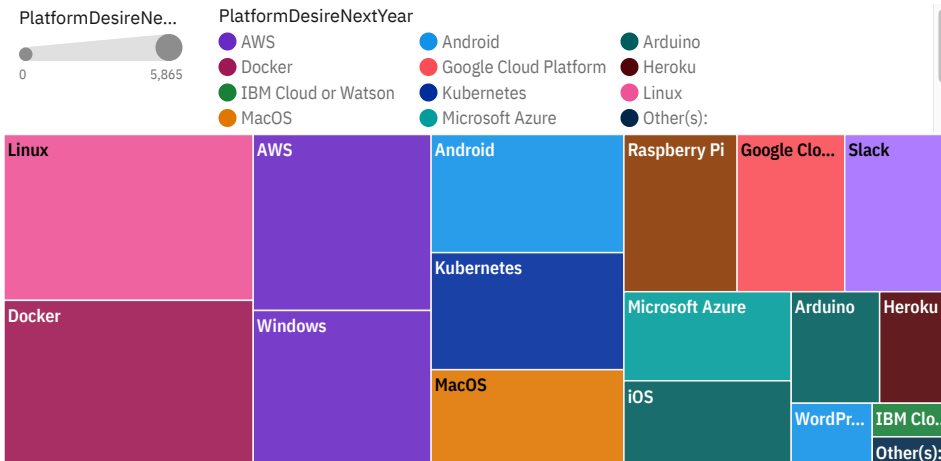
Most Desired Language to be used Next Year

 We can't load this visualization.

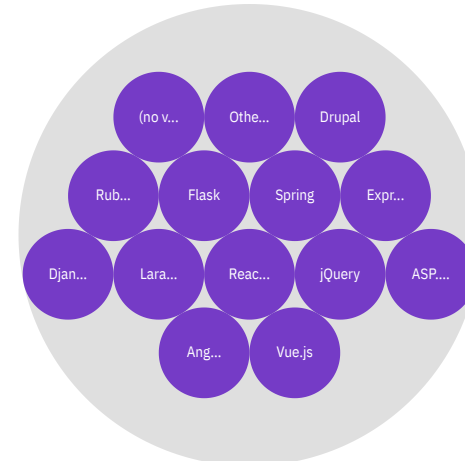
Most Desired Databases to be used Next Year

⌵ We can't load this visualization.

Platform Desired for Next Year



Top WebFrameworks Desired for Next Year



Respondent Classified by Gender

● Woman ● Man



 We can't load this visualization.

A world map showing the distribution of the 'Other' category. The map uses a light grey color to represent the 'Other' category across various countries and regions, including parts of North America, South America, Europe, Africa, and Asia. The map is credited to Mapbox and OpenStreetMap.

 We can't load this visualization.

 We can't load this visualization.

