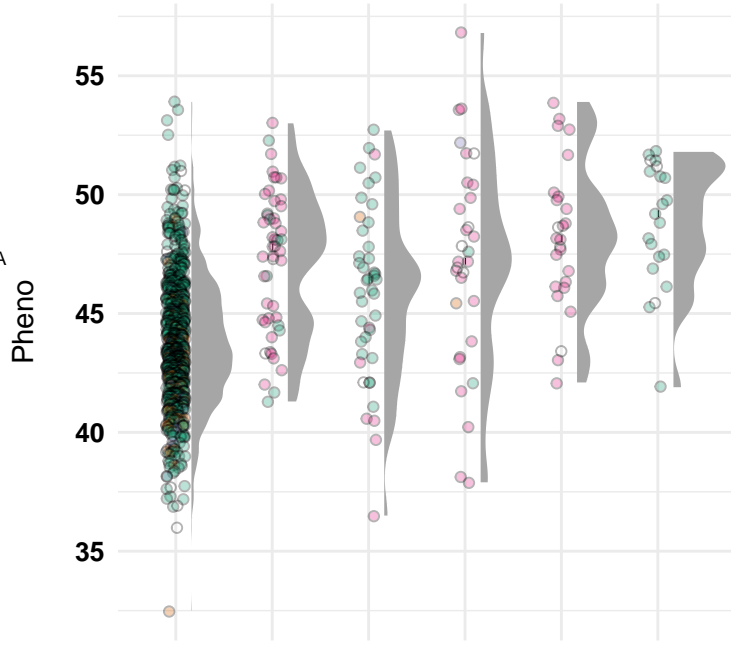

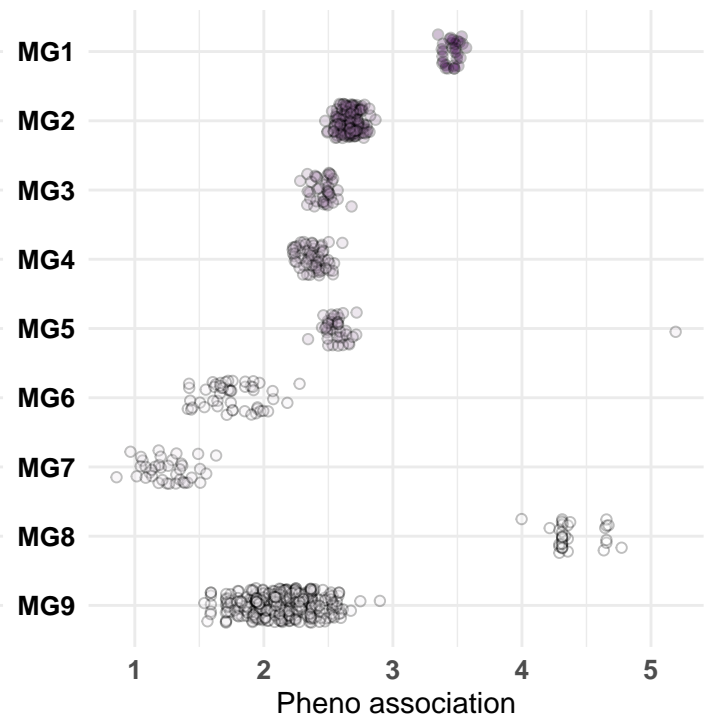


	nSNP	percdiff	meanR2	AltAF
MG1	30	3.46	0.97	0.21
MG2	151	2.67	0.95	0.13
MG3	39	2.46	0.95	0.11
MG4	64	2.38	0.96	0.08
MG5	40	2.62	0.96	0.09
MG6	50	1.76	0.96	0.03
MG7	38	1.25	0.95	0.04
MG8	34	4.39	0.97	0.02
MG9	352	2.15	0.95	0.03



Pheno	A	B	C	D	E	F
lr	43.8	47.2	45.9	47.2	48.2	48.8
mcult	616	10	34	2	0	18
ocult	82	0	1	1	0	0
wt	43	0	0	1	0	0
NA	1	36	7	22	23	0
nTotal	32	3	1	5	3	3