

HR DATA ANALYSIS FOR ATTRITION DASHBOARD

Department

Human
Resources

Research &
Development

Sales

Attrition by Age

Female

Male

10

5

No. of
employee
1416

Attrition
229

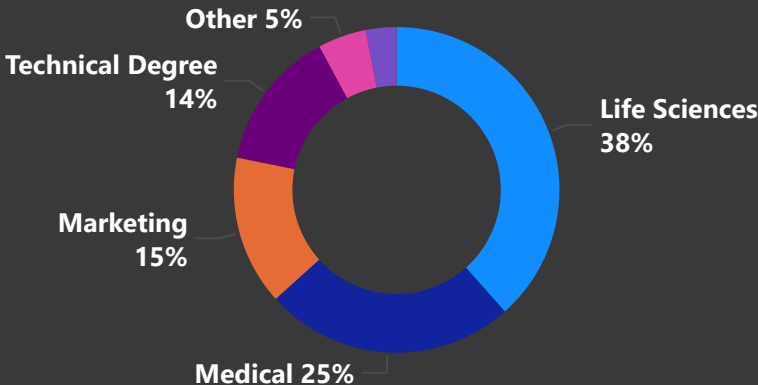
Attrition Rate
16%

Avg Age
36.9

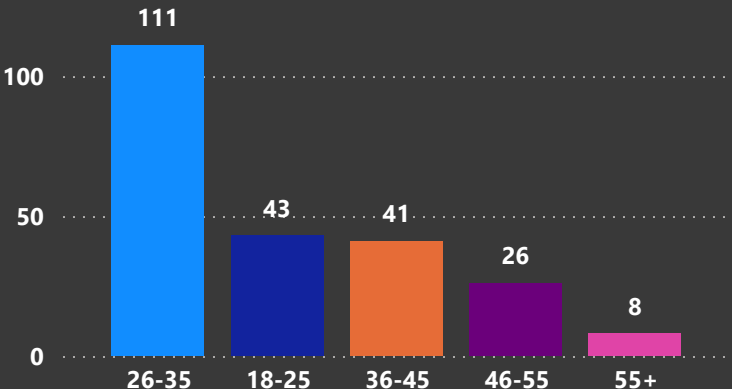
Avg Salary
6.52K

Avg Year
7.04

Attrition by Education

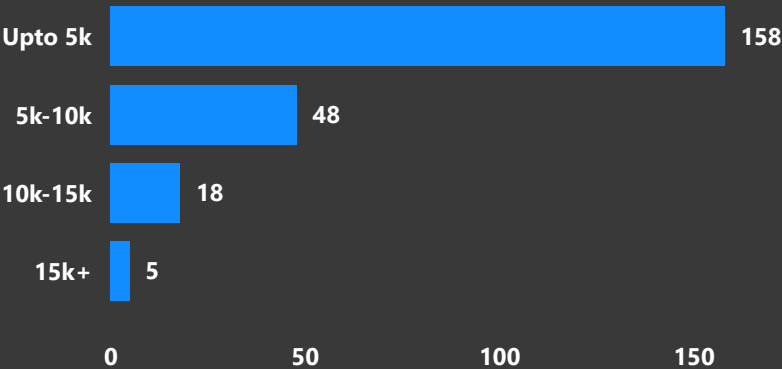


Attrition by Age



JobRole	1	2	3	4	Total
Healthcare Representative	2	2	1	4	9
Human Resources	5	2	3	2	12
Laboratory Technician	18	8	21	13	60
Manager	1	2	1	1	5
Manufacturing Director	2	2	3	2	9
Research Director	0	1	1	0	2
Research Scientist	11	10	14	9	44
Sales Executive	16	9	18	12	55
Sales Representative	7	10	9	7	33
Total	62	46	71	50	229

Attrition by Salary



Attrition by Age



Attrition by Salary

