

CARA MUDAH BUAT AKUN
ZOOM UNLIMITED SEKALI PAKAI

1. Search di google “Email Temporary”

← → ↻ google.com/search?q=email+temporary&rlz=1C1CHBD_idID897ID897&oq=email+temporary&aqs=chrome.0.69i59j0l2j0i395l3j69i61l2.3013j1j7&sourceid=chrom...

Google email temporary

All News Maps Shopping Images More Settings Tools

About 1,170,000,000 results (0.46 seconds)

temp-mail.org › ...

Temp Mail - Disposable Temporary Email

Keep spam out of your **mail** and stay safe - just use a **disposable temporary email** address!
Protect your personal **email** address from spam with **Temp-mail**.
[Temp Mail](#) · [Temporary email with no...](#) · [Disposable Temporary Email](#) · [Change](#)

www.emailondeck.com ›

EmailOnDeck.com: Free Temporary Email

Free and fast **temporary emails** in 2 easy steps. Jan 2021 - **Disposable email** addresses that work. Protect your privacy by using a free **temp email**. Use for ...
[Temporary email blog](#) · [Temporary Email Glossary](#) · [Recover Email Address](#)

tempail.com › ...

Temp Mail - Temporary Email

Temp Mail provides **temporary**, anonymous, free, secure, **disposable email** address. You can use on facebook, twitter or instagram for anonymously sign up!


Pilih yang ini

2. Selesaikan Verifikasi Human

temp-mail.org/en/

One more step
Please complete the security check to access temp-mail.

☐ Aku manusia

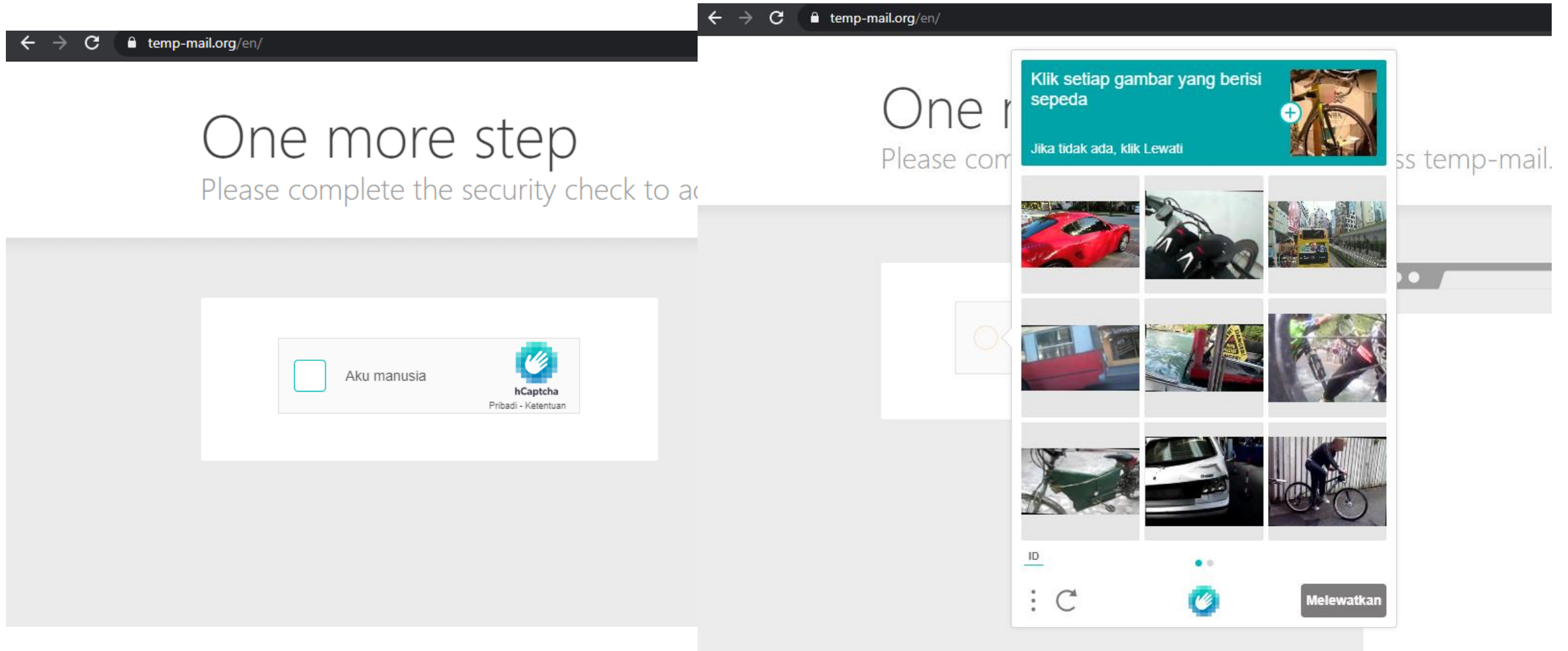

hCaptcha
Privasi - Ketentuan

temp-mail.org/en/

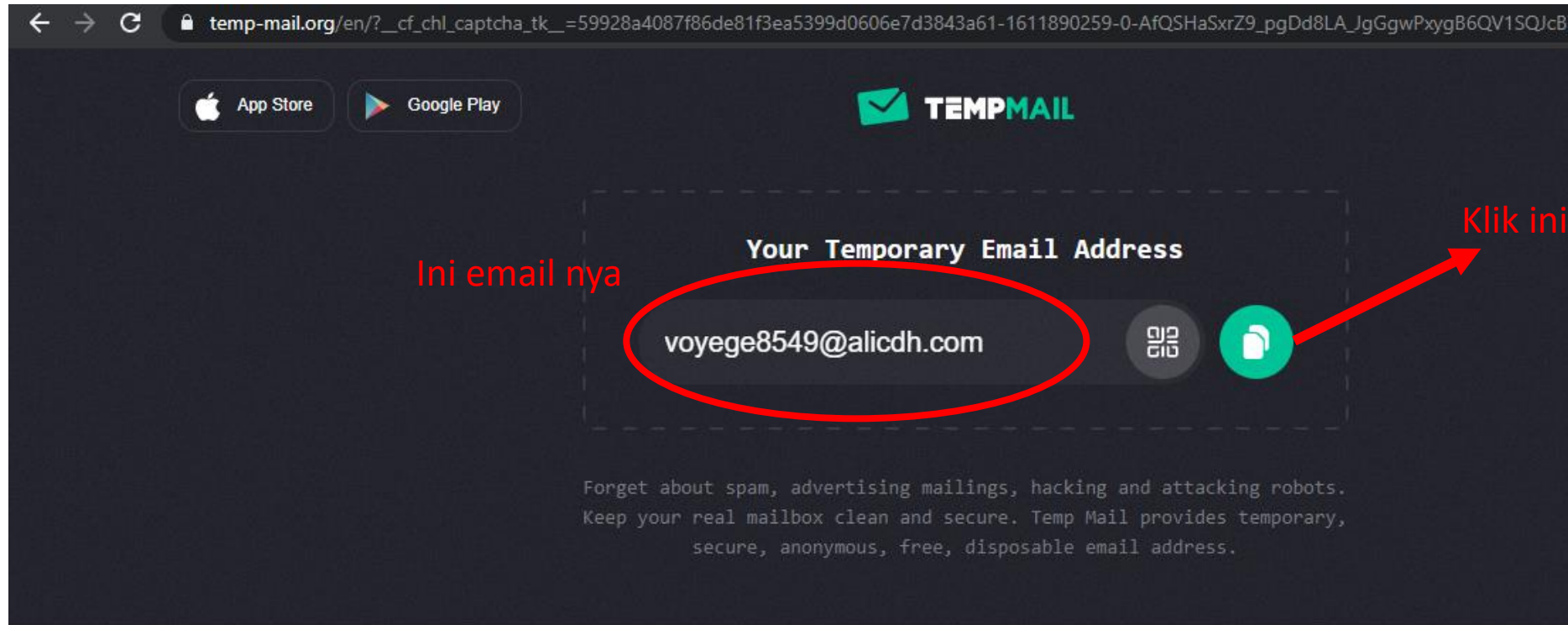
One more step
Please complete the security check to access temp-mail.

Klik setiap gambar yang berisi sepeda
Jika tidak ada, klik Lewati

Melewatkan



3. Setelah itu bakal dapet email nya



Ini email nya

Klik ini untuk copy



Copy



Refresh

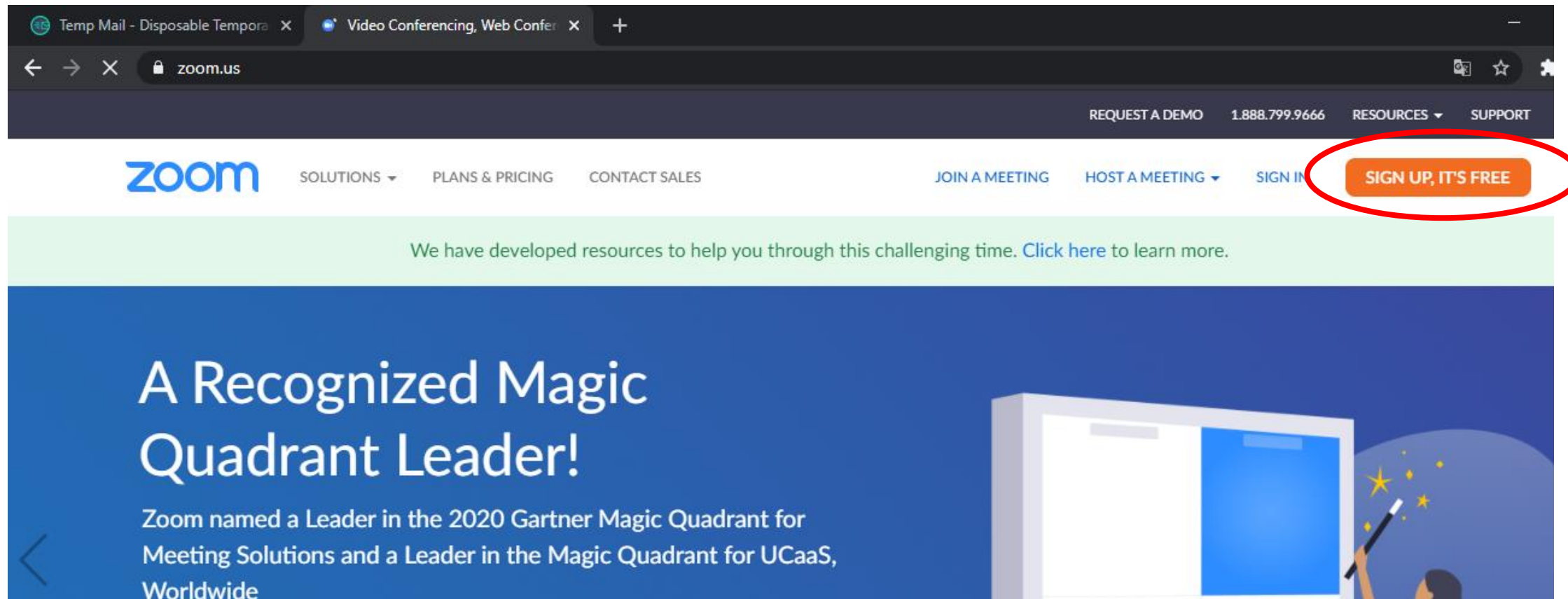


Change

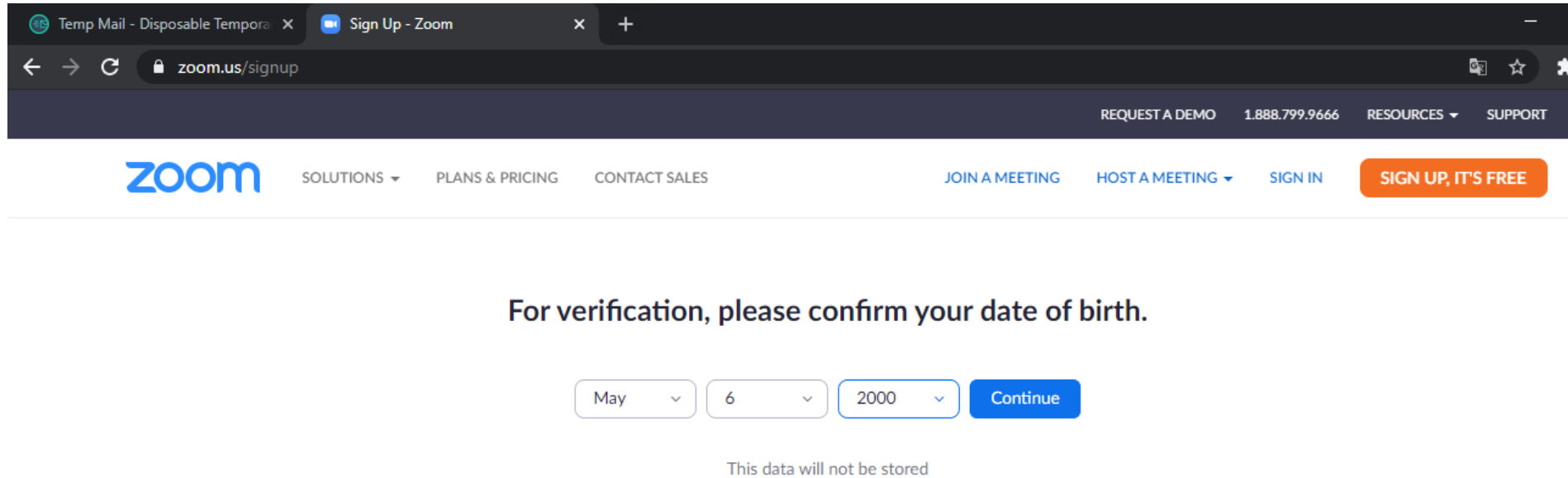


Delete

4. Open tab baru. Buka zoom.us. Lalu sign-up menggunakan email tadi



5. Ini isi aja bebas



The screenshot shows a web browser window with two tabs: 'Temp Mail - Disposable Tempora' and 'Sign Up - Zoom'. The address bar shows 'zoom.us/signup'. The page header includes the Zoom logo, navigation links (SOLUTIONS, PLANS & PRICING, CONTACT SALES, JOIN A MEETING, HOST A MEETING, SIGN IN), and a 'SIGN UP, IT'S FREE' button. The main content area displays the text 'For verification, please confirm your date of birth.' followed by three dropdown menus for month (May), day (6), and year (2000), and a 'Continue' button. Below the form, a note states 'This data will not be stored'.

Temp Mail - Disposable Tempora x Sign Up - Zoom x +

zoom.us/signup

REQUEST A DEMO 1.888.799.9666 RESOURCES SUPPORT

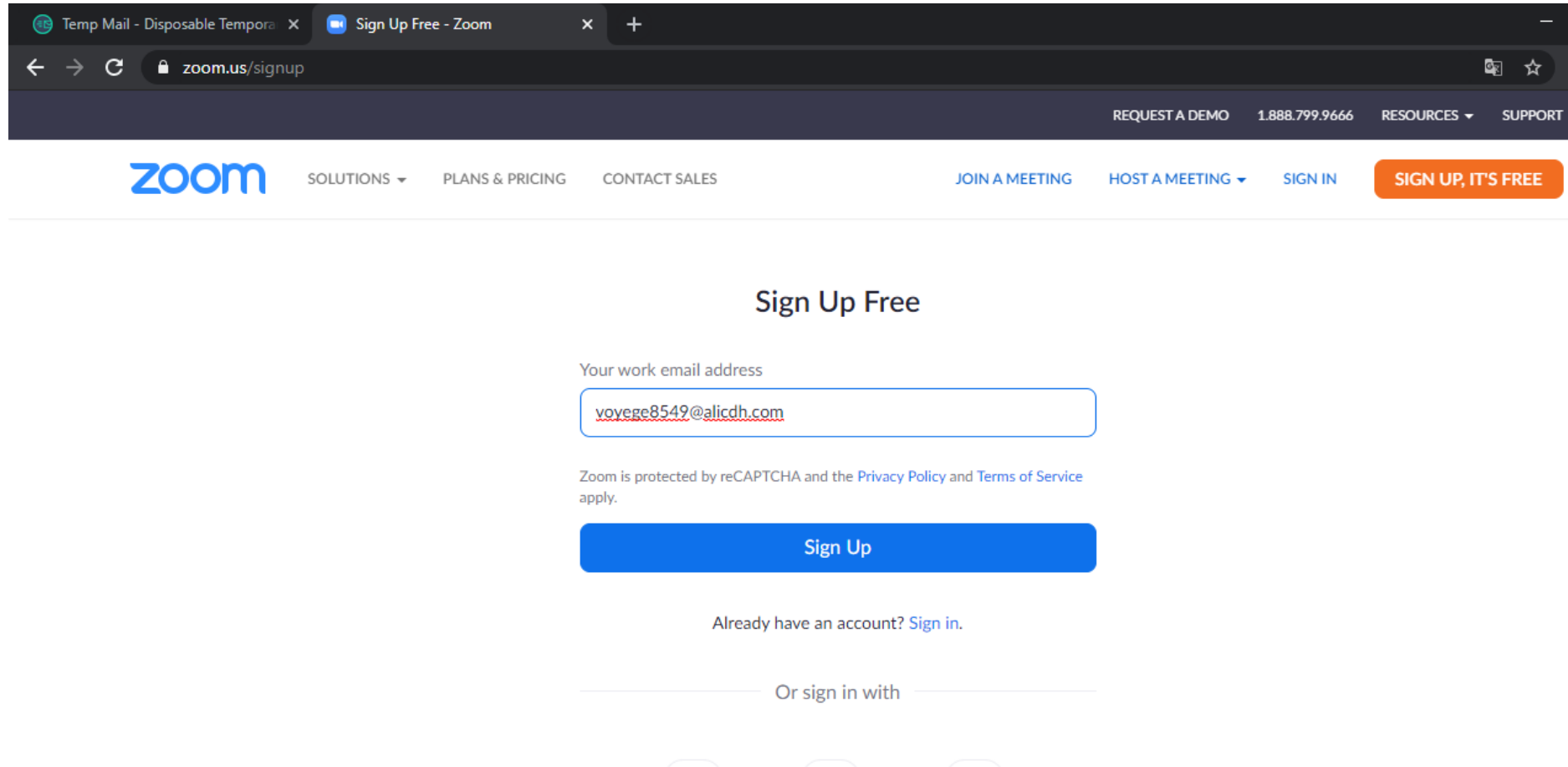
zoom SOLUTIONS PLANS & PRICING CONTACT SALES JOIN A MEETING HOST A MEETING SIGN IN SIGN UP, IT'S FREE

For verification, please confirm your date of birth.

May 6 2000 Continue

This data will not be stored

6. Masukkan email yang tadi. Lalu klik sign up



The screenshot shows a web browser window with two tabs: 'Temp Mail - Disposable Tempora' and 'Sign Up Free - Zoom'. The address bar shows 'zoom.us/signup'. The Zoom website header is visible, including the Zoom logo, navigation links (SOLUTIONS, PLANS & PRICING, CONTACT SALES, JOIN A MEETING, HOST A MEETING, SIGN IN), and a 'SIGN UP, IT'S FREE' button. The main content area is titled 'Sign Up Free' and contains a form for entering a work email address. The email 'vovege8549@alicdh.com' is entered in the field. Below the field, there is a note about reCAPTCHA and links to the Privacy Policy and Terms of Service. A blue 'Sign Up' button is prominently displayed. At the bottom, there is a link to 'Sign in' for existing users and a section for signing in with other providers.

Temp Mail - Disposable Tempora x Sign Up Free - Zoom x +

zoom.us/signup

REQUEST A DEMO 1.888.799.9666 RESOURCES SUPPORT

zoom SOLUTIONS PLANS & PRICING CONTACT SALES JOIN A MEETING HOST A MEETING SIGN IN SIGN UP, IT'S FREE

Sign Up Free

Your work email address

vovege8549@alicdh.com

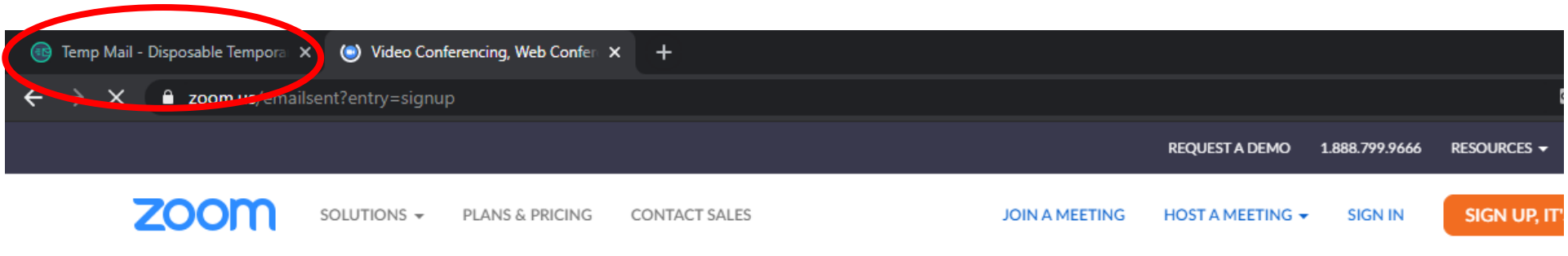
Zoom is protected by reCAPTCHA and the [Privacy Policy](#) and [Terms of Service](#) apply.

Sign Up

Already have an account? [Sign in.](#)

Or sign in with

7. Setelah seperti ini, cek tab email temporary tadi

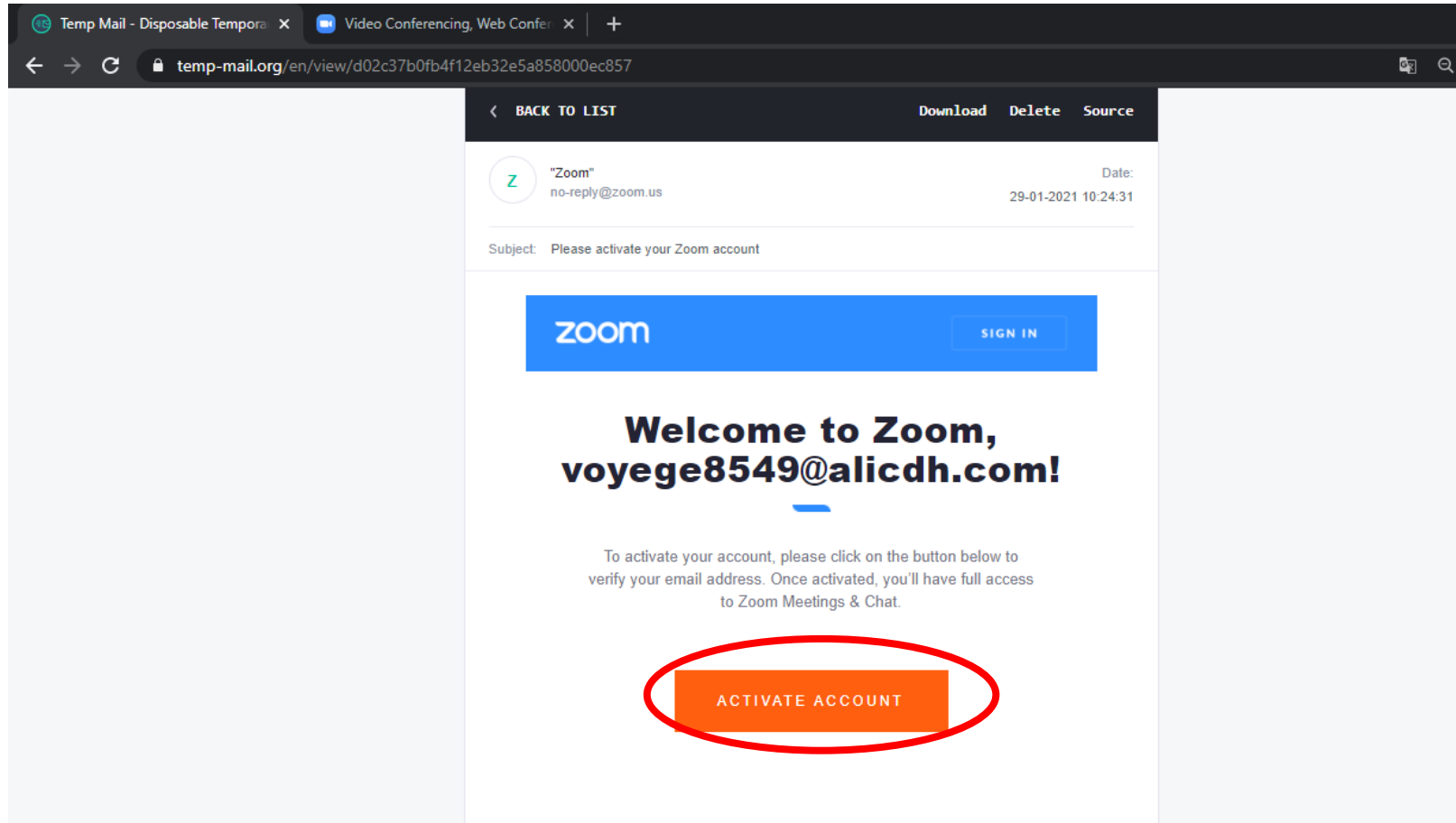


We've sent an email to **voyege8549@alicdh.com**.
Click the confirmation link in that email to begin using Zoom.

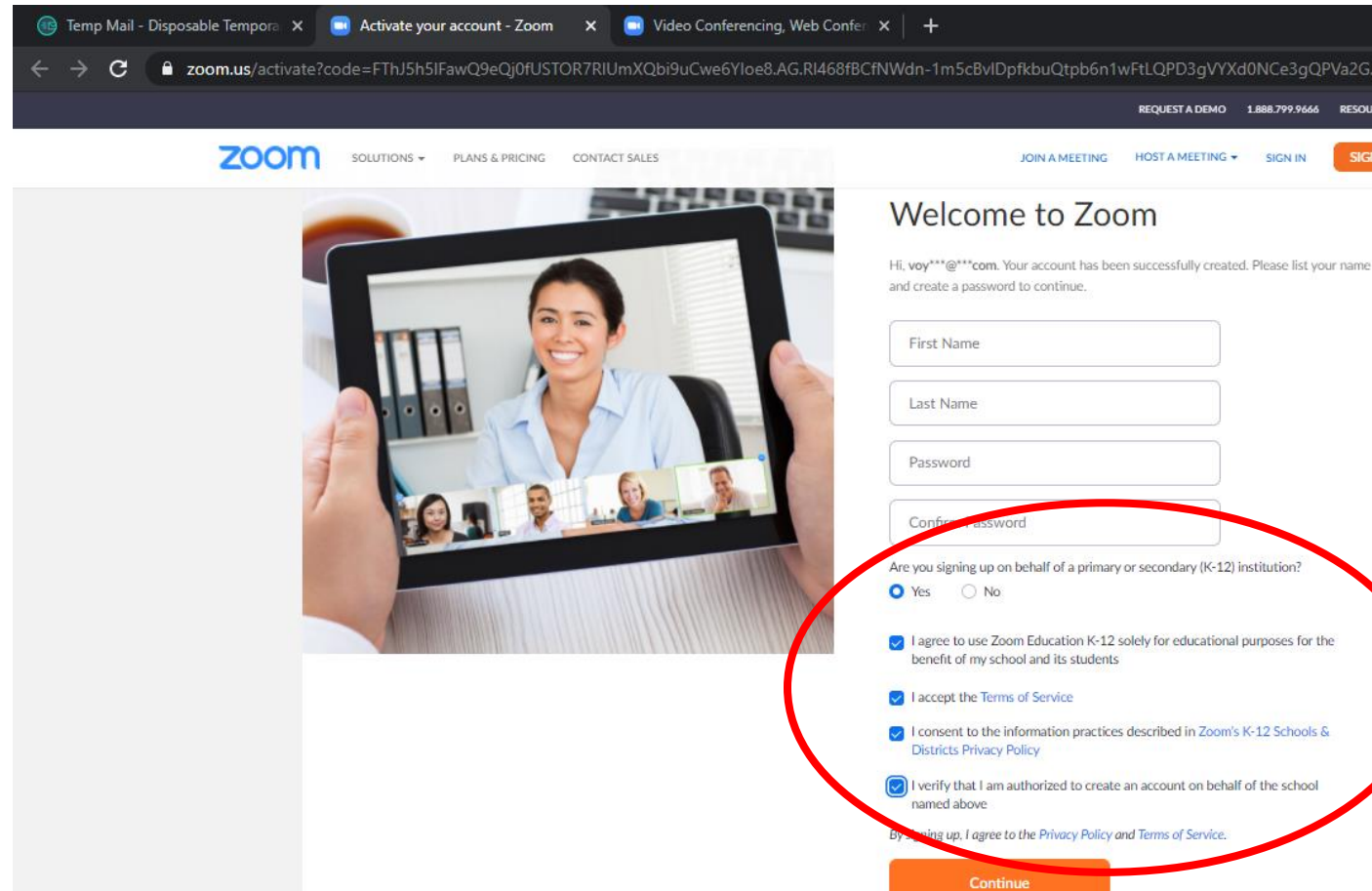
if you did not receive the email,

[Resend another email](#)

8. Scroll Ke bawah lalu aktivasi akun



9. Akan masuk ke tab baru. Tinggal lengkapi data lalu klik continue.



The screenshot shows a web browser with three tabs: 'Temp Mail - Disposable Tempora...', 'Activate your account - Zoom', and 'Video Conferencing, Web Confer...'. The address bar shows the URL 'zoom.us/activate?code=FThJ5h5IFawQ9eQj0fUSTOR7RIUmXQbi9uCwe6Yloe8.AG.RI468fBCfNWdn-1m5cBvIDpfkbuQtpb6n1wFtLQPD3gVYXd0NCe3gQPVa2G...'. The Zoom logo and navigation links (SOLUTIONS, PLANS & PRICING, CONTACT SALES, JOIN A MEETING, HOST A MEETING, SIGN IN, SIGN) are at the top. The main content area is titled 'Welcome to Zoom' and contains a message: 'Hi, voy***@***.com. Your account has been successfully created. Please list your name and create a password to continue.' Below this are input fields for 'First Name', 'Last Name', 'Password', and 'Confirm Password'. A red circle highlights the 'Are you signing up on behalf of a primary or secondary (K-12) institution?' section, which includes a 'Yes' radio button (selected) and a 'No' radio button. Below this are four checked checkboxes: 'I agree to use Zoom Education K-12 solely for educational purposes for the benefit of my school and its students', 'I accept the Terms of Service', 'I consent to the information practices described in Zoom's K-12 Schools & Districts Privacy Policy', and 'I verify that I am authorized to create an account on behalf of the school named above'. At the bottom of the highlighted section is a 'Continue' button.

Temp Mail - Disposable Tempora... x Activate your account - Zoom x Video Conferencing, Web Confer... +

zoom.us/activate?code=FThJ5h5IFawQ9eQj0fUSTOR7RIUmXQbi9uCwe6Yloe8.AG.RI468fBCfNWdn-1m5cBvIDpfkbuQtpb6n1wFtLQPD3gVYXd0NCe3gQPVa2G...

REQUEST A DEMO 1.888.799.9666 RESOURCES

zoom SOLUTIONS PLANS & PRICING CONTACT SALES JOIN A MEETING HOST A MEETING SIGN IN SIGN

Welcome to Zoom

Hi, voy***@***.com. Your account has been successfully created. Please list your name and create a password to continue.

First Name

Last Name

Password

Confirm Password

Are you signing up on behalf of a primary or secondary (K-12) institution?

☒ Yes ☐ No

☒ I agree to use Zoom Education K-12 solely for educational purposes for the benefit of my school and its students

☒ I accept the Terms of Service

☒ I consent to the information practices described in Zoom's K-12 Schools & Districts Privacy Policy

☒ I verify that I am authorized to create an account on behalf of the school named above

By signing up, I agree to the Privacy Policy and Terms of Service.

Continue

Bagian ini klik Yes.
Lalu centang
semua.


10. Yang ini di skip aja.

Temp Mail - Disposable Tempora x Activate your account - Zoom x Video Conferencing, Web Confer x +

zoom.us/invite_colleague?code=FTHJ5h5IFawQ9eQj0fUSTOR7RIUmXQbi9uCwe6YIoe8.AG.RI468fBCfNWDn-1m5cBvIDpfkbuQtpb6n1wFtLQPD3gVYXd0NCe3g... REQUEST A DEMO

zoom SOLUTIONS PLANS & PRICING CONTACT SALES SCHEDULE A MEETING JO

1 Account Info 2 Invite Colleagues 3 Test Meeting



Don't Zoom Alone.


Invite your colleagues to create their own free Zoom account today! [Why invite?](#)

name@domain.com

name@domain.com

name@domain.com

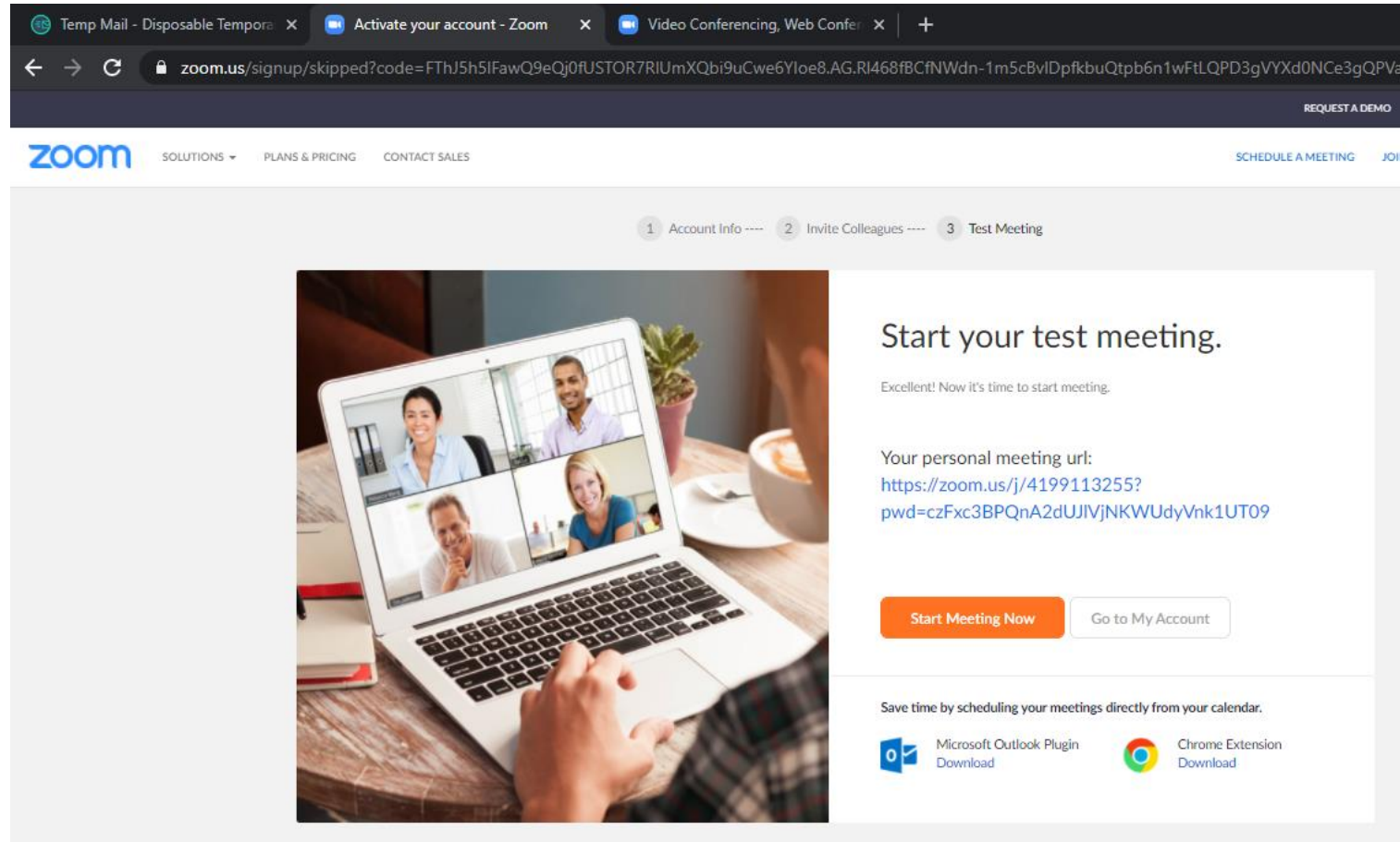
[Add another email](#)

☐ I'm not a robot 

[Privacy](#) [Terms](#)

Invite Skip this step

Selesai! Setelah ini bisa langsung dimulai meeting, atau di schedule meetingnya.



The screenshot shows a web browser window with the Zoom sign-up page. The browser's address bar displays the URL: `zoom.us/signup/skipped?code=FThJ5h5IFawQ9eQj0fUSTOR7RIUmXQbi9uCwe6Yloe8.AG.RI468fBCfNWdn-1m5cBvIDpfbuQtpb6n1wFtLQPD3gVYXd0NCe3gQPVa`. The page features the Zoom logo and navigation links for SOLUTIONS, PLANS & PRICING, CONTACT SALES, SCHEDULE A MEETING, and JOIN. A progress bar at the top indicates three steps: 1. Account Info (completed), 2. Invite Colleagues (skipped), and 3. Test Meeting (current step). The main content area is titled "Start your test meeting." and includes the text "Excellent! Now it's time to start meeting." Below this, it provides the personal meeting URL: `https://zoom.us/j/4199113255?` and the password: `pwd=czFxc3BPQnA2dUJIVjNKWUdyVnk1UT09`. Two buttons are present: "Start Meeting Now" (orange) and "Go to My Account" (white). At the bottom, there are links to download the "Microsoft Outlook Plugin" and the "Chrome Extension".

Temp Mail - Disposable Tempora x Activate your account - Zoom x Video Conferencing, Web Confer x +

zoom.us/signup/skipped?code=FThJ5h5IFawQ9eQj0fUSTOR7RIUmXQbi9uCwe6Yloe8.AG.RI468fBCfNWdn-1m5cBvIDpfbuQtpb6n1wFtLQPD3gVYXd0NCe3gQPVa

REQUEST A DEMO

zoom SOLUTIONS PLANS & PRICING CONTACT SALES SCHEDULE A MEETING JOIN

1 Account Info ---- 2 Invite Colleagues ---- 3 Test Meeting

Start your test meeting.

Excellent! Now it's time to start meeting.

Your personal meeting url:
`https://zoom.us/j/4199113255?`
`pwd=czFxc3BPQnA2dUJIVjNKWUdyVnk1UT09`

Start Meeting Now Go to My Account

Save time by scheduling your meetings directly from your calendar.

Microsoft Outlook Plugin Download Chrome Extension Download

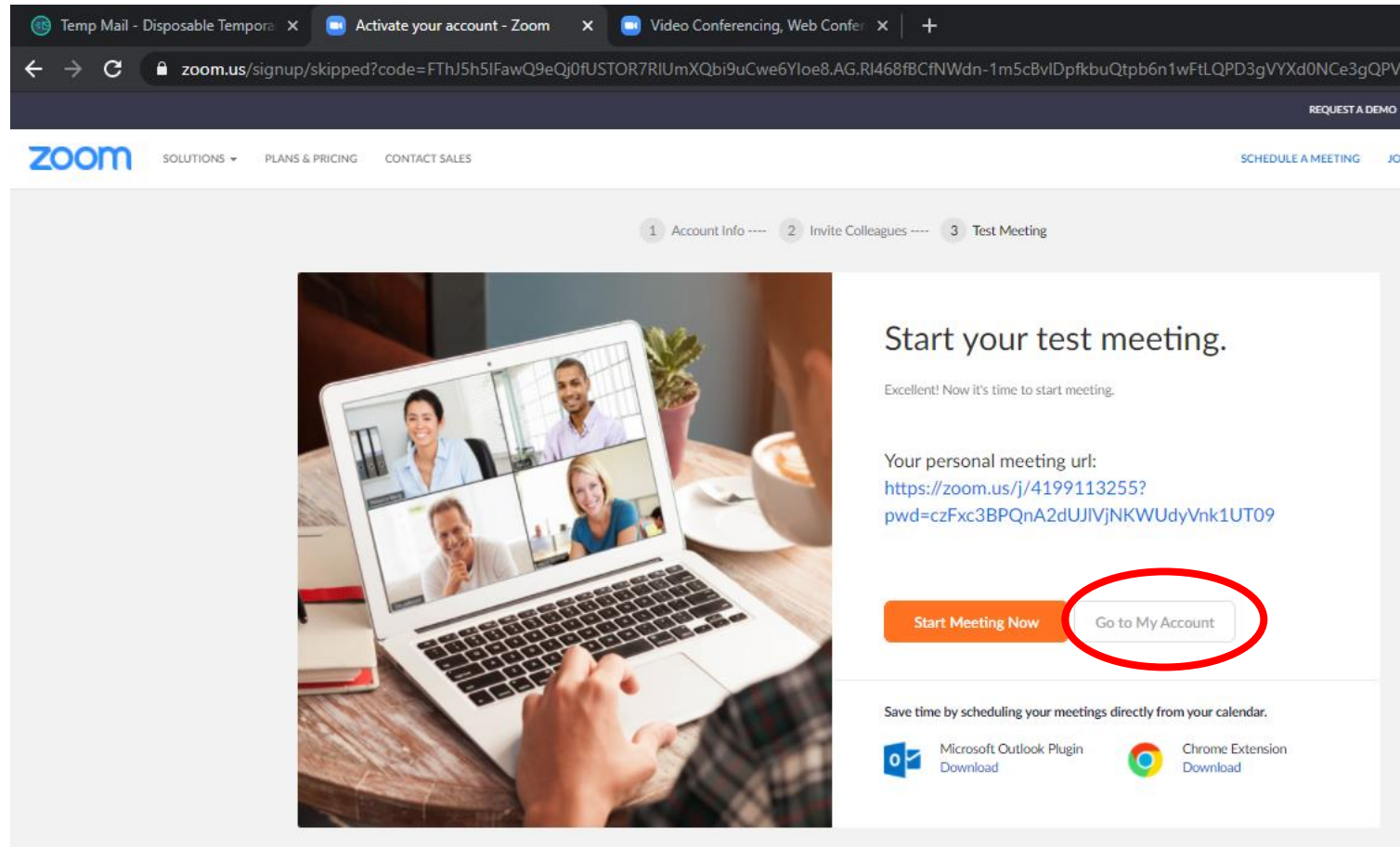
Untuk pemakaian pertama itu
nanti dapat unlimited.

Pemakaian kedua juga unlimited
dengan syarat, meeting harus di
schedule terlebih dahulu

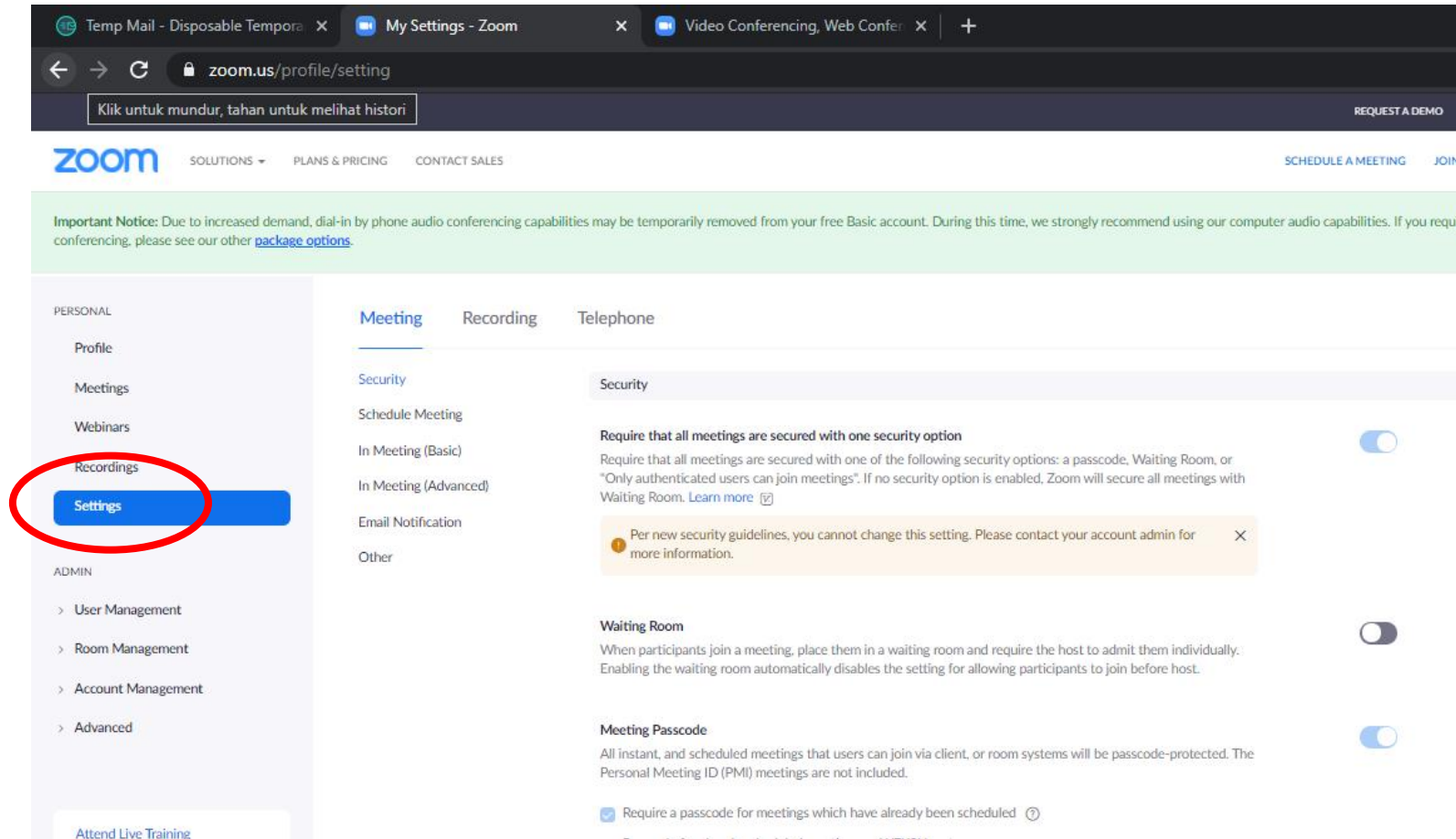
Pemakaian selanjutnya sudah tidak unlimited lagi.

Supaya bisa unlimited lagi, tinggal ulangi lagi langkahnya dari awal dengan membuat akun baru.

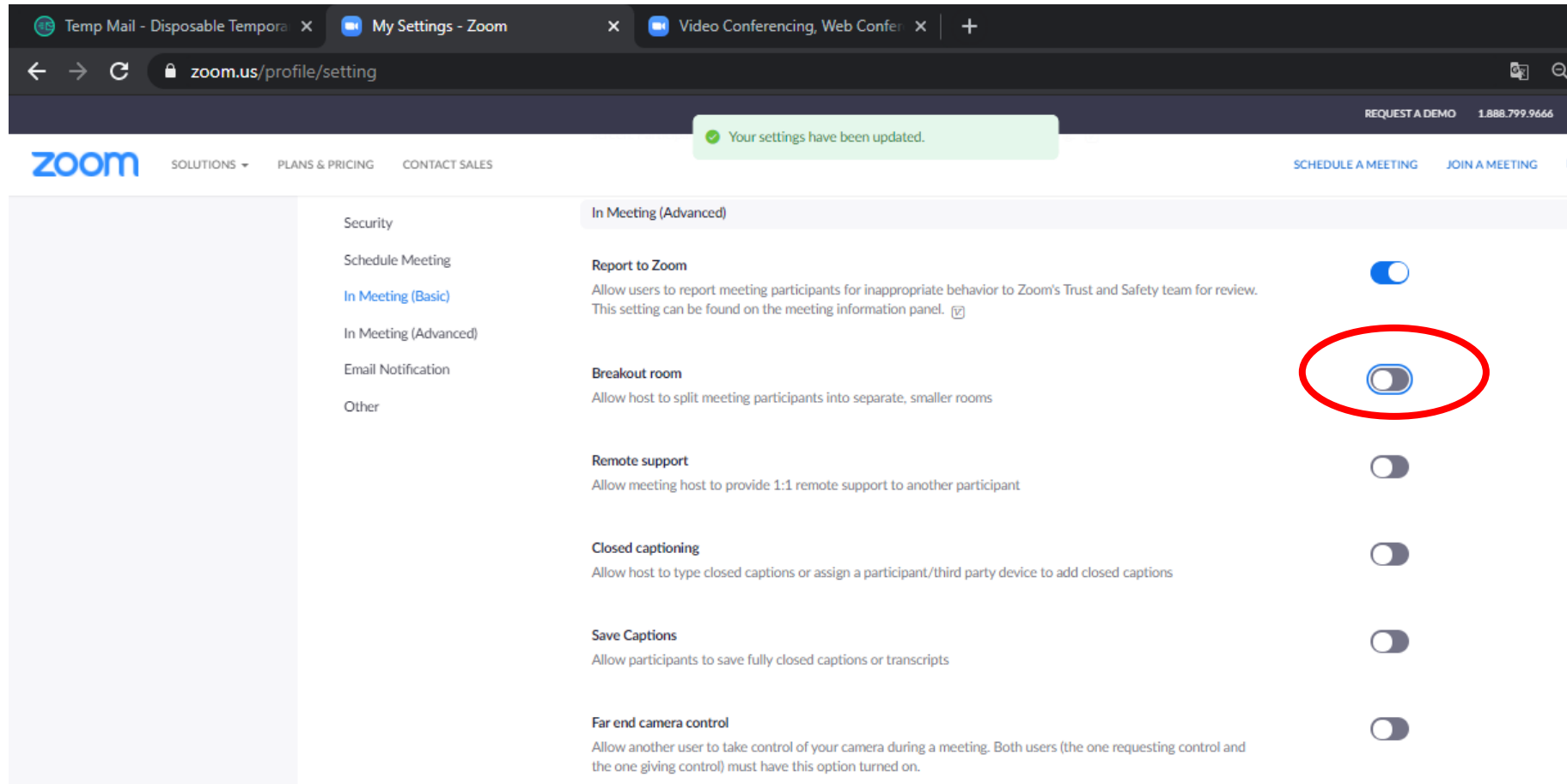
Tambahan.. Agar bisa breakout room, saat tampilannya seperti ini klik go to my account.



Klik bagian setting, lalu scroll ke bawah. Cari breakout room



Tinggal aktifkan saja bagian breakout room.



Selesai

FYI, kekurangan dari cara ini adalah tidak bisa ada co-host dan maksimum partisipan adalah 100.