

Medicines Sales Report

Analyzed by;
Jagadish Patra



Quantity Sold
245K



COGS
\$11.69M



Revenue
\$65M



Profit
\$53M

Good Morning
KCM Medicine Store
Have a nice day at your store



Total Revenue

Total COGS

Quantity Sold

Profit

Total Revenue by Top 5 DrugName

Lisinopril	\$3.2M
Doxycycline	\$3.1M
Ergocalciferol	\$3.1M
Clonazepam	\$2.9M
Ezetimibe	\$2.7M

Total Revenue by Top 5 Customer

David Johnson	\$3.6M
Bob Williams	\$3.4M
Bob Smith	\$3.1M
Jane Brown	\$3.0M
Alice Smith	\$2.9M

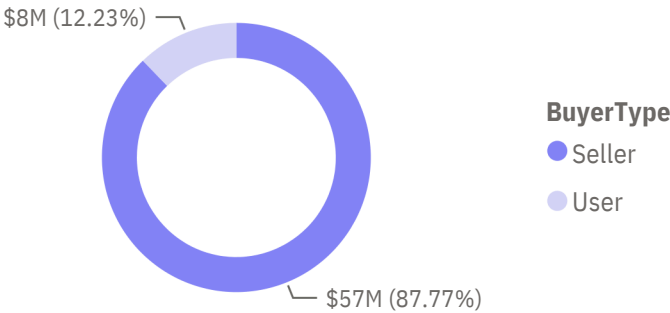
Total Revenue by Bottom 5 DrugName

Warfarin	\$0.21M
Montelukast	\$0.36M
Prednisone	\$0.51M
Amoxicillin	\$0.52M
Fluticasone	\$0.55M

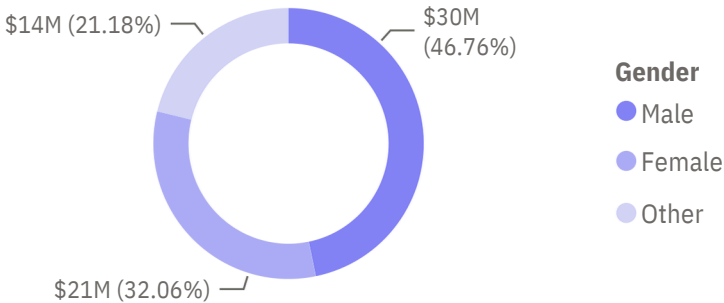
Total Revenue by Bottom 5 Customer

Carol Smith	\$0.3M
Jane Smith	\$0.6M
Carol Jones	\$0.8M
Alice Williams	\$1.2M
Alice Jones	\$1.4M

Total Revenue by BuyerType



Total Revenue by Gender



Medicines Sales Report



Customers
200



Avg Revenue
per Customer
323K



Transaction
15K



AVG Revenue
per Transaction
4.2K

Good Morning
KCM Medicine Store

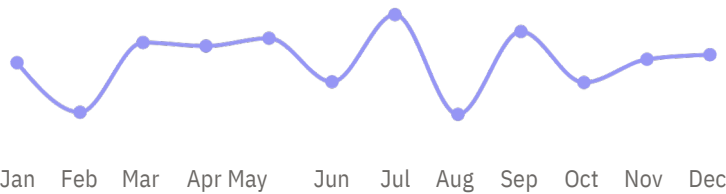
Have a nice day at your store



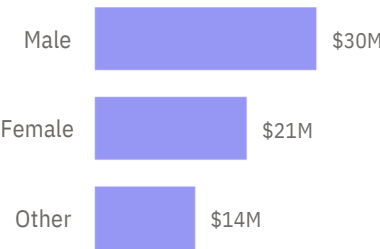
Revenue by Country



Revenue by month



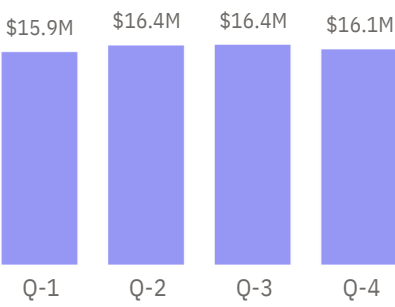
Revenue by Gender



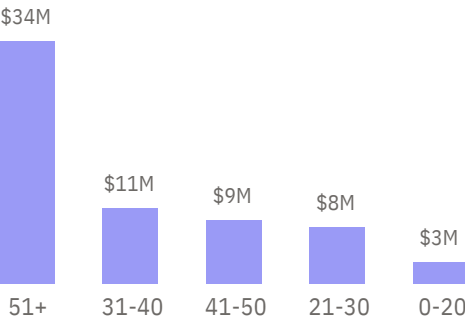
Revenue by Year



Revenue by Qtr



Revenue by Age-Group



Revenue by Day and Drug Name

Day	Albuterol	Amlodipine	Amoxicillin	Amphetamine	Asp
Mon					
Tue					
Wed					
Thu					
Fri					
Sat					
Sun					