



Super Store Sales Dashboard

Central

East

South

West

Profit

27.45K

Sales

341.01K

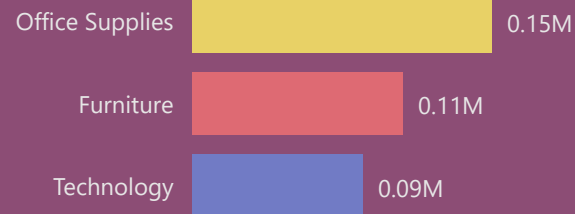
Quantity

5239

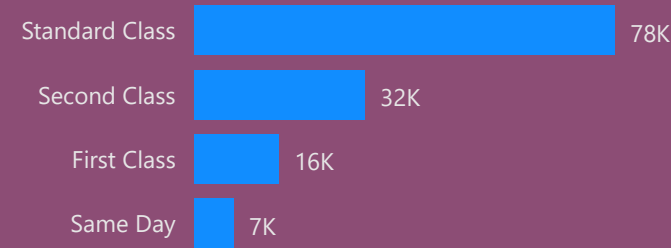
AvgDelivery

4


Sales by Category



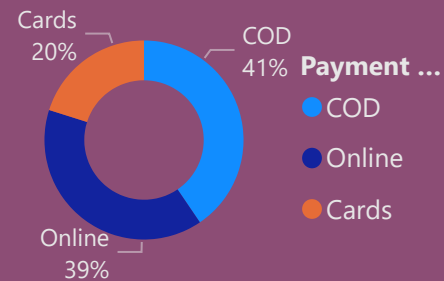
Sales by Ship Mode



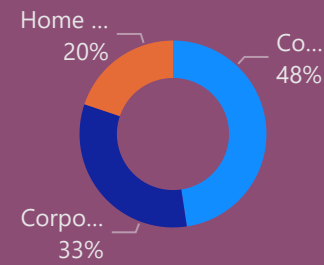
Sales by SubCategory



Sum of Sales by Payment Mode




Sum of Sales by Segment



Sum of Profit and Sum of Sales by State



Sum of Sales by Month and Year



Sum of Profit by Month and Year

