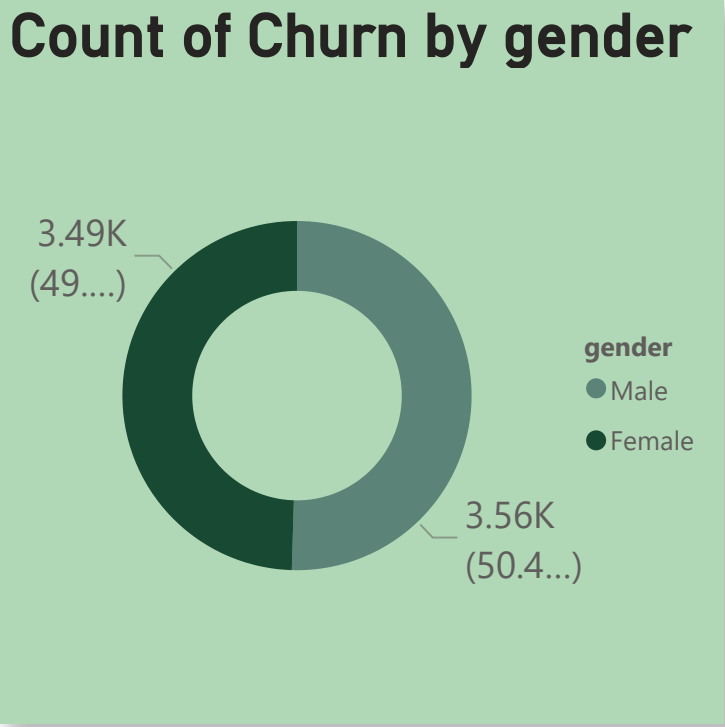
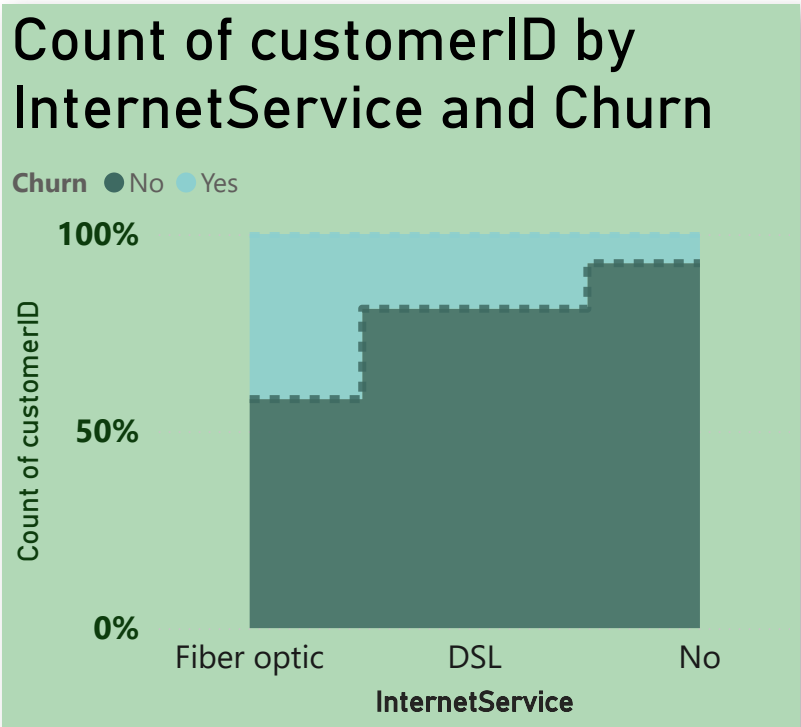
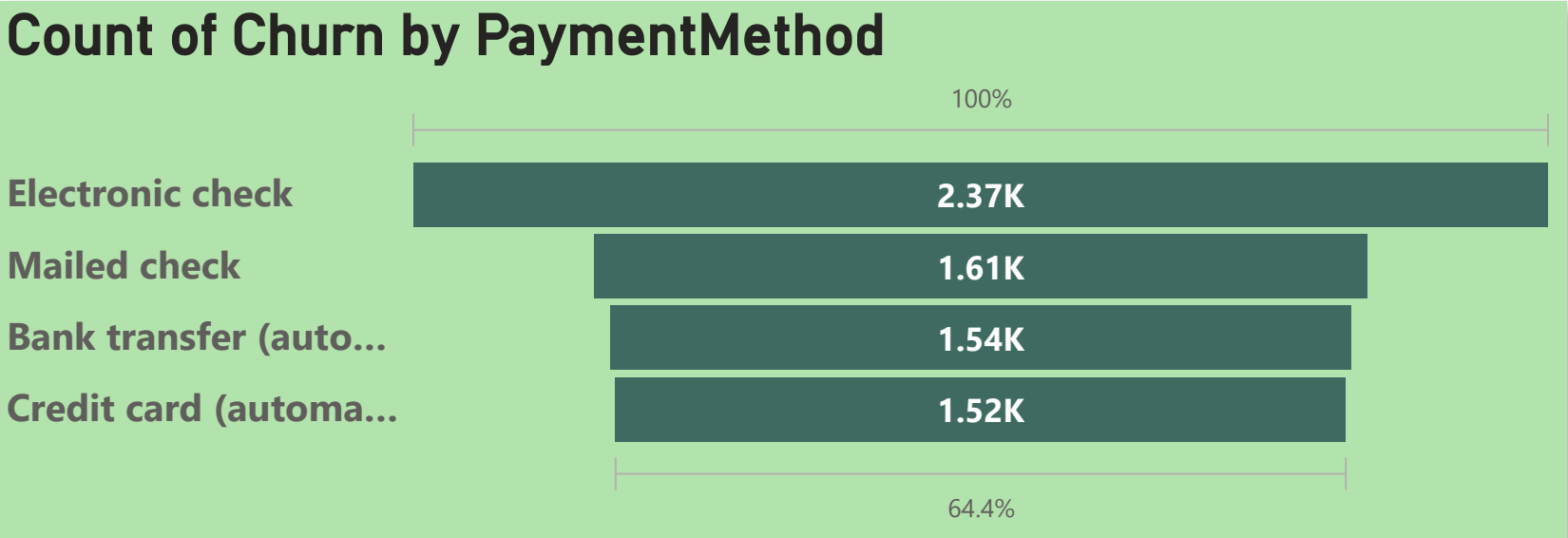
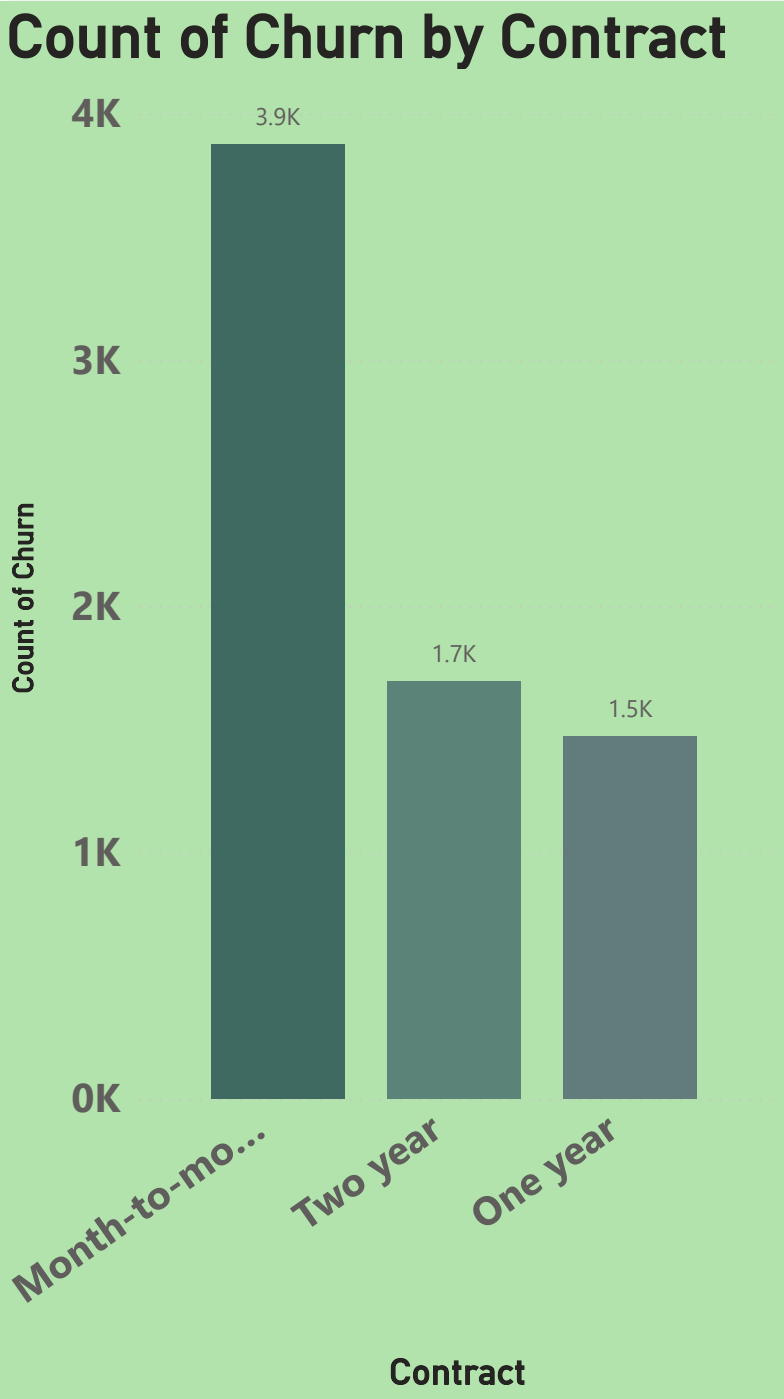
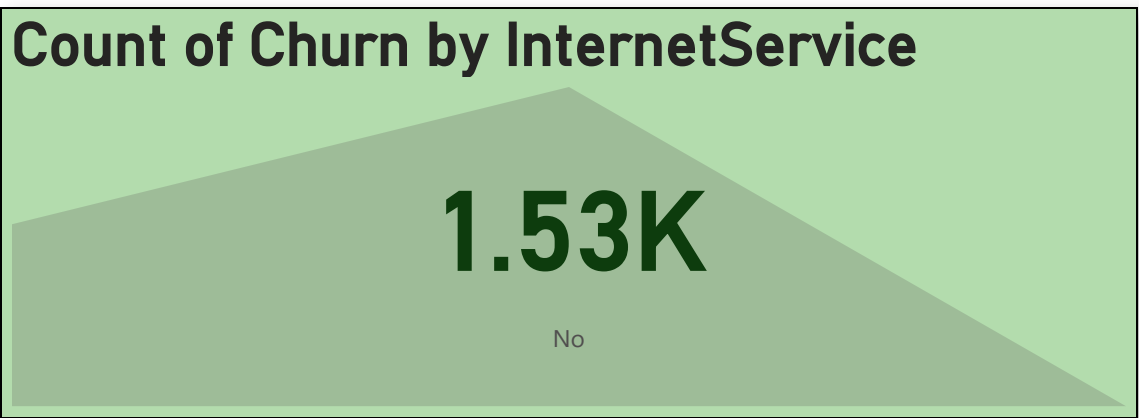
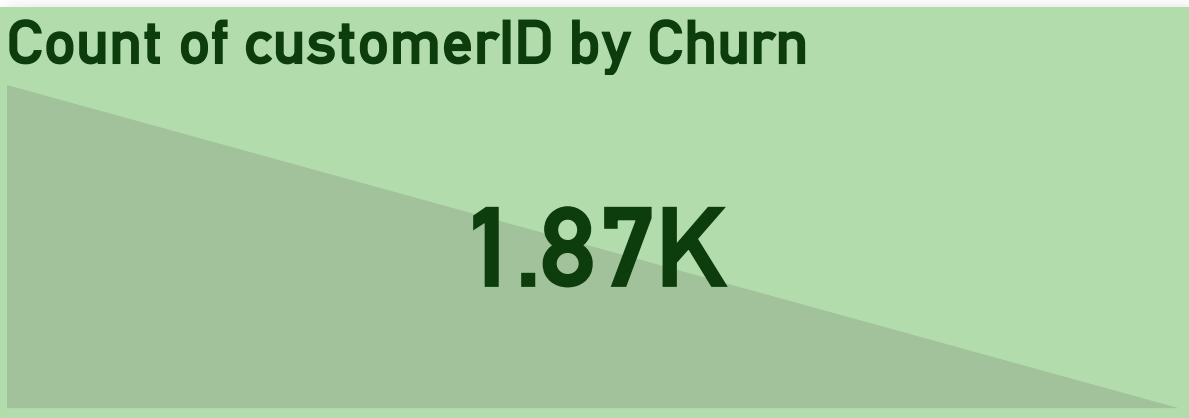


# Customer Churn Dashboard



customerID	gender	Contract	Sum of tenure	Churn	Sum of MonthlyC
0003-MKNFE	Male	Month-to-month	9	No	
0004-TLHLJ	Male	Month-to-month	4	Yes	
0011-IGKFF	Male	Month-to-month	13	Yes	
0013-EXCHZ	Female	Month-to-month	3	Yes	
0013-MHZWF	Female	Month-to-month	9	No	
0015-UOCOJ	Female	Month-to-month	7	No	
0018-NYROU	Female	Month-to-month	5	No	
0021-IKXGC	Female	Month-to-month	1	No	
0023-HGHWL	Male	Month-to-month	1	Yes	
0023-XUOPT	Female	Month-to-month	13	Yes	
0027-KWYKW	Female	Month-to-month	23	No	
0030-FNXPP	Female	Month-to-month	3	No	
0031-PVLZI	Female	Month-to-month	4	Yes	
0032-PGELS	Female	Month-to-month	1	Yes	
0058-EVZWM	Female	Month-to-month	55	No	
0060-FUALY	Female	Month-to-month	59	No	
0064-YIJGF	Male	Month-to-month	27	No	
0067-DKWBL	Male	Month-to-month	2	Yes	
0076-LVEPS	Male	Month-to-month	29	No	
0082-LDZUE	Male	Month-to-month	1	No	
0082-OQIQY	Male	Month-to-month	29	No	
0089-IIQKO	Female	Month-to-month	39	No	
0093-EXYQL	Female	Month-to-month	40	No	
0093-XWZFY	Male	Month-to-month	40	Yes	
0094-OIFMO	Female	Month-to-month	11	Yes	
Total			227990		4,56,

## Build visuals with your data

Select or drag fields from the **Data** pane onto the report canvas.

