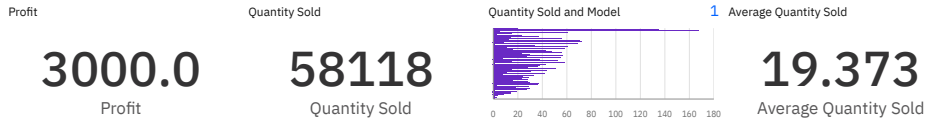
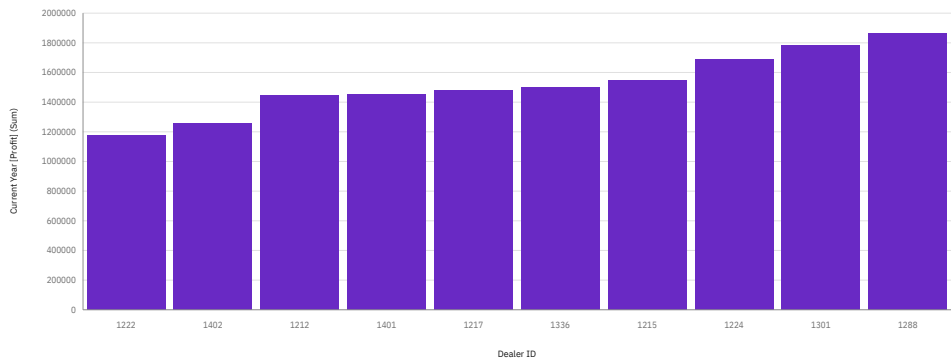


Sales

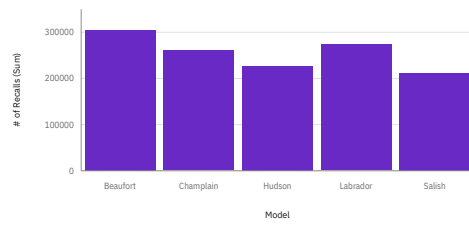


Current Year (Profit) by Dealer ID

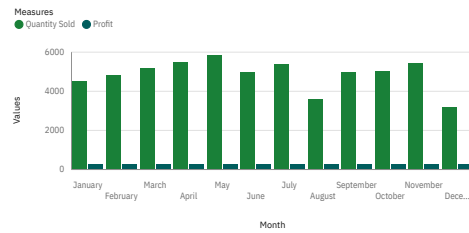


Service

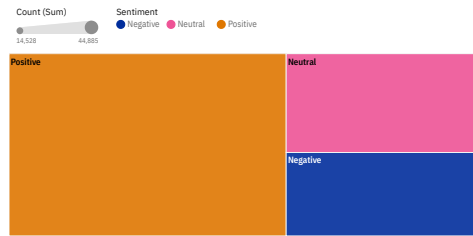
of Recalls by Model



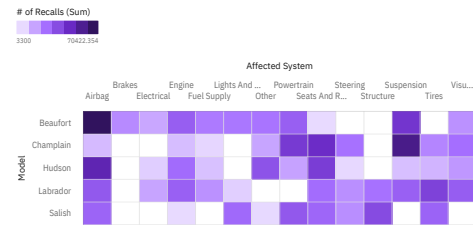
Quantity Sold and Profit by Month



3 Customer Sentiment Comparison



of Recalls by Model and Affected System



4

Filter(s) applied to the visualization(s):

Widget 1

Model Includes: Beaufort, Champlain, Hudson, Labrador, Salish

Widget 2

Model Includes: Beaufort, Champlain, Hudson, Labrador, Salish

Widget 3

Model Includes: Beaufort, Champlain, Hudson, Labrador, Salish

Widget 4

Sentiment Includes: Negative, Neutral, Positive