

Total Revenue

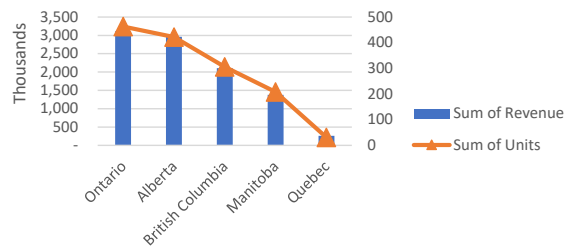
\$9,826,183

## SALES DASHBOARD

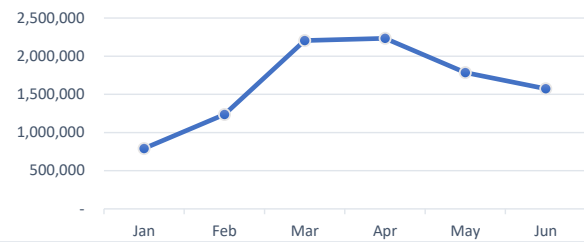
Total Units Sold

1430

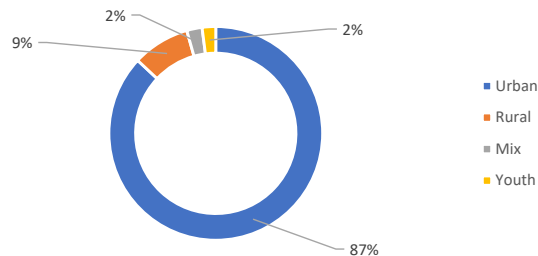
Sum of Revenue and Units Sold by States



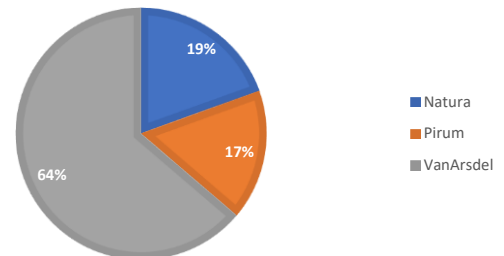
Sum of Revenue by Month



Revenue by Product Category



SUM OF REVENUE BY MANUFACTURERS



Segment	Sum of Revenue	Rank
All Season	<div></div>	5
Convenience	<div></div>	2
Extreme	<div></div>	3
Moderation	<div></div>	1
Productivity	<div></div>	4
Regular	<div></div>	8
Select	<div></div>	7
Youth	<div></div>	6

Months	Sum of Units	Rank
Jan	<div></div> 123	6
Feb	<div></div> 159	5
Mar	<div></div> 318	2
Apr	<div></div> 324	1
May	<div></div> 276	3
Jun	<div></div> 230	4