

# SALES DASHBOARD

Country ▼ Store\_Location ▼ Category ▼ Payment\_Method ▼ Date ▼

Todas ▼ Todas ▼ Todas ▼ Todas ▼ 01/01/2025 📅 31/12/2025 📅

Total Revenue  
**4,14 mill.**

Total Profit  
**959,29 mil**

Total Discounts Given  
**76,55 mil**

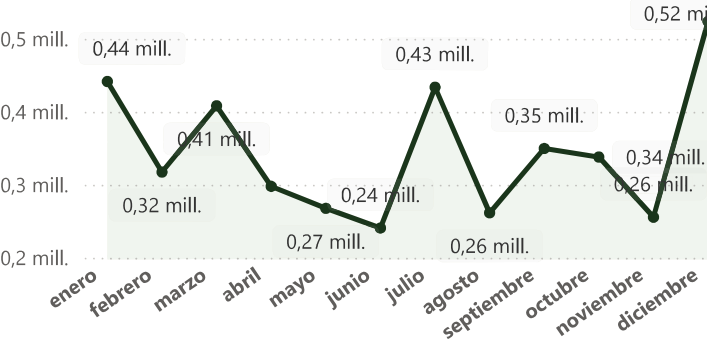
Total Orders  
**3 mil**

Average Order Revenue  
**1,38 mil**

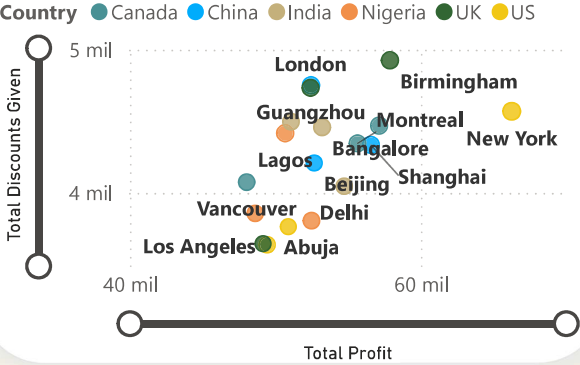
## Sales by Store Location



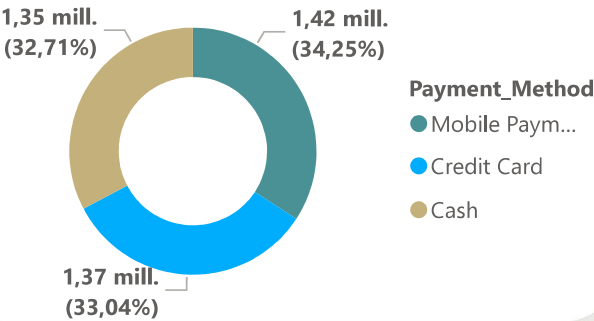
## Monthly Sales Trend



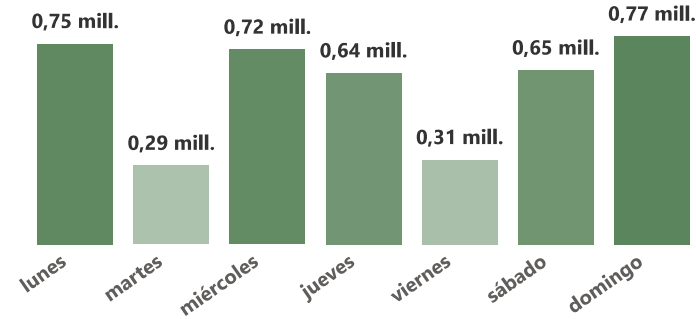
## Discounts Given vs Profit



## Revenue by Payment Method



## Daily Revenue Trend



## Total Revenue by Category

