

**Date:** 23/03/2021

**Roll No. :** 20BCE503

**Name:** Jaimik Chauhan

**Course Code and Name:** 2CS405 (Web Technologies)

**Practical No.:** 2

**AIM:**

- a) [Design a home page to display your resume using the HTML table tag.](#)

```
1. <html>
2.
3. <head>
4.     <title>Resume </title>
5.     <style>
6.         body {
7.             height: auto;
8.             width: auto;
9.         }
10.
11.         h3 {
12.             text-align: center;
13.         }
14.
15.         .contact {
16.             border: 2px solid black;
17.             width: auto;
18.             margin: 1%;
19.             padding: 5px;
20.             background-color: antiquewhite;
21.             height: max-content;
22.             text-align: center;
23.         }
24.
25.         .contact a {
26.             text-align: right;
27.         }
28.
29.         a {
30.             text-decoration: none;
31.         }
32.
33.         .title {
34.             margin: 2%;
35.             color: rgb(104, 104, 241);
36.             font-size: large;
37.             text-align: center;
38.             height: fit-content;
39.             width: auto;
40.         }
41.
42.         .summary p {
```

```

43.         text-align: left;
44.         margin: 2%;
45.
46.     }
47.
48.     .table {
49.         width: auto;
50.     }
51.
52.     .edu {
53.         padding: 1%;
54.     }
55.
56.     .skills {
57.         font-size: 18px;
58.     }
59.
60.     .h3 {
61.         font-size: 16px;
62.         background-color: antiquewhite;
63.         text-align: left;
64.         margin: 1%;
65.         color: grey;
66.         padding: 0.5%;
67.     }
68.
69.     .link {
70.         text-align: left;
71.     }
72.
73.     .link:hover {
74.         text-decoration: none;
75.     }
76.
77.     img {
78.         vertical-align: baseline;
79.     }
80.
81.     .space {
82.         margin: 15px;
83.     }
84. </style>
85. <!-- Latest compiled and minified CSS -->
86. <link rel="stylesheet" href="https://maxcdn.bootstrapcdn.com/boot
otstrap/3.3.7/css/bootstrap.min.css"
87.       integrity="sha384-
BVYiISIFeKldGmJRAkycuHAHRg32OmUcww7on3RYdg4Va+PmSTsz/K68vbdEjh4u" cro
ssorigin="anonymous">
88.
89. <!-- Latest compiled and minified JavaScript -->
90. <script src="https://maxcdn.bootstrapcdn.com/bootstrap/3.3.7/js
/bootstrap.min.js"
91.       integrity="sha384-
Tc5IQib027qvyjSMfHjOMaLkfuWVxZxUPnCJA7l2mCWNIPG9mGCD8wGNICPD7Txa"
92.       crossorigin="anonymous"></script>
93. <meta name="viewport" content="width=device-width, initial-
scale=1.0">
94. </head>
95.
96. <body>
97.

```

```

98.     <div class="contact">
99.
100.         <h3 style="text-align: center;">Jaimik Chauhan</h3>
101.         <hr />
102.         <a class="link" href="tel:8401563076"></a>
105.         <a class="link" href="mailto:jaimikchauhan10@gmail.com"><im
106.             g
107.             src="https://img.icons8.com/material-
108.             sharp/24/000000/important-mail.png" height="20px"
109.             width="20px" /></a>
110.         <a class="link" href="https://www.linkedin.com/in/jaimikcha
111.             uhan64/">
114.         </a>
115.         <a class="link" href="https://github.com/jaimik64"></a>
118.         <a class="link" href="https://twitter.com/Jaaamik"></a>
121.     </div>
122.     <div class="skills">
123.         <h4 class="h3" style="background-
124.             color: blanchedalmond;">Career Objective </h4>
125.         <ul>
126.             <li>Seeking a Position to utilize my skills and abillit
127.             ies in the Information Technology Industry that offer
128.             profesional growth while being resourceful, innovat
129.             ive and flexible.</li>
130.         </ul>
131.     </div>
132.     <h4 class="h3" style="background-
133.         color: blanchedalmond;">Education </h4>
134.     <div class="edu">
135.         <!-- <caption style="background-
136.             color: blanchedalmond;">Education </caption> -->
137.         <div class="table-responsive-sm">
138.             <table class="table">
139.                 <thead>
140.                     <tr>
141.                         <th scope="col">Qualification</th>
142.                         <th scope="col">Institution</th>
143.                         <th scope="col">Year</th>
144.                     </tr>
145.                 </thead>
146.                 <tbody>
147.                     <tr>
148.                         <td>SSC</td>
149.                         <td>Shree V.R.Karve HighSchool, Mehsana</td>
150.                         <td>2017</td>
151.                     </tr>
152.                     <tr>
153.                         <td>Diploma In Computer Engineering</td>
154.                         <td>Bhailalbhai Bhikhabhai Institute Of Tec
155.                         hnology, V.V.Nagar, Anand</td>
156.                     </tr>

```

```

145.         <td>2020</td>
146.     </tr>
147. </tbody>
148. </table>
149. </div>
150. </div>
151.
152. <h4 class="h3" style="background-
color: blanchedalmond;">Projects </h4>
153. <div class="edu">
154.     <div class="table-responsive-sm">
155.         <table class="table">
156.             <!-- <caption style="background-
color: blanchedalmond;">Projects </caption> -->
157.             <thead>
158.                 <tr>
159.                     <th scope="col">Project Name</th>
160.                     <th scope="col">Project-Site</th>
161.                     <th scope="col">Technology Used</th>
162.                     <th scope="col">Role</th>
163.                 </tr>
164.             </thead>
165.             <tbody>
166.                 <tr>
167.                     <td>Donation Management System</td>
168.                     <td><a href="https://scratchiest-
pulse.000webhostapp.com/">Donation System</a></td>
169.                     <td>PHP, HTML, Bootstrap, JavaScript</td>
170.                     <td>Team Leader</td>
171.                 </tr>
172.                 <tr>
173.                     <td>Yajman Restaurant</td>
174.                     <td><a href="https://yajmanrestaurant.com/"
>Yajman Restaurant & Banquet</a> </td>
175.                     <td>PHP, HTML, Bootstrap, JavaScript</td>
176.                     <td>Team Leader</td>
177.                 </tr>
178.             </tbody>
179.         </table>
180.     </div>
181. </div>
182. <div class="skills">
183.     <h3 class="h3" style="background-
color: blanchedalmond;">Skills </h3>
184.
185.     <ul>
186.         <li>PHP</li>
187.         <li>Database Manager</li>
188.         <li>HTML</li>
189.         <li>CSS</li>
190.         <li>Bootstrap</li>
191.         <li>JavaScript</li>
192.     </ul>
193. </div>
194.
195. <div class="skills">
196.     <h3 class="h3" style="background-
color: blanchedalmond;">Hobbies </h3>
197.
198.     <ul>
199.         <li>Reading</li>

```






```

200.         <li>Learning Languages</li>
201.         <li>Listening To Music</li>
202.     </ul>
203. </div>
204. </body>
205.
206. </html>

```

## Output :

Jaimik Chauhan

Career Objective

- Seeking a Position to utilize my skills and abilities in the Information Technology Industry that offer profesional growth while being resourceful, innovative and flexible.

Education

Qualification	Institution	Year
SSC	Shree V.R.Karve HighSchool, Mehsana	2017
Diploma In Computer Engineering	Bhailalbhai Bhikhabhai Institute Of Technology, V.V.Nagar, Anand	2020

Projects

Project Name	Project-Site	Technology Used	Role
Donation Management System	<a href="#">Donation System</a>	PHP, HTML, Bootstrap, JavaScript	Team Leader
Yajman Restaurant	<a href="#">Yajman Restaurant &amp; Banquet</a>	PHP, HTML, Bootstrap, JavaScript	Team Leader

Skills

- PHP
- Database Manager
- HTML
- CSS
- Bootstrap
- JavaScript

Hobbies

- Reading
- Learning Languages
- Listening To Music

- b) Create an HTML Page which contains the two frameset tag. One frame contains navigation links for web pages and the second frame displays the information about the respective web pages when navigation link of a particular web page is clicked.

**Code :**

- Index.html :

```
1. <!DOCTYPE html>
2.
3. <html>
4.
5. <head>
6.     <title>Frame Tag</title>
7.     <meta name="viewport" content="width=device-width, initial-
8.         scale=1.0">
9.     <script src="https://ajax.googleapis.com/ajax/libs/jquery/3.5.1/j
10.         query.min.js"></script>
11. </head>
12.
13. <frameset cols="15%,*" id="link" border="2px solid black">
14.     <frame name="f1" scroll="no" id="hde" src="f1.html" />
15.     <frame name="f2" src="f2.html" />
16. </frameset>
17. <script>
18.     $(document).ready(function () {
19.         $("#hde").click(function () {
20.             $("#drp").toggle();
21.         });
22.     });
23. </script>
24. </html>
```

- F1.html :

```
1. <html>
2.
3. <head>
4.     <title>Frame 1</title>
5.     <script src="https://ajax.googleapis.com/ajax/libs/jquery/3.5.1/j
6.         query.min.js"></script>
7.
8.     <style>
9.         body {
10.             background-color: antiquewhite;
11.         }
12.         a {
13.             display: block;
14.             text-decoration: none;
15.             padding: 2%;
16.         }
17.         a:hover {
18.             color: black;
19.         }
```

```

20.         text-decoration: none;
21.     }
22.
23.     a::after {
24.         color: antiquewhite;
25.     }
26.
27.     footer {
28.         color: white;
29.         height: max-content;
30.         width: auto;
31.         margin: 1%;
32.         padding: 5px;
33.         text-align: center;
34.     }
35.
36.
37.     #menu {
38.         height: 65%;
39.         width: auto;
40.     }
41.
42.     #drp {
43.         text-align: left;
44.     }
45. </style>
46.
47. <meta name="viewport" content="width=device-width, initial-
scale=1.0">
48.
49. </head>
50.
51. <body>
52.     <div id="menu" function="he">
53.         <h2>Menu</h2>
54.         <a target="f2" href="p1.html">View Practical-1</a>
55.         <a target="f2" href="resume.html">View Practical-2 </a>
56.         <a target="f2" href="https://scratchiest-
pulse.000webhostapp.com/">View Project-1</a>
57.         <a href="#" id="drop">View Imprtant Links</a>
58.         <div id="drp">
59.             <ul>
60.                 <a target="f2" href="https://lms.nirmauni.ac.in/">
61.                     <li>LMS</li>
62.                 </a>
63.
64.                 <a target="f2" href="https://erp.nirmauni.ac.in/nir
malive">
65.                     <li>ERP</li>
66.                 </a>
67.             </ul>
68.         </div>
69.     </div>
70.     <script>
71.         $(document).ready(function () {
72.             $("#drp").hide();
73.             $("#drop").click(function () {
74.                 $("#drp").toggle();
75.             });
76.         });
77.     </script>

```

```

78.     <footer>
79.         <hr>
80.         <a class="link" target="blank" href="tel:8401563076"></a>
83.         <a class="link" target="blank" href="mailto:jaimikchauhan10
84.             @gmail.com"></a>
88.         <a class="link" target="blank" href="https://www.linkedin.c
89.             om/in/jaimikchauhan64/">
92.         </a>
93.         <a class="link" target="blank" href="https://github.com/jai
94.             mik64"></a>
97.         <a class="link" target="blank" href="https://twitter.com/Ja
98.             aimik"></a>
101.     </footer>
102. </body>
103. </html>

```

- F2.html :

```

1. <html>
2.
3. <head>
4.     <title>Frame 2</title>
5.     <style>
6.         body {
7.             text-align: center;
8.             background-color: antiquewhite;
9.
10.        }
11.
12.        h2 {
13.            font-size: 40px;
14.        }
15.
16.        h3 {
17.            font-size: 32px;
18.        }
19.    </style>
20. </head>
21.
22. <body>
23.     <div>
24.         <h2>Welcome to Website</h2>
25.     </div>
26.     <h3><strong>Note : </strong>
27.         Click Side Menu To Explore Website</h3>
28. </body>

```

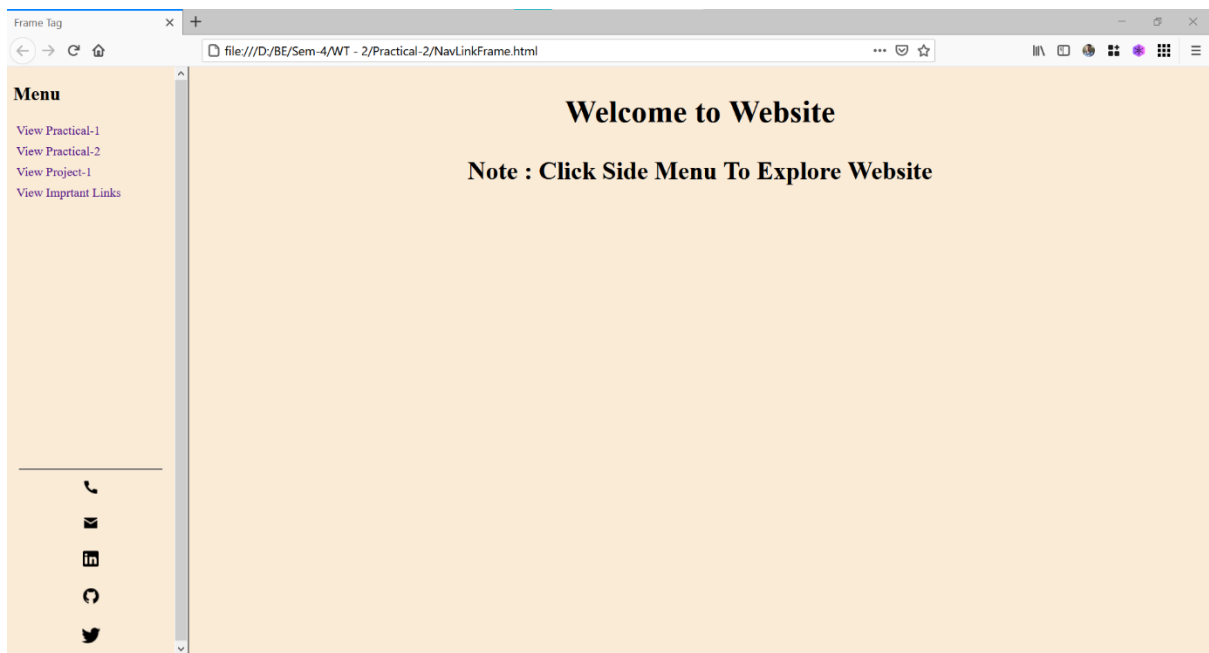


```

29. <script>
30.     $(document).ready(function () {
31.         $("#drp").hide();
32.         $("#drop").click(function () {
33.             $("#drp").toggle();
34.         });
35.     });
36. </script>
37.
38. </html>
39.

```

## Output :



**Conclusion :** Learn New Tags To Create Table in HTML, Create Multiple Frame In HTML.  
How to Use Bootstrap in Website.