

Implementation of login and registration using Auth0 and Microsoft Identity

Introduction:

The implementation of login and registration functionality is a critical aspect of many web applications, ensuring secure access for users. In this report, I discuss the integration of Auth0 and Microsoft Identity platforms for authentication and authorization purposes, utilizing Next.js as the frontend framework. Auth0 provides a robust identity management platform, while Microsoft Identity, particularly Azure AD, offers enterprise-grade user management solutions.

Technologies used:

Auth0: A flexible, easy-to-use authentication and authorization service, providing features such as single sign-on, social login, and multi-factor authentication.

Microsoft Identity (Azure AD): A cloud-based identity and access management service provided by Microsoft, offering features like authentication, user management, and security.

Advantages:

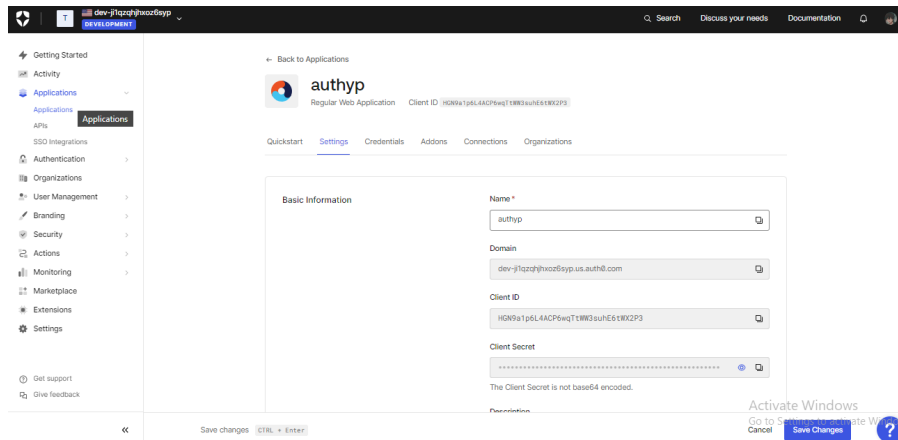
- Both Auth0 and Microsoft Identity offer industry grade security features, including multi-factor authentication and identity protection.
- The cloud-based nature of Auth0 and Azure AD ensures scalability to accommodate growing user bases.
- Integration with multiple identity providers and authentication methods provides flexibility for users to choose their preferred login options.
- Implementing the authentication is generally very easy and hassle free since they come with a detailed user manual.
- Auth0 comes with a high level of customization allowing companies to design login interfaces as they like.

Implementation overview

1. Setting up Auth0:

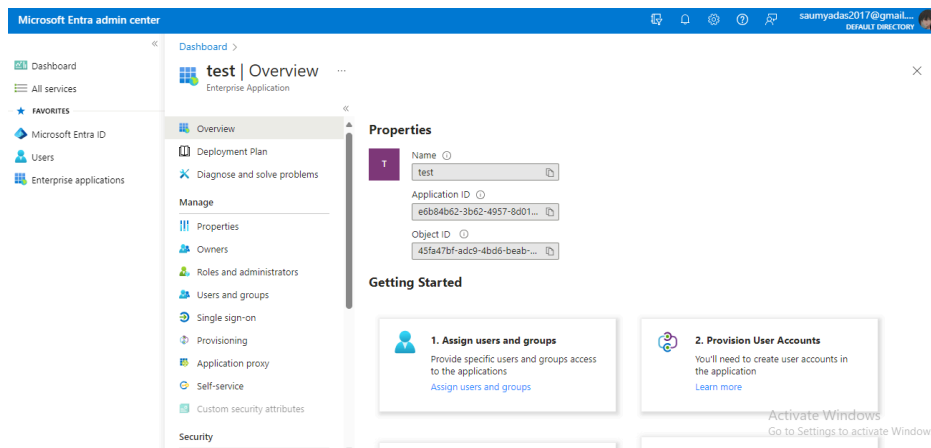
- a. Registered the application on the Auth0 dashboard to obtain client credentials.

- b. Configured authentication settings such as allowed callback URLs, allowed logout URLs, and application URLs.
- c. Implemented Auth0 SDK in the Next.js application for login, registration, and authentication flows.



2. Setting up Microsoft identity:

- a. Registered the application on Azure AD platform to get the secret keys.
- b. Configured Auth0 enterprise using those secret keys



3. Next.js setup:

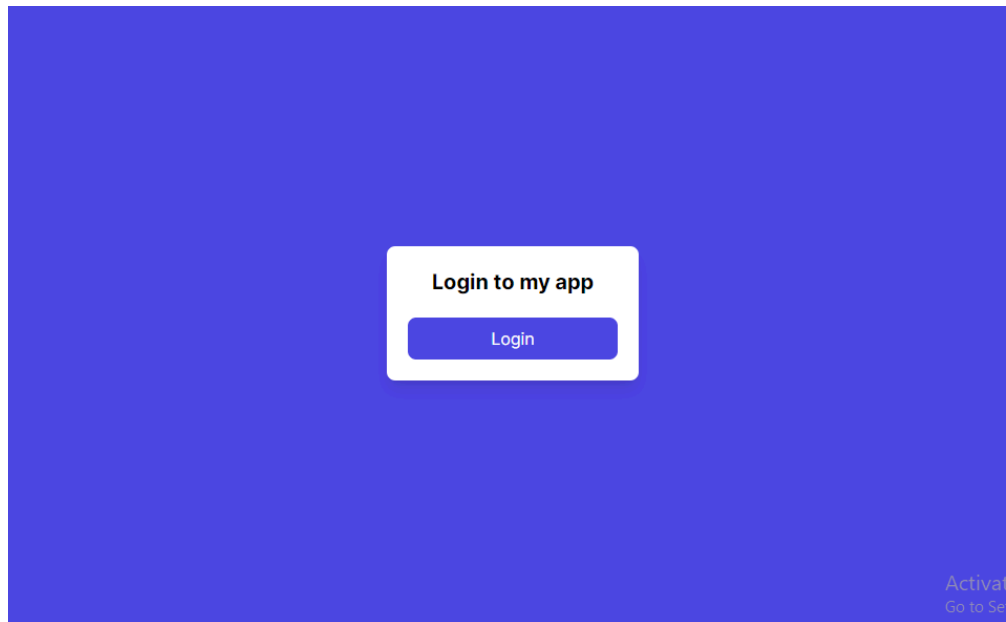
- a. Integrate Auth0 SDK or Microsoft Identity SDK to handle authentication and authorization logic.
- b. Created to sections based on whether an user is logged in, this was achieved using conditional rendering.

- c. Build components for the user interface using TypeScript

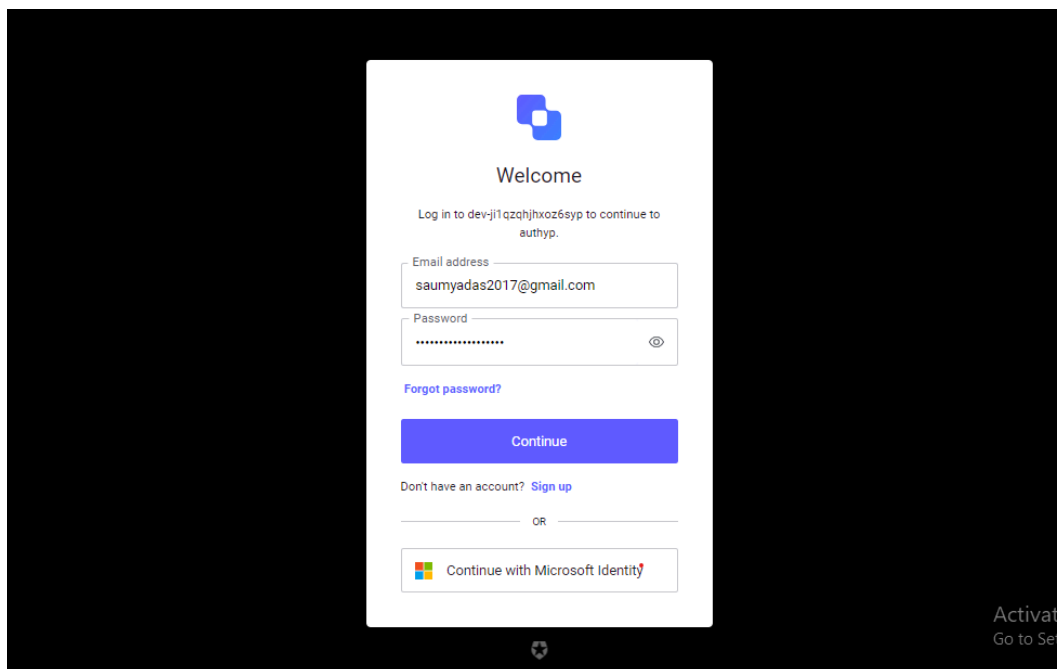
```
1 // app\api\auth\[auth0]\route.ts
2
3 import { handleAuth } from '@auth0/nextjs-auth0';
4
5 export const GET = handleAuth();
6
7
8 //page.tsx
9
10 'use client';
11
12 import Image from "next/image";
13 import { useUser } from "@auth0/nextjs-auth0/client";
14 import { Button } from "../components/Button";
15 import { Profile } from "../components/Profile";
16 import { Box } from "../components/Box";
17
18 export default function Home() {
19
20   const { user, error, isLoading } = useUser();
21   if (error) return <div>{error.message}</div>;
22
23   return (
24     <div className="h-screen flex items-center justify-center">
25       {user ? (
26         <Box height="h-[12rem]">
27           <Profile user={user}/>
28         </Box>
29       ) : (
30
31         <Box height="h-[8rem]">
32           <h1 className="text-xl font-bold">
33             Login to my app
34           </h1>
35           <Button
36             label={isLoading ? "Loading..." : "Login"}
37             redirect="/api/auth/login"
38             disabled={isLoading}
39           />
40         </Box>
41
42       )}
43     </div>
44   );
45 }
```

User guide:

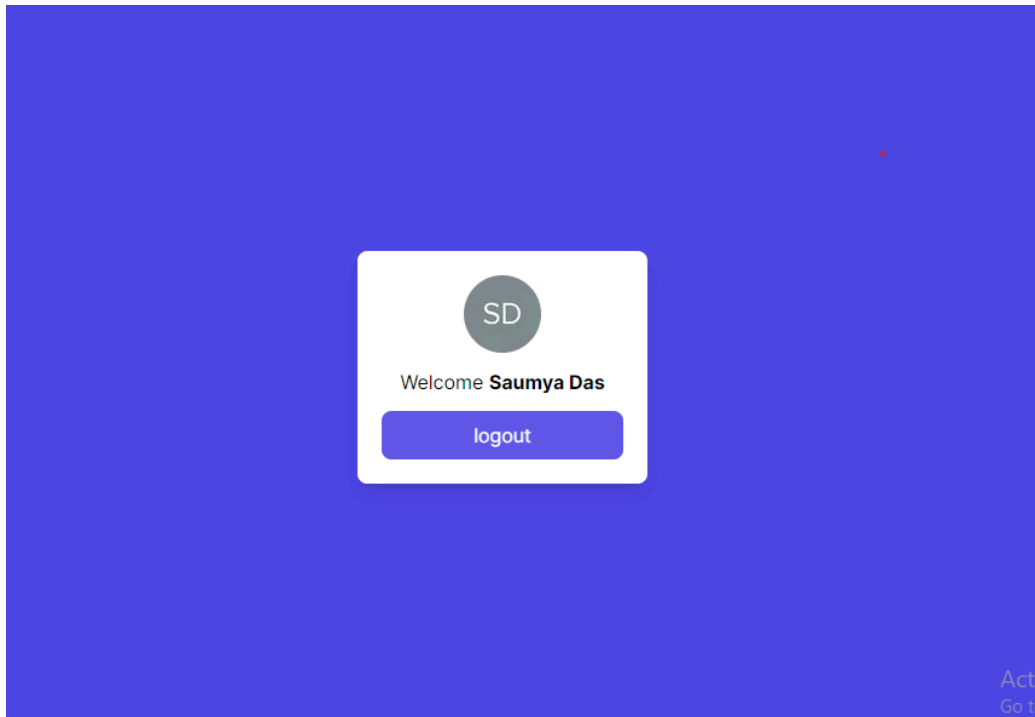
- a. **Login:** To login to the app, an user needs to click on the login button



- b. **Microsoft identity:** In the next steps, if the user selects Microsoft login, he/she needs to enter his/her Microsoft account credentials.



- c. **Success:** If the login is successful, the user will see a box with a welcome message.



Conclusion:

The integration of Auth0 and Microsoft Identity platforms, along with Next.js, enables the development of robust and secure login and registration functionality for web applications. By leveraging the features provided by these platforms, developers can focus on building user-friendly experiences while ensuring the highest standards of security and scalability.

Resources:

www.stackoverflow.com

www.youtube.com

[Auth0: Secure access for everyone. But not just anyone.](#)

<https://aad.portal.azure.com>