

CREDIT CARD TRANSACTION REPORT

Week_Start_Date

All

55M

Sum of Revenue

45M

Sum of Total_Trans_Amt

7.84M

Sum of Interest_Earned

656K

Sum of Total_Trans_Vol

Med

Low

High

Silver

Blue

Gold

Platinum

Q4

Q3

Q2

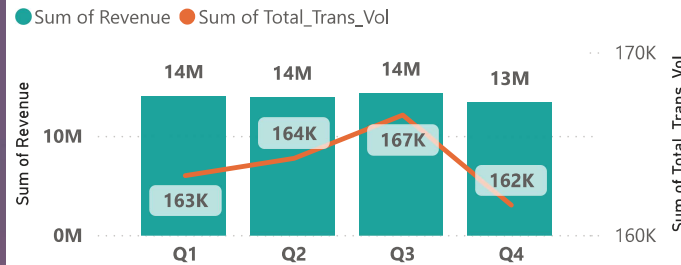
Q1

F

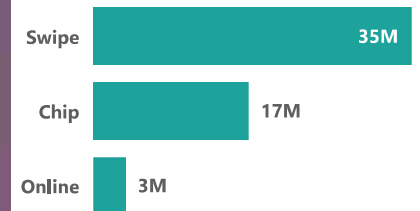
M

Card_Category	Sum of Revenue	Sum of Total_Trans_Amt	Sum of Interest_Earned
Blue	46139398	36957875	6,495,887.74
Gold	2454072	2024078	373,784.16
Platinum	1135608	953314	161,629.05
Silver	5586332	4586746	812,081.28
Total	55315410	44522013	7,843,382.23

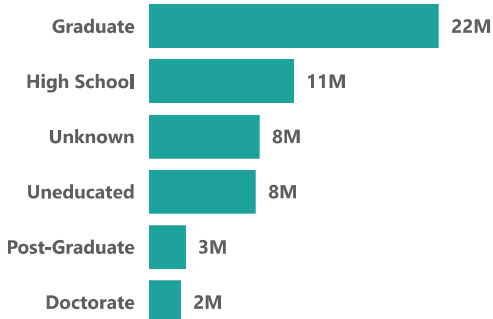
QTR revenue and total trans count



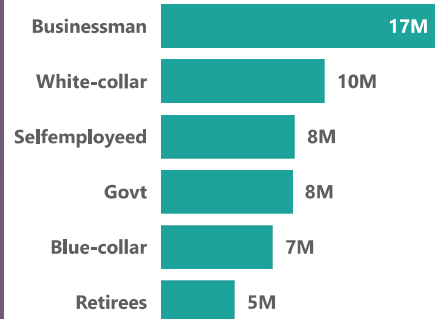
Revenue by Chip Type



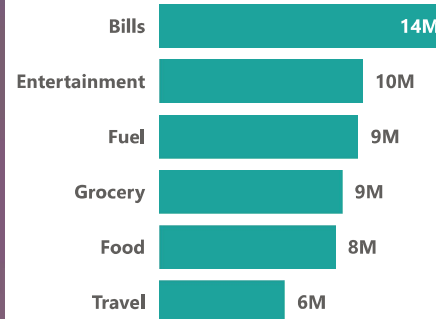
Revenue by education type



Revenue by Customer Job Type



Revenue by Expenditure Type



Revenue by Card Category

