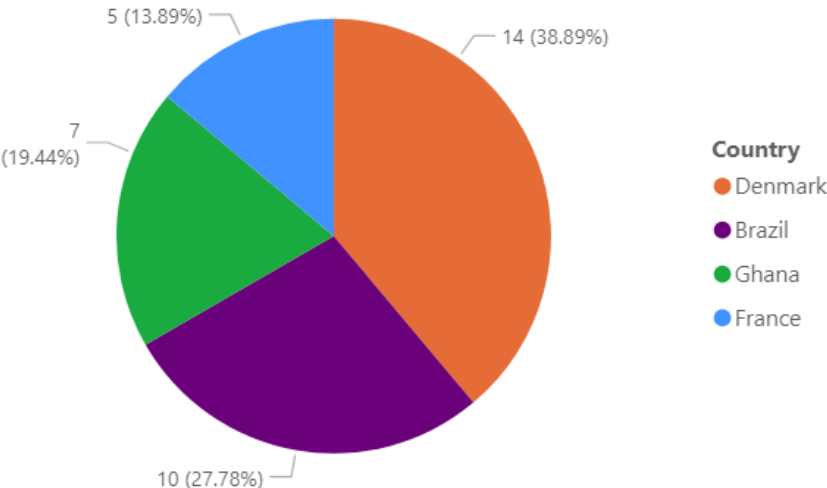


# Assignment 1 - Business Data Analysis

## Country wise Account holder name

Country	Account Name
Ghana	Abbott-Ferry
Brazil	Batz, Lesch and Wiza
Denmark	Deckow, Block and Rath
France	Erdman and Sons
Brazil	Fay Inc
France	Franecki, Wisozk and O'Connell
Denmark	Gerhold, Douglas and Weissnat
Ghana	Gibson-Corwin
Ghana	Gutmann, Powlowski and Gusiko
Denmark	Heaney, Koelpin and Waters
Denmark	Hilpert-O'Keefe
Denmark	Homenick Inc
Denmark	Johns-Friesen
Denmark	Kemmer, Streich and Kunze
Ghana	Kiehn and Sons
Ghana	Kilback, Greenfelder and Dare
Brazil	Kuhic, Torphy and Hudson
Brazil	Lebsack, Block and Hudson
Denmark	McGlynn-Padberg
Denmark	Metz Inc
Denmark	Murazik, Swift and Cassin
France	Nolan, Miller and Windler

## Count of Account Number by Country



## Country

Brazil	Canada	China
Denmark	France	Germany
Ghana	Greece	India

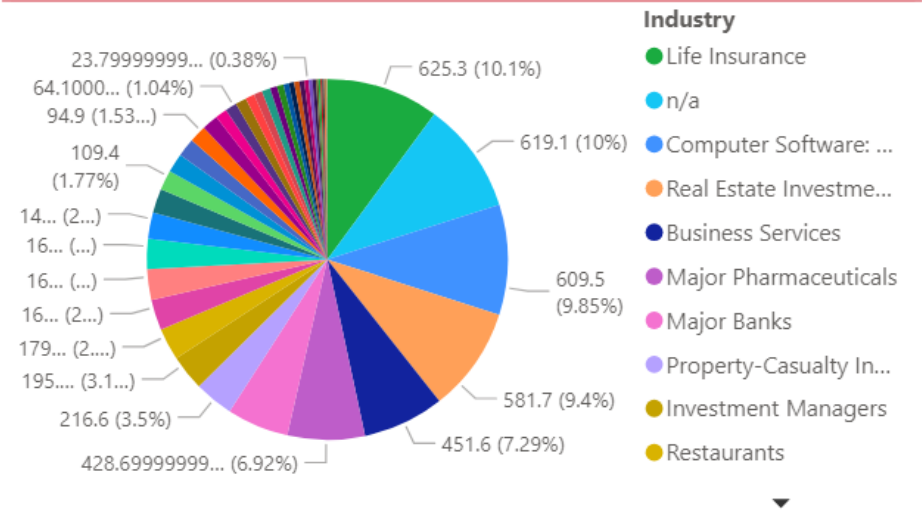
## Count of Account number against the Country

Country	Count of Account Number
France	5
Ghana	7
Brazil	10
Denmark	14
Total	36

## Country wise Average profitable margin

Country	Industry	Average Profitable Margin
Brazil	Business Services	
Brazil	Clothing/Shoe/Accessory Stores	
Brazil	Computer Software: Prepackaged Software	
Brazil	Major Chemicals	
Brazil	Precious Metals	
Brazil	Real Estate	
Brazil	Restaurants	
Brazil	Savings Institutions	
Brazil	Transportation Services	
Canada	Biotechnology: Commercial Physical & Biological Research	
Canada	Home Furnishings	
Canada	Industrial Machinery/Components	
Total		

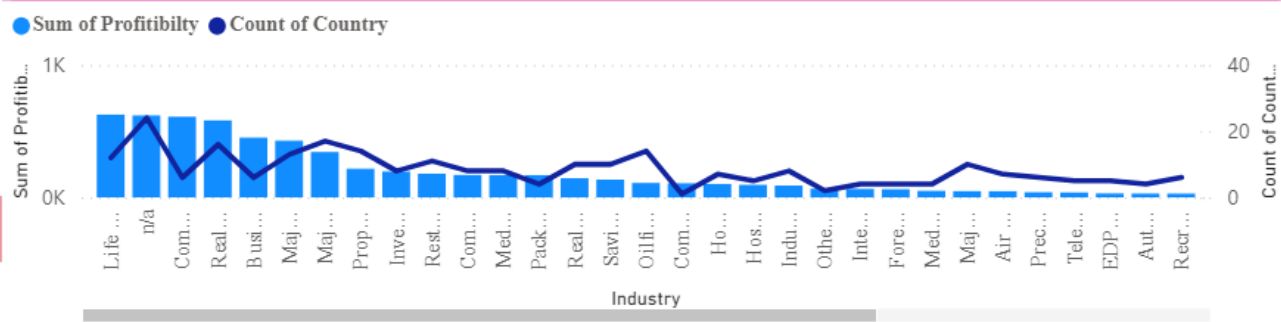
## Sum of Profitabilty by Industry



## Country

Brazil	Canada	Country	China
Denmark	France		Germany
Ghana	Greece		India

## Sum of Profitabilty and Count of Country by Industry



## Sum of Value by Country

