

National Institute of Technology Silchar


An Institute of National Importance

Grade Card**Bachelor of Technology**Name : **JAKARIA HUSSAIN TAPADAR** Regn No.: **1815098**Semester : **FIRST** Branch: **COMPUTER SCIENCE & ENGG.** Exam held in : **NOV-DEC 2018**

COURSE NUMBER	COURSE NAME	CREDIT	GRADE
CH -101	Chemistry	04	BB
MA -101	Mathematics- I	04	BC
CS -101	Introduction to Programming	04	BB
EC -101	Basic Electronics	04	BC
CE -102	Environmental Science & Engg	03	BC
CH -111	Chemistry Lab.	02	AB
CS -111	Programming Lab.	02	AA
EC -111	Basic Electronics Lab.	02	AA
ME -111	Workshop Practice	02	AB
—	Extra Academic Activities (EAA) NSS	Non Credit	PP

Total Credit : **27**Semester Grade Point Average (SGPA) : **8.04**

Date: 15 Oct. 2019

Prepared by : Verified by : 

Asstt. Registrar (Acad)

Grading Systems

GRADE	GRADE POINTS	DESCRIPTION OF PERFORMANCE	GRADE	GRADE POINTS	DESCRIPTION OF PERFORMANCE
AA	10	Outstanding	CD	5	Below Average
AB	9	Excellent	DD	4	Marginal
BB	8	Very Good	F	0	Very poor
BC	7	Good	W	0	Lack of Attendance
CC	6	Average	I	-	Transitional

National Institute of Technology Silchar

An Institute of National Importance

Grade Card**Bachelor of Technology**

Name : JAKARIA HUSSAIN TAPADAR

Regn No.1815098

Semester : SECOND

Branch: COMPUTER SCIENCE
& ENGG.

Exam held in : MAY 2019



COURSE NUMBER	COURSE NAME	CREDIT	GRADE
PH -101	Physics	04	BC
MA -102	Mathematics- II	04	AB
ME -101	Engineering Mechanics	04	BB
EE -101	Basic Electrical Engineering	04	BC
HS -101	Communicative English	03	BB
CE -101	Engineering Graphics & Design	03	BB
PH -111	Physics Lab.	02	BC
EE -111	Basic Electrical Engineering Lab.	02	AB
HS -111	Language Lab.	02	AB
---	Extra Academic Activities (EAA) YOGA	Non Credit	PP

Total Credit : 28

Semester Grade Point Average (SGPA) : 7.93

Cumulative Grade Point Average (CGPA) : 7.98

Date: 05 December 2019

Prepared by : Verified by : 

Asstt. Registrar, (Acad)

Grading Systems

GRADE	GRADE POINTS	DESCRIPTION OF PERFORMANCE	GRADE	GRADE POINTS	DESCRIPTION OF PERFORMANCE
AA	10	Outstanding	CD	5	Below Average
AB	9	Excellent	DD	4	Marginal
BB	8	Very Good	F	0	Very poor
BC	7	Good	W	0	Lack of Attendance
CC	6	Average	I	-	Transitional