

FUNCTIONAL SPECIFICATIONS DOCUMENT

Requirements

1. User management

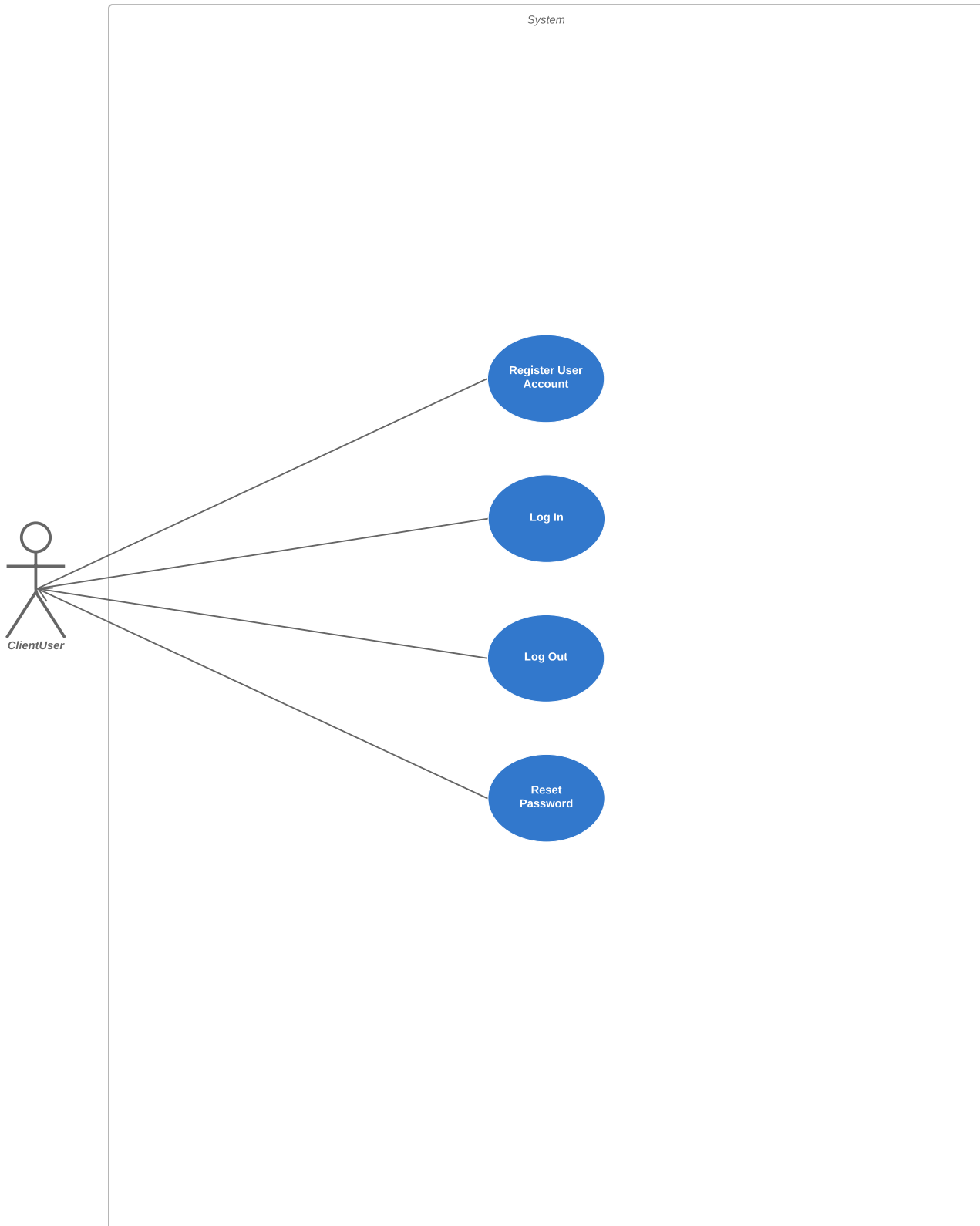
1. The system will allow client users to register one user account per pre-existing client company that shall be the sole client user account associated with said client company.
2. The system will allow client users to log in to their user account using their registered email address and password.
3. The system will allow customers to log out from their user account.
4. The system will allow customers to reset their password.

2. Campaign management

1. The system will allow client users to create a new campaign, which will initially be stored as a draft.
2. The system will allow client users to approve a campaign draft, making said campaign eligible for activation and giving it the status "Inactive".
3. The system will allow client users to activate a campaign with the "Inactive" status, marking it "Active". An active campaign shall be visible to the general public, and eligible for purchase after and before its start and end dates, respectively.
4. The system will allow client users to deactivate a campaign with the "Active" status.
5. The system will allow client users to view an overview of all campaigns.
6. The system will allow client users to filter the overview of campaigns based on campaign status, campaign category, and/or campaign type.
7. The system will allow client users to view the data of any existing campaign.
8. The system will allow client users to edit the data of an existing, non-archived campaign.
9. The system will allow client users to archive a campaign.
10. The system will allow client users to delete a campaign if it has never been activated.

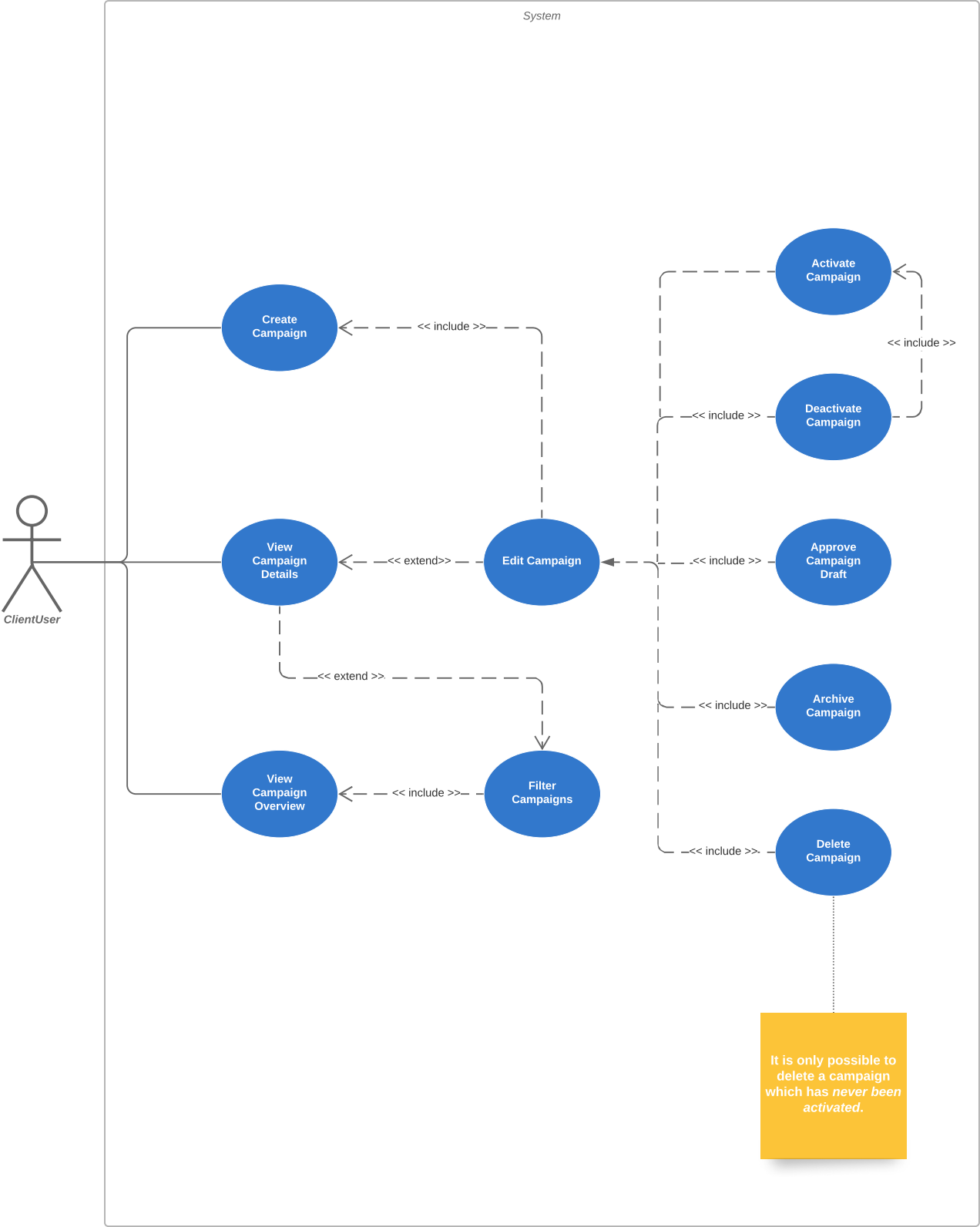
User Management

Jon Arild Karlsen | October 15, 2019



Campaign Management

Jon Arild Karlsen | October 15, 2019



Customer Portal Home

Jon Arild Karlsen | October 19, 2019

←

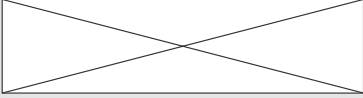
→

↺

⬆

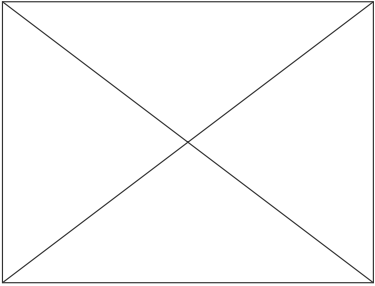
http://merchant.groupomania.com

[Get Started!](#)

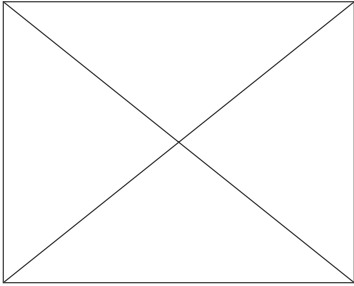


[Log In](#)

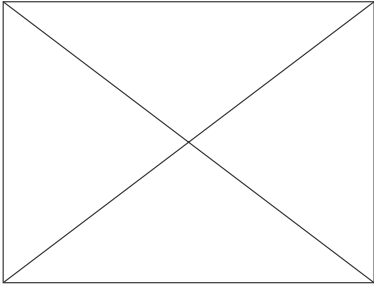
Lorem ipsum dolor sit amet, consetetur sadipscing elitr, sed



Lorem ipsum dolor sit amet,
consetetur sadipscing elitr, sed



Lorem ipsum dolor sit amet,
consetetur sadipscing elitr, sed



Lorem ipsum dolor sit amet,
consetetur sadipscing elitr, sed

Contact us to get started today!

Lorem

Link

Link

Link

Ipsum

Link

Link

Link

Dolor

Link

Link

Link

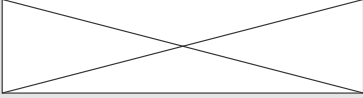
Log In

Jon Arild Karlsen | October 19, 2019

Groupomania

http://merchant.groupomania.com

[Get Started!](#)



[Log In](#)

Log In

Email address

Password

[Forgot your password?](#)

Submit

...

[Don't have an account? Get started now!](#)

Lorem

Link

Link

Link

Ipsum

Link

Link

Link

Dolor

Link

Link

Link

Register #2

Jon Arild Karlsen | October 19, 2019

← → ↺ ⬆

Groupomania

http://merchant.groupomania.com/registration?company_id=123456

[Get Started!](#)[Log In](#)

User Account Registration

Please enter the following information to complete your registration as a client user of {{COMPANY_NAME}}.

First Name

Email Address

Last Name

Password

Confirm Password

Submit

Lorem

Link

Link

Link

Ipsum

Link

Link

Link

Dolor

Link

Link

Link

Register #3

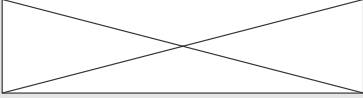
Jon Arild Karlsen | October 19, 2019

← → ↺ ⬆

Groupomania

http://merchant.groupomania.com/registration/success

[Get Started!](#)



[Log In](#)

Registration

Success!

Thanks for registering! A confirmation email has been sent to your email address. Please follow the link in the email to activate your account and log in. You can follow the link below to proceed directly to your email client.

[Click this link to open your email client!](#)

Lorem	Ipsum	Dolor
Link	Link	Link
Link	Link	Link
Link	Link	Link

Jon Arild Karlsen | October 19, 2019

Jon Arild Karlsen | October 19, 2019

The screenshot shows a web browser window with the title 'Groupomania'. The address bar contains the URL 'http://merchant.groupomania.com'. The main content area is light gray and mostly empty. In the center, there is a large white rectangle with a black border and a black 'X' drawn across it. To the right of this rectangle, there is a blue, underlined text link that says 'Log Out'.

Campaign Overview

New View Edit Activate Deactive Archive Delete

[illegible]

Status ▼ Category ▼ Type ▼ Apply filter

[<< Prev](#) [1](#) [2](#) [3](#) [4](#) [5](#) [6](#) [7](#) [8](#) [9](#) [10](#) [Next >>](#)

Lorem

Link

Link

Link

Ipsum

Link

Link

Link

Dolor

Link

Link

Link

Campaign Management - Create/Edit Campaign

Jon Arild Karlsen | October 19, 2019

← → ↺ ⬆

Groupomania

http://merchant.groupomania.com/campaigns/

Log Out

Campaign Name

Start Date

1/1/10

End Date

1/1/10

4

▲ ▼

For how many days after expiry should the campaign be viewable (0-4)?

Categories

☒

Option 1

☐

Option 2

☐

Option 3

Campaign Type

☐

Option 1

☒

Option 2

☐

Option 3

Service Provider Address

Activity Difficulty (if applicable)

Description

B *I* U

☒ Limited number of redeemable offers? If yes, enter quantity below.

75

Available quantity.

List Price

Percent discount

▲ ▼

Amount Discount

Please enter only one; the system will automatically calculate the other and update the corresponding field.

Drag images here, or use the "Browse" button to select images for upload.

Upload

Enter search tags here, separated by a comma.

Tags

Create Campaign

1

If viewing/editing an existing campaign, this button would change to say "Edit Campaign".

Lorem

Link

Link

Link

Link

Link

Link

Dolor

Link

Link

Link

