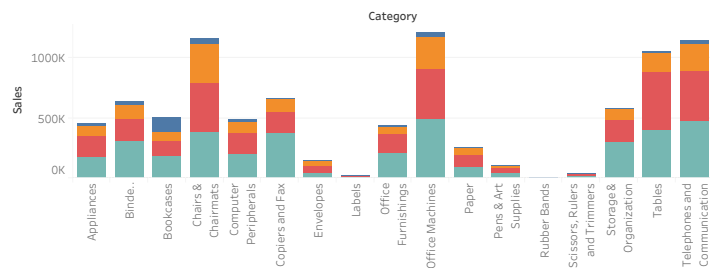


Year of Order Date

2014 2016

2015 2017

Sales in different categories by year



State

Alabama North Carolina

Arizona Oregon

Arkansas South Carolina

California Tennessee

Colorado Utah

Florida Virginia

Georgia Washington

Idaho Wyoming

Kentucky

Louisiana

Mississippi

Montana

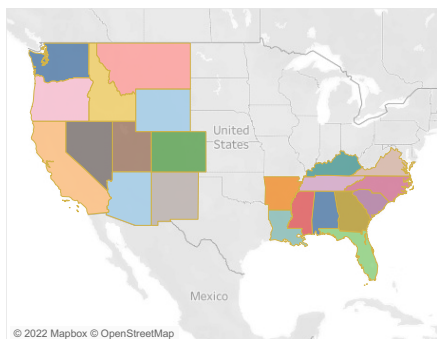
Nevada

New Mexico

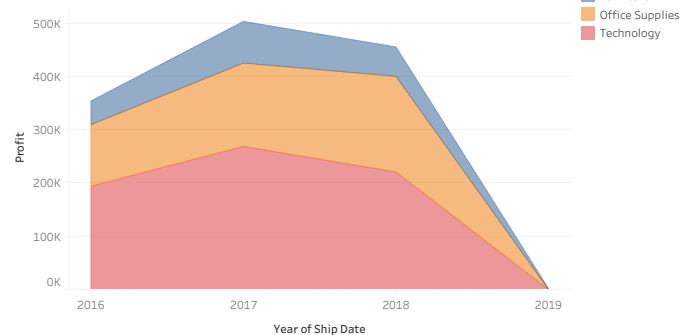
Profit

-29,364 33,618

Sheet 2



Profit by Department over year



Order Quantity by Profit according to ship date

