

2024-25 REG.
SEASON SCHEDULE

DATE	OPPONENT	SCORE	RECORD
10/23	@ Pistons	115-109 W	1-0
10/25	@ Knicks	98-123 L	1-1
10/27	vs. 76ers	114-118* L	1-2
10/28	@ Magic	115-119 L	1-3
10/30	vs. Celtics	135-132* W	2-3
11/1	@ Pelicans	118-125 L	2-4
11/4	@ Mavericks	134-127 W	3-4
11/6	vs. Magic	118-111 W	4-4
11/8	@ Hornets	83-103 L	4-5
11/10	vs. Knicks	132-121 W	5-5
11/13	@ Magic	90-94 L	5-6
11/15	vs. Heat	111-124 L	5-7
11/17	vs. Heat	119-110 W	6-7
11/18	@ Raptors	119-130 L	6-8
11/20	@ Rockets	113-130 L	6-9
11/22	@ Bucks	117-129 L	6-10
11/24	vs. Wizards	115-103 W	7-10
11/25	vs. Pelicans	114-110 W	8-10
11/27	vs. Trail Blazers	121-114 W	9-10
11/29	vs. Pistons	106-130 L	9-11
12/1	@ Grizzlies	121-136 L	9-12
12/3	@ Raptors	111-122 L	9-13
12/4	@ Nets	7:30 pm --	--
12/6	@ Bulls	8:00 pm --	--
12/8	vs. Hornets	5:00 pm --	--
12/13	@ 76ers	7:00 pm --	--
12/15	vs. Pelicans	5:00 pm --	--
12/19	@ Suns	9:00 pm --	--
12/22	@ Kings	6:00 pm --	--
12/23	@ Warriors	10:00 pm --	--
12/26	vs. Thunder	7:00 pm --	--
12/27	@ Celtics	7:30 pm --	--
12/29	@ Celtics	6:00 pm --	--
12/31	vs. Bucks	3:00 pm --	--
1/2	@ Heat	7:30 pm --	--
1/4	vs. Suns	7:00 pm --	--
1/6	@ Nets	7:30 pm --	--
1/8	vs. Bulls	7:00 pm --	--
1/10	vs. Warriors	7:00 pm --	--
1/12	@ Cavaliers	6:00 pm --	--
1/14	vs. Cavaliers	7:00 pm --	--
1/16	@ Pistons	7:00 pm --	--
1/18	vs. 76ers	7:00 pm --	--
1/23	vs. Spurs	2:00 pm --	--
1/25	@ Spurs	12:00 pm --	--
1/29	vs. Pistons	7:00 pm --	--
2/1	vs. Hawks	5:00 pm --	--
2/3	@ Jazz	9:00 pm --	--
2/4	@ Trail Blazers	10:00 pm --	--
2/6	@ Clippers	10:30 pm --	--
2/8	@ Lakers	4:00 pm --	--
2/11	vs. Knicks	7:30 pm --	--
2/12	@ Wizards	7:00 pm --	--
2/20	vs. Grizzlies	7:00 pm --	--
2/23	vs. Clippers	5:00 pm --	--
2/24	vs. Nuggets	7:00 pm --	--
2/26	vs. Raptors	7:00 pm --	--
2/28	@ Heat	8:00 pm --	--
3/2	vs. Bulls	5:00 pm --	--
3/4	vs. Rockets	7:00 pm --	--
3/6	@ Hawks	7:30 pm --	--
3/8	@ Hawks	7:30 pm --	--
3/10	@ Bulls	8:00 pm --	--
3/11	vs. Bucks	7:00 pm --	--
3/14	@ 76ers	7:00 pm --	--
3/15	@ Bucks	8:00 pm --	--
3/17	@ Timberwolves	8:00 pm --	--
3/19	vs. Mavericks	7:00 pm --	--
3/20	vs. Nets	7:00 pm NBA TV	--
3/22	vs. Nets	5:00 pm NBA TV	--
3/24	vs. Timberwolves	7:00 pm --	--
3/26	vs. Lakers	7:30 pm --	--
3/27	@ Wizards	7:00 pm --	--
3/29	@ Thunder	8:00 pm --	--
3/31	vs. Kings	7:00 pm --	--
4/2	vs. Hornets	7:00 pm --	--
4/4	vs. Jazz	7:00 pm --	--
4/6	@ Nuggets	8:00 pm --	--
4/8	vs. Wizards	7:00 pm --	--
4/10	vs. Cavaliers	7:00 pm --	--
4/11	vs. Magic	7:00 pm --	--
4/13	@ Cavaliers	1:00 pm --	--

All Times Indiana Time (I)
* Overtime Periods

2024-25 REG. SEASON RECORD BY MONTH

Oct: (2-3); Nov: (7-8); Dec: (0-2)

INDIANA PACERS (9-13) at BROOKLYN NETS (9-13)



December 4, 2024 - Barclays Center - 7:30 pm EST
Regular Season Game #23 - Away Game #13
TV: FanDuel Sports Network
Radio: Elevance Health Radio Network/107.5 The Fan



PROBABLE STARTERS

PLAYER / 2024-25 REGULAR SEASON AVERAGES

NOTES

#00 **Bennedict Mathurin**

SF • 6-6 • 210 • Arizona/Canada • 3rd Season

GP/GS	PPG	RPG	APG	SPG	BPG	MPG
22/17	18.5	6.6	1.8	0.7	0.3	32.6
Career vs. Brooklyn Nets						
4/0	20.3	4.5	1.5	0.5	0.3	27.8

Has posted eight games with 20 or more points over his last 16 outings...Set new career highs with 38 points and seven 3-pointers in the win over New York, 11/10...Finished with 30 points and 11 rebounds in 43 minutes off the bench in the win over Boston, 10/30. He became the first Pacers player since Austin Croshere (32 points, 12 rebounds vs. Dallas) on Feb. 5, 2002, to record at least 30 points and 11 rebounds off the bench in a game...Has posted five double-doubles this season, which is more than he posted in his first two NBA seasons.

#43 **Pascal Siakam**

PF • 6-8 • 245 • New Mexico State/Cameroon • 9th Season

GP/GS	PPG	RPG	APG	SPG	BPG	MPG
22/22	20.4	6.4	3.8	0.9	0.2	34.2
Career vs. Brooklyn Nets						
29/23	16.9	6.8	3.2	1.1	0.7	30.2

Currently ranks 38th in the NBA in scoring (20.4), 27th in field goal percentage (.532)...Posted his first double-double of the season with 29 points and 11 rebounds, and made the game-winning 3-pointer with 7.3 seconds remaining in the overtime win over Boston, 10/30...Averaged team highs with 21.6 points and 7.5 rebounds per game in the playoffs last season.

#33 **Myles Turner**

C • 6-11 • 250 • Texas/USA • 10th Season

GP/GS	PPG	RPG	APG	SPG	BPG	MPG
20/20	15.8	7.4	1.5	0.8	2.0	32.5
Career vs. Brooklyn Nets						
26/25	13.3	7.3	1.3	0.5	2.5	27.5

Ranks fifth in the NBA in blocks in 2024-25 (2.01)...Set a new season high with 34 points to go with nine rebounds in the win over Miami, 11/17...Posted his first double-double of the season with 30 points, 11 rebounds and five 3-pointers in the road win at Dallas, 11/4...Indiana's career leader in blocked shots, Turner is one of six players to play 10 or more seasons in a Pacers uniform...Turner has ranked in the NBA's top 10 in blocked shots in seven of the last eight seasons, including the 2018-19 and 2020-21 seasons in which he led the league in blocks.

#2 **Andrew Nembhard**

SG • 6-4 • 200 • Gonzaga/Canada • 3rd Season

GP/GS	PPG	RPG	APG	SPG	BPG	MPG
9/9	7.9	1.8	4.6	1.0	0.0	24.5
Career vs. Brooklyn Nets						
6/4	5.3	1.8	4.0	0.8	0.2	23.3

Returned to the starting lineup at Memphis, 12/1, after missing the previous 12 games with knee inflammation and finished with 14 points in 15 minutes...Has scored in double figures four times this season...Averaged 14.9 points and 5.5 assists per game in Indiana's playoff run last season.

#0 **Tyrese Haliburton**

PG • 6-5 • 190 • Iowa State/USA • 5th Season

GP/GS	PPG	RPG	APG	SPG	BPG	MPG
22/22	17.6	3.4	8.5	1.3	0.5	35.1
Career vs. Brooklyn Nets						
11/9	20.0	4.5	8.6	2.4	0.5	34.6

After averaging 3.7 assists per game over the first three games, Haliburton has recorded nine games with 10 or more assists (eight double-doubles) over the last 19 games, including season highs with 35 points and 14 assists in the win over New York, 11/10. Paired with Bennedict Mathurin (38 points) in the win over the Knicks to become the first Pacers teammates in franchise history to each score 35 or more points in a regular season game.

2024-25 REGULAR SEASON PACERS RECORDS

	RECORD	HOME	ROAD	OT
OVERALL	9-13	7-3	2-10	1-1
WESTERN	3-3	2-0	1-3	--
EASTERN	6-10	5-3	1-7	1-1
CENTRAL	1-2	0-1	1-1	--

STREAKS

OVERALL	Lost 3
WESTERN	Lost 2
EASTERN	Lost 2
CENTRAL	Lost 1

G-LEAGUE ASSIGNMENTS - INDIANA MAD ANTS

None

INJURY REPORT

The latest injury reports may be found on the NBA's official injury portal.
<https://official.nba.com/nba-injury-report-2024-25-season/>

TEAM PRONUNCIATION GUIDE

Bennedict Mathurin (MATH-er-in); **Andrew Nembhard** (NIM-hard); **Aaron Nesmith** (NEE-smith); **Pascal Siakam** (pass-CAL see-AHK-am); **Obi Toppin** (OH-bee TOP-in); **Jarace Walker** (JARE-iss)

RECENT TRANSACTIONS

11/20 Signed Moses Brown
 10/18 Waived Cole Swider; Exercised the contract options for 2025-26 for Bennedict Mathurin, Ben Sheppard Exercised and Jarace Walker
 10/15 Waived Kendall Brown and Jahliil Okafor
 10/15 Signed Jahliil Okafor
 9/29 Waived Josiah-Jordan James
 9/27 Waived Tyler Polley and Keisei Tominaga; Signed Josiah-Jordan James
 9/26 Signed Tyler Polley and Keisei Tominaga
 9/3 Signed T.J. McConnell to contract extension
 8/29 Waived Dakota Mathias

FRANCHISE LEADERS NBA YEARS ONLY (1976-PRESENT)

SEASONS

1. Reggie Miller.....	18
2. Jeff Foster.....	13
3. Rik Smits.....	12
4. Vern Fleming.....	11
5. Dale Davis.....	10
6. Myles Turner.....	10
7. Austin Croshere.....	9
Danny Granger.....	9
9. Derrick McKey.....	8
Jermaine O'Neal.....	8
LaSalle Thompson.....	8
Jamaal Tinsley.....	8
Herb Williams.....	8

GAMES PLAYED

1. Reggie Miller.....	1,389
2. Rik Smits.....	867
3. Vern Fleming.....	816
4. Jeff Foster.....	764
5. Dale Davis.....	671
6. Myles Turner.....	590
7. Herb Williams.....	577
8. Danny Granger.....	544
9. Austin Croshere.....	540
10. Roy Hibbert.....	533

MINUTES PLAYED

1. Reggie Miller.....	47,619
2. Rik Smits.....	23,100
3. Vern Fleming.....	22,974
4. Dale Davis.....	19,814
5. Herb Williams.....	18,455
6. Jermaine O'Neal.....	17,997
7. Danny Granger.....	17,680
8. Chuck Person.....	16,978
9. Myles Turner.....	16,891
10. Jeff Foster.....	15,750

FIELD GOALS MADE

1. Reggie Miller.....	8,241
2. Rik Smits.....	5,301
3. Chuck Person.....	3,762
4. Vern Fleming.....	3,737
5. Jermaine O'Neal.....	3,654
6. Herb Williams.....	3,606
7. Danny Granger.....	3,231
8. Myles Turner.....	3,089
9. Billy Knight.....	2,874
10. Paul George.....	2,775

FIELD GOAL PERCENTAGE (MINIMUM 600 FGM)

1. Domantas Sabonis.....	.550
2. Dale Davis.....	.543
3. T.J. McConnell.....	.541
4. Ian Mahinmi.....	.527
5. Billy Knight.....	.515
6. Thaddeus Young.....	.513
7. Wayman Tisdale.....	.512
8. Detlef Schrempf.....	.511
9. Alex English.....	.508
10. Rik Smits.....	.507

3-PT FIELD GOALS MADE

1. Reggie Miller.....	2,560
2. Danny Granger.....	964
3. Paul George.....	897
4. Myles Turner.....	642
5. Buddy Hield.....	505
6. George Hill.....	487
7. Tyrese Haliburton.....	478
8. Chuck Person.....	466
9. C.J. Miles.....	465
10. Justin Holiday.....	434

NOW TRENDING

After a three-game winning streak last week, the Pacers have dropped their last three contests to fall to 9-13 overall this season. Indiana is now four games under .500 for the first time since the end of the 2022-23 regular season.

The Pacers lead the NBA this season in clutch games (defined as games with a margin of +/- five points with fewer than five minutes remaining) as they have played 14 of such games. Indiana leads the NBA in clutch wins as the team has posted a 9-5 record.

Tyrese Haliburton reached the 30-point mark for the third time this season as he finished with 30 points on 10-for-16 shooting Tuesday at Toronto.

Andrew Nembhard returned to the lineup Sunday at Memphis after missing the previous 12 games with knee inflammation. He finished with a season-high 14 points in a limited 15 minutes.

Pascal Siakam has reached 20 or more points in seven of his last 10 games, including five straight from Nov. 17-24. He has scored 20 or more points 12 times overall this season.

Siakam reached 10,000 career points as he finished with 23 points on 9-for-11 shooting in the home win over Miami, 11/17.

Siakam set season highs 29 points and 11 rebounds for his first double-double of the season against Boston, 10/30. He sank the game-winning 3-pointer with 7.3 seconds remaining in overtime in the win over the Celtics. Siakam has led the Pacers through the early portion of the schedule with 20.4 points per game.

Two-way guard Quenton Jackson made his first-career NBA start at Houston, 11/20, and responded by posting a career-high 24 points as he shot 10-for-12 from the field and added two rebounds and three assists. Jackson had only scored 30 points over his first nine appearances in a Pacers uniform prior to that outing.

Jackson started six games from Nov. 20-29 and averaged 9.0 points, 2.5 rebounds and 2.8 assists per game.

Myles Turner set a new season high with 34 points on 14-for-23 shooting (5-8 3FG) to go with nine rebounds in the win over the Heat, 11/17. Turner passed Paul George (8,090) into eighth place for most points scored in Pacers NBA franchise history.

Turner moved into 51st place in NBA history with five blocks at Houston, 11/20. He is now 20 blocks away from cracking the top 50.

Turner crossed the 4,000-rebound mark in a 15-point, eight-rebound effort in the win over Portland Wednesday.

Benedict Mathurin posted a career-high 38 points as he shot 13-for-18 from the field and made a career-best seven 3-pointers in the win over New York, 11/10. Tyrese Haliburton set new season highs with 35 points and 14 assists in 35 minutes in the win. Together, the duo became the first Pacers teammates in NBA franchise history to each score 35 or more points in a regular season game.

Mathurin finished with 24 points and 10 rebounds in the win over Portland Wednesday for his fifth double-double this season, which is already a single-season career high.

Mathurin has been inserted into the starting lineup due to injuries for each of the last 17 games and has averaged 18.1 points, 6.8 rebounds and 1.7 assists per game while shooting 47.0 percent from the field and 41.5 percent from 3-point range. Mathurin has now scored 20 or more points in eight of his last 16 games.

T.J. McConnell moved into sixth place in Pacers NBA franchise history in career assists with three dimes the win over Boston, 10/30. He passed Travis Best (1,785) into fifth place on the list with four assists at Houston, 11/20.

McConnell ranks 16th in the NBA this season in field goal percentage (.556), and ranks sixth among qualified leaders off the bench with 4.2 assists per game.

Sunday at Memphis, Rick Carlisle coached game number 1,792 for his NBA career. He moved ahead of Rick Adelman (1,791) into 11th place in NBA history for career games as a head coach.

BENCH MARKS

After leading the NBA in bench scoring in each of the last two seasons, Indiana's second unit has proved to be a strength again this season and has already set records for their proficiency with key contributions from multiple players.

The Pacers shot 53.9 percent overall from the field in their win over the Magic Nov. 6, and their four bench players (Obi Toppin, Jarace Walker, T.J. McConnell and Ben Sheppard) combined for 42 points on 18-for-20 shooting from the field (6-7 3FG). That 90 percent mark is the highest field goal percentage from a team's bench unit with a minimum of 20 field goal attempts since the ABA/NBA merger.

Mathurin finished with 30 points and 11 rebounds in 43 minutes off the bench in the win over Boston, 10/30. He became the first Pacers player since Austin Croshere (32 points, 12 rebounds vs. Dallas) on Feb. 5, 2002, to record at least 30 points and 11 rebounds off the bench in a game.

Now in his third NBA season, Mathurin has posted five games with 30 or more points off the bench in his career. He is tied with Billy Knight (five times from 1979-82) for the most games with 30 or more points off the bench in Pacers NBA franchise history.

Mathurin has made five appearances off the bench this season and has averaged 15.8 points per game, which ranks fifth in the NBA in bench scoring.

McConnell's 4.2 assists per game is sixth in the NBA among qualified bench players this season.

Ben Sheppard finished with a career high as he scored 20 points and sank six 3-pointers in 33 minutes off the bench at New Orleans, 11/1.

As a team, Indiana's bench ranks ninth in the NBA this season with 37.2 points per game and has combined to shoot a league-best 52.3 percent from the field.

EMIRATES NBA CUP 2024

The Emirates NBA Cup 2024, the NBA's second annual in-season competition, will tip off on Tuesday, Nov. 12 in team markets and culminate with the Semifinals (Saturday, Dec. 14) and Championship (Tuesday, Dec. 17) taking place at T-Mobile Arena in Las Vegas.

All 30 teams have been randomly drawn into groups of five within their conference based on win-loss records from the 2023-24 regular season. Beginning Tuesday, Nov. 12 and continuing through Tuesday, Dec. 3, each team will play four designated Group Play games on "Cup Nights" - one game against each opponent in its group, with two games at home and two on the road.

Eight teams will advance to the Knockout Rounds: the team with the best standing in Group Play games in each of the six groups and one wild card team from each conference. The wild card will be the team from each conference with the best record in Group Play games that finished second in its group.

To determine each team's opponents in the Group Play games, the 15 teams in each conference were divided into three groups of five teams via a random drawing. Indiana was placed into East Group B along with Detroit, Miami, Milwaukee and Toronto. The Pacers will look to recreate the success of last season's inaugural In-Season Tournament in which they went 4-0 in the Group stage, and defeated Boston and Milwaukee in the quarterfinal and semifinal rounds, respectively, before falling to the Lakers in the first-ever NBA Cup championship game.

INDIANA PACERS vs. EAST GROUP B - EMIRATES NBA CUP

Miami	at	Indiana	Fri. Nov. 15	L, 111-124
Indiana	at	Milwaukee	Fri. Nov. 22	L, 117-129
Detroit	at	Indiana	Fri. Nov. 29	L, 106-130
Indiana	at	Toronto	Tue. Dec. 3	L, 111-122



PACING THE FIELD

Indiana posted historic numbers on the offensive end of the court last season, becoming the first team in NBA history to reach 10,000 points and 2,500 assists over the course of a regular season.

The Pacers earned a 157-152 road victory at Atlanta, 11/21, to secure East Group A in the In-Season Tournament. Indiana's 157 points set a new NBA franchise record for the most points scored, and is the highest scoring total in the NBA this season. The 309 combined team points marked the Pacers' highest-scoring game, and it was the first game in franchise history in which both teams shot 60 percent or better.

Indiana tied its franchise record with 157 points on 65-for-100 shooting in the season finale win over Atlanta April 14.

SCORING AVERAGE - NBA HISTORY

Season	Team	Scoring Average
1. 1981-82	Denver Nuggets	126.5
2. 1961-62	Philadelphia Warriors	125.4
3. 1966-67	Philadelphia 76ers	125.2
4. 1959-60	Boston Celtics	124.5
5. 1983-84	Denver Nuggets	123.7
6. 2023-24	Indiana Pacers	123.3
7. 1982-83	Denver Nuggets	123.2

ASSISTS IN A SEASON - NBA HISTORY

Season	Team	Assists
1. 1984-85	Los Angeles Lakers	2,575
2. 1978-79	Milwaukee Bucks	2,562
3. 2023-24	Indiana Pacers	2,522
4. 1982-83	Los Angeles Lakers	2,519
5. 1978-79	Phoenix Suns	2,500

The Pacers led NBA in scoring and set a franchise record with 123.3 points per game in 2023-24. Indiana's 123.3 points per game marked the sixth-highest average in NBA history and the highest the league has seen since the 1983-84 season.

NBA TEAM RANKINGS - 2023-24

Category	Avg./Pct.	NBA Rank
Points	123.3	1st
Field goal percentage	.507	1st
3-pointers made	13.2	10th
3-point percentage	.374	9th
Assists	30.8	1st
Assists-per-turnover ratio	2.38	1st
Blocks	5.9	8th
Points in the paint	57.9	1st
Fast-break points	16.6	4th
Second-chance points	14.9	7th
Points off turnovers	17.7	4th

Indiana topped 120 points in seven consecutive games from Nov. 3-14, which was the longest streak in franchise history. The previous streak of consecutive games with 120 or more points was set last season (five straight from Dec. 27, 2022 - Jan. 4, 2023).

The Pacers reached 140 or more points 11 times this season (10-1 record) - which is the most in NBA - 130 or more points 25 times (22-3) and 120 or more 54 times (41-13) - third-most in NBA history.

GAMES WITH 140+ POINTS - NBA HISTORY

Season	Team	Games with 140+
1. 2023-24	Indiana Pacers	11
2. 1981-82	Denver Nuggets	10
3. 1962-63	Syracuse Nationals	9
4. 2023-24	Milwaukee Bucks	9

GAMES WITH 120+ POINTS - NBA HISTORY

Season	Team	Games with 140+
1. 1981-82	Denver Nuggets	63
2. 1961-62	Philadelphia Warriors	56
3. 2023-24	Indiana Pacers	54
4. 1966-67	Philadelphia Warriors	53
5. 1959-60	Boston Celtics	52

The Pacers shot 60 percent or better from the field eight times last season, most in franchise history. They set a franchise record by shooting 67.1 percent from the field (53-79) in a 126-108 road win at Atlanta Jan. 12.

The Pacers led the NBA in field goal percentage for nearly the entirety of the 2023-24 regular season. Their team percentage of 50.7 percent from the field marked the highest field goal percentage in team history, and the NBA's highest since 1994-95 (Utah, .512).

TEAM FIELD GOAL PERCENTAGE - PACERS NBA FRANCHISE HISTORY

Season	Games	Field Goal Percentage
1. 2023-24	82	.507
2. 1989-90	82	.497
3. 1991-92	82	.494
4. 1990-91	82	.493

TURNER'S BLOCK PARTY

Myles Turner is one of six players in franchise history to play 10 seasons with the club (Reggie Miller, 18 seasons; Jeff Foster, 13; Rik Smits, 12; Vern Fleming, 11; Dale Davis, 10).

Turner ranked ninth in the NBA in 2023-24 with 1.9 blocks per game while the Pacers ranked eighth as a team with 5.9 per game. Turner has now ranked in the NBA's top 10 in blocked shots seven times over the past eight seasons, including the 2018-19 and 2020-21 seasons in which he led the league in blocks.

Turner passed Jermaine O'Neal (1.245) as the franchise's career leader for blocked shots last season as he finished with five blocks during the road win at Golden State, 3/22/24.

CAREER BLOCKS - FRANCHISE HISTORY

1. MYLES TURNER	1,308
2. Jermaine O'Neal	1,245
3. Rik Smits	1,111
4. Herb Williams	1,094
5. Roy Hibbert	990

Turner now ranks fifth among all active NBA players in career blocks and is on pace to move into the NBA's top 50 all time this season. He moved into 55th place ahead of former Pacer Dale Davis (1,270) in NBA history in Indiana's Opening Night win at Detroit, 10/23. He passed Shawn Kemp (1,279) into 54th place with two blocks against Orlando, 11/6, and moved ahead of Dirk Nowitzki (1,281) into 53rd one game later at Charlotte, 11/8.

Turner recycled five shots at Houston, 11/20, and passed Julius Erving and Greg Ostertag (1,293) into 51st place all-time.

CAREER BLOCKS - NBA HISTORY

	BLOCKS
47. Clifford Robinson	1,390
48. Terry Tyler	1,342
49. Tyson Chandler	1,335
50. Zydrunas Ilgauskas	1,327
51. MYLES TURNER *	1,308
52. Julius Erving	1,293
Greg Ostertag	1,293
54. Dirk Nowitzki	1,281
55. Shawn Kemp	1,279
56. Dale Davis	1,270

Turner reached 8,000 points in his NBA career as he scored 30 in the road win at Dallas, 11/4. He passed Paul George (8,090) into eighth place in points scored in Pacers NBA franchise history in the win over Miami, 11/17.

Turner crossed the 4,000-rebound mark with eight boards in the win over Portland, 11/27.

CAREER POINTS - PACERS NBA FRANCHISE HISTORY

	Seasons	Points
1. Reggie Miller	1987-2005	25,279
2. Rik Smits	1988-89	12,871
3. Jermaine O'Neal	2000-08	9,580
4. Danny Granger	2005-14	9,571
5. Vern Fleming	1984-94	9,535
6. Chuck Person	1986-92	9,096
7. Herb Williams	1981-89	8,637
8. Myles Turner	2015-24	8,226
9. Paul George	2010-17	8,090
10. Billy Knight	1976-77	7,440

ROAD WARRIORS

Indiana finished the 2023-24 regular season with a 21-20 record on the road. The Pacers posted a winning road record for the first time since the 2020-21 season and for only the eighth time in NBA franchise history.

The Pacers averaged 121.0 points per game and shot 50.1 percent from the field in road contests this season. They became the first team since the 2007-08 Phoenix Suns to shoot at least 50 percent from the field on the road over the course of an entire season. Their 4,963 points scored (121 per game) on the road is the second-highest total in NBA history.

POINTS SCORED - ROAD GAMES - NBA HISTORY

Season	Team	Points
1. 1981-82	Denver Nuggets	5,049
2. 2023-24	Indiana Pacers	4,963
3. 1982-83	Denver Nuggets	4,944
4. 1983-84	Denver Nuggets	4,942
5. 1990-91	Denver Nuggets	4,902

Category	Avg.	NBA Rank
Points	46.8	1st
Field goal percentage	.513	1st
3-pointers made	4.9	6th
3-point percentage	.381	3rd
Rebounds	17.2	5th
Assists	11.2	3rd
Steals	3.5	2nd
Blocks	2.1	6th

FRANCHISE LEADERS NBA YEARS ONLY (1976-PRESENT)

TOTAL REBOUNDS

1. Dale Davis	6,006
2. Rik Smits	5,277
3. Jeff Foster	5,248
4. Jermaine O'Neal	4,933
5. Herb Williams	4,494
6. Reggie Miller	4,182
7. Myles Turner	4,026
8. Roy Hibbert	3,623
9. Domantas Sabonis	3,342
10. Steve Stipanovich	3,131

ASSISTS

1. Reggie Miller	4,141
2. Vern Fleming	4,038
3. Mark Jackson	3,294
4. Jamaal Tinsley	2,786
5. T.J. McConnell	1,813
6. Travis Best	1,785
7. Tyrese Haliburton	1,772
8. Chuck Person	1,743
9. Johnny Davis	1,719
10. Darren Collison	1,517

GAMES WITH 10+ ASSISTS

1. Mark Jackson	130
2. Tyrese Haliburton	102
3. Jamaal Tinsley	85
4. Vern Fleming	82
5. Don Buse	34
6. Micheal Williams	29
7. Pooh Richardson	29
8. Ricky Sobers	27
Johnny Davis	27
10. T.J. McConnell	26

BLOCKED SHOTS

1. Myles Turner	1,308
2. Jermaine O'Neal	1,245
3. Rik Smits	1,111
4. Herb Williams	1,094
5. Roy Hibbert	990
6. Dale Davis	904
7. Danny Granger	471
8. Clemon Johnson	415
9. James Edwards	391
10. Steve Stipanovich	380

POINTS SCORED

1. Reggie Miller	25,279
2. Rik Smits	12,871
3. Jermaine O'Neal	9,580
4. Danny Granger	9,571
5. Vern Fleming	9,535
6. Chuck Person	9,096
7. Herb Williams	8,637
8. Myles Turner	8,226
9. Paul George	8,090
10. Billy Knight	7,440

SCORING AVERAGE

MINIMUM 150 GAMES

1. Tyrese Haliburton	19.73
2. Chuck Person	18.99
3. Clark Kellogg	18.92
4. Jermaine O'Neal	18.64
5. Reggie Miller	18.20
6. Paul George	18.06
7. Ricky Sobers	17.75
8. Danny Granger	17.59
9. Billy Knight	17.10
10. Detlef Schrempf	16.97



THE CARLISLE FILE

Rick Carlisle enters his eighth season as head coach of the Indiana Pacers, including his fourth during his second tenure which he began when he returned to the team prior to the 2021-22 season. Carlisle's eight seasons as head coach of the Pacers is the longest tenure in NBA franchise history, and second in franchise history behind Slick Leonard (eight ABA seasons, five NBA seasons).

Carlisle entered the 2024-25 season ranked 12th in NBA history in career coaching victories. With the Pacers' overtime win over the Boston Celtics, Oct. 30, Carlisle passed Bill Fitch (Carlisle's former coaching mentor who gave him his first coaching job as an assistant coach for the New Jersey Nets in 1989-90) into 11th place with 944 wins.

Carlisle guided the Pacers to a 181-147 (.552) record during four seasons from 2003-07. In his first season as Pacers head coach in 2003-04, Carlisle led Indiana to a franchise-record 61 wins, posted the best record in the NBA, won a Central Division title and reached the 2004 Eastern Conference Finals.

He also served as an assistant coach for the Pacers under head coach Larry Bird from 1997-2000. Carlisle helped lead the team to three straight Eastern Conference Finals appearances, including the franchise's first appearance in the NBA Finals in 2000.

Carlisle's **297** wins stands as the most by a head coach in Pacers NBA history. He passed Frank Vogel for most on the list this season with Indiana's win at Miami, 12/2/23. He is now one of four coaches to lead two different franchises in NBA coaching victories (Red Auerbach, Phil Jackson, Lenny Wilkens).

Carlisle ranks third among active NBA head coaches in career coaching victories behind San Antonio's Gregg Popovich and Milwaukee's Doc Rivers. He reached 900 wins for his NBA career with Indiana's 152-111 win over San Antonio Nov. 6, 2024

Head Coaching Victories - Regular Season			Head Coaching Victories		
Pacers NBA Franchise History			NBA History - Regular Season		
Coach	W-L	Pct.	Coach	W-L	Pct.
1. Rick Carlisle	297-299	.499	9. Larry Brown	1,098-904	.548
2. Frank Vogel	250-181	.580	10. Rick Adelman	1,042-749	.582
3. Larry Brown	190-138	.579	11. Rick Carlisle	952-841	.529
4. Nate McMillan	183-146	.574	12. Bill Fitch	944-1,106	.460
5. Larry Bird	147-67	.687	13. Red Auerbach	938-479	.662
Head Coaching Victories - Playoffs			Head Coaching Victories		
Pacers NBA Franchise History			NBA History - Playoffs		
Coach	W-L	Pct.	Coach	W-L	Pct.
1. Larry Bird	32-20	.615	13. Rick Adelman	79-78	.503
2. Frank Vogel	31-30	.508	14. Chuck Daly	75-51	.595
3. Rick Carlisle	26-26	.500	Don Nelson	75-91	.452
4. Larry Brown	22-16	.579	16. Rick Carlisle	71-79	.473

2024-25 BACK-TO-BACK TRACKER

Date	1st Half	2nd Half
Oct. 27-28	vs. Philadelphia (L, 114-118 OT)	at Orlando (L, 115-119)
Nov. 17-18	vs. Miami (W, 119-110)	at Toronto (L, 119-130)
Nov. 24-25	vs. Washington (W, 115-103)	vs. New Orleans (W, 114-110)
Dec. 3-4	at Toronto (L, 111-122)	at Brooklyn (7:30 p.m.)
Dec. 22-23	at Sacramento (6:00 p.m.)	at Golden State (10:00 p.m.)
Dec. 26-27	vs. Oklahoma City (7:00 p.m.)	at Boston (7:30 p.m.)
Feb. 3-4	at Utah (9:00 p.m.)	at Portland (10:00 p.m.)
Feb. 11-12	vs. New York (7:30 p.m.)	at Washington (7:00 p.m.)
Feb. 23-24	vs. LA Clippers (5:00 p.m.)	vs. Denver (7:00 p.m.)
March 10-11	at Chicago (8:00 p.m.)	vs. Milwaukee (7:00 p.m.)
March 14-15	at Philadelphia (7:00 p.m.)	at Milwaukee (8:00 p.m.)
March 19-20	vs. Dallas (7:00 p.m.)	vs. Brooklyn (7:00 p.m.)
March 26-27	vs. LA Lakers (7:30 p.m.)	at Washington (8:00 p.m.)
April 10-11	vs. Cleveland (7:00 p.m.)	vs. Orlando (7:00 p.m.)

Record: 1st Game	Record: 2nd Game	1st Game at Home	1st Game on the Road	2nd Game at Home	2nd Game on the Road
2-2	1-2	2-1	0-1	1-0	0-2

INDIANA'S LAST FIVE GAMES

RAPTORS 122, PACERS 111 – DECEMBER 3, 2024 – SCOTIABANK ARENA – TORONTO, ON, CA – GAME #22 (9-13, 2-10 AWAY)

TEAM	1	2	3	4	OT	FINAL	FG	FGA	FG%	3FG%	FT%	OR	DR	TR	A	PF	ST	TO	BS	
IND	23	25	36	27	-	111	38	84	.452	.400	.821	9	25	34	21	23	8	21	6	
TOR	31	34	28	29	-	122	44	81	.543	.394	.724	6	36	42	28	26	9	21	4	
TEAM	HIGH PTS				HIGH REB		HIGH AST				TEAM	HIGH PTS			HIGH REB			HIGH AST		
IND	T. Haliburton: 30				O. Toppin: 9		T. Haliburton: 6				TOR	S. Barnes: 35			J. Poeltl: 10			S. Barnes: 9		

GRIZZLIES 136, PACERS 121 – DECEMBER 1, 2024 – FEDEXFORUM – MEMPHIS, TN – GAME #21 (9-12, 2-9 AWAY)

TEAM	1	2	3	4	OT	FINAL	FG	FGA	FG%	3FG%	FT%	OR	DR	TR	A	PF	ST	TO	BS
IND	45	23	23	30	-	121	43	90	.478	.333	.808	6	35	41	28	22	8	15	3
MEM	28	34	40	34	-	136	49	93	.527	.348	.815	8	32	40	36	22	9	10	6
TEAM	HIGH PTS		HIGH REB		HIGH AST		TEAM	HIGH PTS		HIGH REB		HIGH AST							
IND	B. Mathurin: 19		B. Mathurin: 9		T. Haliburton: 7		MEM	J. Jackson Jr.: 25		J. Jackson Jr.: 8		J. Morant: 8							

PISTONS 130, PACERS 106 – NOVEMBER 29, 2024 – GAINBRIDGE FIELDHOUSE – INDIANAPOLIS, IN – GAME #20 (9-11, 7-3 HOME)

TEAM	1	2	3	4	OT	FINAL	FG	FGA	FG%	3FG%	FT%	OR	DR	TR	A	PF	ST	TO	BS
DET	33	30	29	38	-	130	48	83	.578	.474	.800	7	37	44	35	16	9	18	5
IND	24	29	20	33	-	106	41	85	.482	.364	.923	7	25	32	23	18	9	16	4
TEAM	HIGH PTS		HIGH REB		HIGH AST		TEAM		HIGH PTS		HIGH REB		HIGH AST						
IND	P. Siakam: 21		M. Turner: 10		T. Haliburton: 5		DET		M. Beasley: 25		J. Duren: 12		C. Cunningham: 11						

PACERS 121, TRAIL BLAZERS 114 – NOVEMBER 27, 2024 – GAINBRIDGE FIELDHOUSE – INDIANAPOLIS, IN – GAME #19 (9-10, 7-2 HOME)

TEAM	1	2	3	4	OT	FINAL	FG	FGA	FG%	3FG%	FT%	OR	DR	TR	A	PF	ST	TO	BS		
POR	31	29	25	29	-	114	44	87	.506	.457	.588	13	25	38	31	18	6	14	5		
IND	26	34	36	25	-	121	46	94	.489	.406	.800	19	28	47	27	21	10	12	10		
TEAM	HIGH PTS			HIGH REB			HIGH AST			TEAM			HIGH PTS			HIGH REB			HIGH AST		
IND	P. Siakam: 29			B. Mathurin: 10			T. Haliburton: 10			POR			A. Simons: 30			D. Avton: 12			S. Henderson: 9		

PACERS 114, PELICANS 110 – NOVEMBER 25, 2024 – GAINBRIDGE FIELDHOUSE – INDIANAPOLIS, IN – GAME #18 (8-10, 6-2 HOME)

TEAM	1	2	3	4	OT	FINAL	FG	FGA	FG%	3FG%	FT%	OR	DR	TR	A	PF	ST	TO	BS
NOP	25	32	26	27	-	110	45	87	.517	.273	.579	8	36	44	35	16	9	15	3
IND	29	30	28	27	-	114	43	91	.473	.362	.688	7	34	41	30	16	10	15	2
TEAM	HIGH PTS			HIGH REB			HIGH AST			TEAM	HIGH PTS			HIGH REB			HIGH AST		
IND	T. Haliburton: 34			B. Mathurin/M. Turner: 9			T. Haliburton: 13			NOP	T. Murphy III: 24			Y. Missi: 13			E. Payton: 21		

2024-25 GAME NOTES

VS. BROOKLYN NETS

2024-25 REGULAR SEASON	PPG	OPP. PPG	FG%	3FG%	FT%	RPG	APG	SPG	TO	BPG
Pacers	114.5	119.1	.484	.372	.782	40.0	27.3	8.45	15.0	4.91
Nets	110.5	114.7	.461	.384	.806	38.1	26.0	6.64	14.6	3.73



2023-24 REGULAR SEASON INDIVIDUAL BESTS				2023-24 REGULAR SEASON NETS BESTS				2023-24 REGULAR SEASON TEAM			
Points	28	Pascal Siakam vs. BKN 3/16/24		Points	27	Cam Thomas @ BKN 4/3/24		Biggest Win	22	vs. BKN 4/1/24	
Rebounds	11	Pascal Siakam vs. BKN 3/16/24		Rebounds	13	Nic Claxton @ BKN 4/3/24		Biggest Loss	4	@ BKN 4/3/24	
Assists	13	Tyrese Haliburton vs. BKN 4/1/24		Assists	11	Dennis Schröder @ BKN 4/3/24					

2024-25 REGULAR SEASON VS. NETS			2023-24 REGULAR SEASON VS. NETS			SERIES HISTORY VS. NETS				
DATE	SITE	TIME/RESULT	DATE	SITE	RESULT		ALL-TIME	STREAKS	LAST WIN	LAST LOSS
12/4/24	Brooklyn	7:30 pm	3/16/24	Indiana	W, 121-100	Overall	110-82	Lost 1	4/1/24	4/3/24
1/6/25	Brooklyn	7:30 pm	4/1/24	Indiana	W, 133-111	Home	65-31	Won 2	4/1/24	12/10/22
3/20/25	Indiana	7:00 pm	4/3/24	Brooklyn	L, 111-115	Road	11-8	Lost 2	10/29/22	4/3/24
3/22/25	Indiana	5:00 pm								

NETS 115, PACERS 111 – APRIL 3, 2024 – BARCLAYS CENTER – BROOKLYN, NY – GAME #77 (43-34, 20-19 AWAY)

TEAM	1	2	3	4	OT	FINAL	FG	FGA	FG%	3FG%	FT%	OR	DR	TR	A	PF	ST	TO	BS
IND	31	31	25	24	-	111	46	103	.447	.263	.818	19	26	45	27	21	8	9	9
BKN	19	42	27	27	-	115	42	87	.483	.375	.704	15	35	50	22	16	4	13	8
TEAM	HIGH PTS		HIGH REB		HIGH AST		TEAM	HIGH PTS		HIGH REB		HIGH AST							
IND	P. Siakam: 26		P. Siakam/J. Smith: 9		T. Haliburton: 8		BKN	C. Thomas: 27		N. Claxton: 13		D. Schröder: 11							

PACERS 133, NETS 111 – APRIL 1, 2024 – GAINBRIDGE FIELDHOUSE – INDIANAPOLIS, IN – GAME #76 (43-33, 23-15 HOME)

TEAM	1	2	3	4	OT	FINAL	FG	FGA	FG%	3FG%	FT%	OR	DR	TR	A	PF	ST	TO	BS
BKN	27	20	30	34	-	111	41	87	.471	.385	.679	12	31	43	20	19	3	15	4
IND	43	32	33	25	-	133	53	103	.515	.419	.824	14	33	47	35	21	6	10	9
TEAM	HIGH PTS			HIGH REB			HIGH AST			TEAM	HIGH PTS			HIGH REB			HIGH AST		
IND	T. Haliburton: 27			J. Smith: 10			T. Haliburton: 13			BKN	C. Thomas: 22			N. Claxton/D. Sharpe: 11			M. Bridges: 6		

PACERS 121, NETS 100 – MARCH 16, 2024 – GAINBRIDGE FIELDHOUSE – INDIANAPOLIS, IN – GAME #68 (38-30, 21-14 HOME)

TEAM	1	2	3	4	OT	FINAL	FG	FGA	FG%	3FG%	FT%	OR	DR	TR	A	PF	ST	TO	BS
BKN	30	27	21	22	-	100	33	77	.429	.400	.774	12	33	45	18	18	8	21	3
IND	25	34	27	35	-	121	50	105	.476	.200	.938	17	33	50	21	23	13	13	4
TEAM	HIGH PTS		HIGH REB		HIGH AST		TEAM		HIGH PTS		HIGH REB		HIGH AST						
IND	P. Siakam: 28		P. Siakam: 11		T. Haliburton/P. Siakam: 4		BKN		C. Thomas: 22		N. Claxton: 10		D. Schröder: 5						

2023-24 INDIANA STATISTICS VS. BROOKLYN

PLAYER	GP-GS	MIN	FG-ATT	FG%	3FG-ATT	3FG%	FT-FTA	FT%	OFF	DEF	TOT/AVG	AST	PF-D	STL	TO	BLK	PTS	AVG
P. Siakam	3-3	86.1	30-64	.469	1-6	.167	8-10	.800	9	17	26/8.7	9	6-12	5	6	0	69	23.0
T. Haliburton	3-3	94.4	24-55	.436	10-30	.333	7-7	1.000	1	13	14/4.7	25	1-6	5	2	4	65	21.7
A. Nesmith	3-3	79.2	14-24	.583	2-8	.250	6-6	1.000	6	7	13/4.3	5	10-5	2	0	2	36	12.0
J. Smith	3-1	56.6	15-30	.500	2-7	.286	2-3	.667	13	11	24/8.0	2	5-6	1	1	3	34	11.3
O. Toppin	3-0	56.2	14-23	.609	4-11	.364	2-3	.667	6	9	15/5.0	6	6-4	3	3	3	34	11.3
T. McConnell	3-0	57.4	15-33	.455	1-1	1.000	0-0	.000	2	10	12/4.0	14	11-3	4	3	0	31	10.3
A. Nembhard	3-3	84.5	8-17	.471	2-7	.286	4-5	.800	2	4	6/2.0	12	6-6	2	4	0	22	7.3
B. Sheppard	3-0	63.0	7-18	.389	3-12	.250	5-5	1.000	1	2	3/1.0	5	4-3	3	3	0	22	7.3
M. Turner	2-2	38.9	8-15	.533	2-6	.333	2-3	.667	3	10	13/6.5	1	4-4	2	2	5	20	10.0
I. Jackson	3-0	39.7	8-11	.727	0-0	.000	2-2	1.000	6	5	11/3.7	1	4-3	0	1	4	18	6.0
D. McDermott	2-0	24.8	2-7	.286	2-7	.286	0-0	.000	0	1	1/0.5	0	2-0	0	0	0	6	3.0
J. Walker	2-0	22.6	2-9	.222	0-3	.000	0-0	.000	1	2	3/1.5	2	3-1	0	2	1	4	2.0
K. Brown	2-0	10.3	1-2	.500	0-0	.000	0-0	.000	0	0	0/0.0	1	3-0	0	1	0	2	1.0
I. Wong	1-0	4.3	1-3	.333	0-1	.000	0-0	.000	0	0	0/0.0	0	0-0	0	0	0	2	2.0
Q. Jackson	1-0	1.8	0-0	.000	0-0	.000	0-0	.000	0	1	1/1.0	0	0-0	0	0	0	0	0.0
TEAM	37-15	719.9	149-311	.479	29-99	.293	38-44	.864	50	92	142/47.3	83	65-53	27	28	22	365	121.7

2023-24 BROOKLYN STATISTICS VS. INDIANA

PLAYER	GP-GS	MIN	FG-ATT	FG%	3FG-ATT	3FG%	FT-FTA	FT%	OFF	DEF	TOT/AVG	AST	PF-D	STL	TO	BLK	PTS	AVG
C. Thomas	3-3	100.3	23-53	.434	5-20	.250	20-23	.870	3	10	13/4.3	5	7-16	0	8	2	71	23.7
M. Bridges	3-3	94.7	14-38	.368	7-18	.389	8-9	.889	5	9	14/4.7	14	1-6	3	3	1	43	14.3
T. Watford	3-0	65.5	12-21	.571	1-2	.500	12-16	.750	1	2	3/1.0	1	5-12	3	6	2	37	12.3
D. Schröder	3-3	87.2	11-32	.344	4-8	.500	6-7	.857	2	9	11/3.7	20	8-7	1	8	0	32	10.7
N. Claxton	3-3	82.3	14-20	.700	0-0	.000	2-9	.222	7	27	34/11.3	3	6-8	1	5	7	30	10.0
D. Finney-Smith	3-3	84.4	11-16	.688	4-8	.500	1-2	.500	2	8	10/3.3	3	9-1	2	3	1	27	9.0
N. Clowney	3-0	42.9	9-14	.643	3-5	.600	5-7	.714	6	8	14/4.7	3	6-6	1	5	1	26	8.7
C. Johnson	2-0	49.1	6-19	.316	4-11	.364	3-4	.750	2	5	7/3.5	4	1-3	3	2	0	19	9.5
L. Walker IV	2-0	33.3	6-17	.353	3-6	.500	1-2	.500	1	7	8/4.0	3	0-1	0	0	1	16	8.0
J. Wilson	3-0	38.8	4-8	.500	1-3	.333	3-4	.750	1	4	5/1.7	1	3-3	0	1	0	12	4.0
D. Sharpe	2-0	26.1	4-9	.444	0-1	.000	1-3	.333	9	9	18/9.0	1	3-2	1	6	0	9	4.5
D. Smith Jr.	1-0	11.4	2-4	.500	0-1	.000	0-0	.000	0	0	0/0.0	2	3-0	0	1	0	4	4.0
K. Bates-Diop	1-0	3.9	0-0	.000	0-0	.000	0-0	.000	0	1	1/1.0	0	1-0	0	0	0	0	0.0
TEAM	32-15	719.9	116-251	.462	32-83	.386	62-86	.721	39	99	138/46.0	60	53-65	15	48	15	326	108.7

2024-25 GAME NOTES

VS. BROOKLYN NETS



2024-25 REGULAR SEASON	PPG	OPP. PPG	FG%	3FG%	FT%	RPG	APG	SPG	TO	BPG
Pacers	114.5	119.1	.484	.372	.782	40.0	27.3	8.45	15.0	4.91
Bulls	118.9	123.2	.477	.381	.791	44.6	28.9	7.09	15.5	4.64

2023-24 REGULAR SEASON INDIVIDUAL BESTS

Points	27	Myles Turner vs. CHI 3/13/24
Rebounds	12	Obi Toppin @ CHI 12/28/23
Assists	20	Tyrese Haliburton @ CHI 12/28/23

2023-24 REGULAR SEASON BULLS BESTS

Points	46	DeMar DeRozan vs. CHI 3/13/24
Rebounds	17	Nikola Vučević vs. CHI 10/30/23
Assists	7	Alex Caruso @ CHI 3/27/24, Alex Caruso vs. CHI 3/13/24

2023-24 REGULAR SEASON TEAM

Biggest Win	16	@ CHI 12/28/23
Biggest Loss	26	@ CHI 3/27/24

2024-25 REGULAR SEASON VS. BULLS

DATE	SITE	TIME/RESULT
12/6/24	Chicago	8:00 pm
1/8/25	Indiana	7:00 pm
3/2/25	Indiana	5:00 pm
3/10/25	Chicago	8:00 pm

2023-24 REGULAR SEASON VS. BULLS

DATE	SITE	RESULT
10/30/23	Indiana	L, 105-112
12/28/23	Chicago	W, 120-104
3/13/24	Indiana	L, 129-132 (OT)
3/27/24	Chicago	L, 99-125

SERIES HISTORY VS. BULLS

	ALL-TIME	STREAKS	LAST WIN	LAST LOSS
Overall	101-106	Lost 2	12/28/23	3/27/24
Home	68-37	Lost 2	2/15/23	3/13/24
Road	33-69	Lost 1	12/28/23	3/27/24

BULLS 125, PACERS 99 – MARCH 27, 2024 – UNITED CENTER – CHICAGO, IL – GAME #74 (41-33, 20-18 AWAY)

TEAM	1	2	3	4	OT	FINAL	FG	FGA	FG%	3FG%	FT%	OR	DR	TR	A	PF	ST	TO	BS
IND	23	20	31	25	-	99	34	85	.400	.310	.783	12	28	40	25	23	3	13	4
CHI	27	37	23	38	-	125	49	98	.500	.444	.833	13	41	54	28	19	7	8	5
TEAM	HIGH PTS			HIGH REB			HIGH AST			TEAM	HIGH PTS			HIGH REB			HIGH AST		
IND	A. Nembhard: 18			P. Siakam: 8			T. Haliburton/P. Siakam: 5			CHI	D. DeRozan: 27			N. Vučević: 12			A. Caruso: 7		

BULLS 132, PACERS 129 – MARCH 13, 2024 – GAINBRIDGE FIELDHOUSE – INDIANAPOLIS, IN – GAME #67 (37-30, 20-14 HOME)

TEAM	1	2	3	4	OT	FINAL	FG	FGA	FG%	3FG%	FT%	OR	DR	TR	A	PF	ST	TO	BS
CHI	30	28	35	24	15	132	48	92	.522	.357	.813	7	41	48	22	21	6	12	5
IND	28	34	23	32	12	129	46	99	.465	.311	.821	9	38	47	30	25	4	9	6
TEAM	HIGH PTS			HIGH REB			HIGH AST			TEAM	HIGH PTS			HIGH REB			HIGH AST		
IND	M. Turner: 27			P. Siakam: 9			T. Haliburton: 14			CHI	D. DeRozan: 46			N. Vučević: 12			A. Caruso: 7		

PACERS 120, BULLS 104 – DECEMBER 28, 2023 – UNITED CENTER – CHICAGO, IL – GAME #30 (16-14, 8-7 AWAY)

TEAM	1	2	3	4	OT	FINAL	FG	FGA	FG%	3FG%	FT%	OR	DR	TR	A	PF	ST	TO	BS
IND	37	26	22	35	-	120	43	85	.506	.452	.682	6	41	47	30	21	6	14	9
CHI	31	21	25	27	-	104	40	97	.412	.259	.773	13	34	47	19	20	7	8	4
TEAM	HIGH PTS			HIGH REB			HIGH AST			TEAM	HIGH PTS			HIGH REB			HIGH AST		
IND	M. Turner: 24			O. Toppin: 12			T. Haliburton: 20			CHI	P. Williams: 22			A. Drummond: 16			D. DeRozan: 5		

BULLS 112, PACERS 105 – OCTOBER 30, 2023 – GAINBRIDGE FIELDHOUSE – INDIANAPOLIS, IN – GAME #3 (2-1, 1-1 HOME)

TEAM	1	2	3	4	OT	FINAL	FG	FGA	FG%	3FG%	FT%	OR	DR	TR	A	PF	ST	TO	BS
CHI	27	26	25	34	-	112	40	87	.460	.353	.839	10	34	44	19	17	8	13	6
IND	30	25	28	22	-	105	36	88	.409	.261	.840	11	36	47	26	24	7	17	5
TEAM	HIGH PTS			HIGH REB			HIGH AST			TEAM	HIGH PTS			HIGH REB			HIGH AST		
IND	M. Turner: 20			M. Turner: 11			T. Haliburton: 13			CHI	N. Vučević: 24			N. Vučević: 17			D. DeRozan: 4		

PLAYER	GP-GS	MIN	MPG	FG-ATT	FG%	3FG-ATT	3FG%	FT-FTA	FT%	OFF	DEF	TOT/AVG	AST	APG	PF-D	STL	SPG	TO	BLK	BPG	PTS	AVG
Siakam	22-22	753	34.2	174-327	.532	40-97	.412	61-77	.792	41	99	140/6.4	84	3.8	67-71	20	0.91	33	5	0.23	449	20.4
Mathurin	22-17	718	32.6	133-274	.485	37-89	.416	103-122	.844	27	118	145/6.6	40	1.8	54-82	16	0.73	45	6	0.27	406	18.5
Haliburton	22-22	772	35.1	132-317	.416	65-191	.340	59-69	.855	18	57	75/3.4	186	8.5	38-53	28	1.27	42	10	0.45	388	17.6
Turner	20-20	650	32.5	114-241	.473	42-105	.400	45-63	.714	27	121	148/7.4	29	1.5	63-57	16	0.80	52	40	2.00	315	15.8
McConnell	21-0	404	19.2	99-178	.556	2-7	.286	15-21	.714	12	44	56/2.7	84	4.0	23-29	28	1.33	35	5	0.24	215	10.2
Toppin	21-0	415	19.8	81-150	.540	21-66	.318	18-21	.857	16	60	76/3.6	34	1.6	28-23	11	0.52	15	8	0.38	201	9.6
Walker	22-1	398	18.1	40-98	.408	20-52	.385	18-29	.621	11	66	77/3.5	33	1.5	36-24	29	1.32	33	8	0.36	118	5.4
Jackson	13-6	232	17.8	38-72	.528	9-23	.391	12-17	.706	10	15	25/1.9	28	2.2	27-25	9	0.69	10	5	0.38	97	7.5
Sheppard	13-5	272	20.9	28-66	.424	19-47	.404	0-0	.000	5	24	29/2.2	17	1.3	33-7	5	0.38	5	4	0.31	75	5.8
Nembhard	9-9	220	24.5	27-68	.397	5-19	.263	12-14	.857	1	15	16/1.8	41	4.6	19-15	9	1.00	12	0	0.00	71	7.9
Nesmith	6-6	136	22.7	19-36	.528	6-11	.545	11-13	.846	4	20	24/4.0	6	1.0	24-12	4	0.67	5	2	0.33	55	9.2
Jackson	5-1	84	16.8	14-23	.609	0-0	.000	7-14	.500	11	17	28/5.6	5	1.0	14-7	3	0.60	5	8	1.60	35	7.0
Furphy	12-0	106	8.8	11-30	.367	5-15	.333	5-5	1.000	7	6	13/1.1	5	0.4	6-7	4	0.33	7	3	0.25	32	2.7
Brown	8-0	45	5.6	13-20	.650	0-0	.000	3-5	.600	4	9	13/1.6	0	0.0	6-3	2	0.25	6	1	0.13	29	3.6
Freeman	13-1	102	7.9	7-17	.412	1-5	.200	5-9	.556	3	8	11/0.8	6	0.5	14-10	2	0.15	3	2	0.15	20	1.5
Wiseman	1-0	5	4.6	2-4	.500	0-1	.000	2-2	1.000	0	1	1/1.0	0	0.0	0-1	0	0.00	0	0	0.00	6	6.0
Johnson	3-0	10	3.5	2-4	.500	0-1	.000	0-0	.000	0	2	2/0.7	2	0.7	0-0	0	0.00	3	1	0.33	4	1.3
Newton	4-0	8	1.9	1-6	.167	0-3	.000	1-1	1.000	0	0	0/0.0	1	0.3	2-1	0	0.00	1	0	0.00	3	0.8
PACERS	22	5,322	241.9	935-1,931	.484	272-732	.372	377-482	.782	197	682	879/40.0	601	27.3	454-427	186	8.45	312	108	4.91	2,519	114.5
OPPONENTS	22	5,322	241.9	952-1,952	.488	295-811	.364	421-542	.777	238	721	959/43.6	582	26.5	427-454	176	8.00	312	98	4.45	2,620	119.1

TEAM WINNING & LOSING STREAKS											
LONG:	OVERALL				HOME				ROAD		
Win	11/24/2024 — 11/27/2024 (3)				11/17/2024 — 11/27/2024 (4)				11/4/2024 — 11/4/2024 (1)		
Loss	11/29/2024 — 12/3/2024 (3)				11/29/2024 — 11/29/2024 (1)				11/8/2024 — 12/3/2024 (7)		
*showing most recent streaks											

AFTER 22 GAMES: W9, L13																									
MARGIN	1	2	3	4	5	6	7	8	9	10	11	12	13	14	15	16	17	18	19	20	21	22	23	24	25
Won By:			1	1		1	3		1		1	1								1				1	1
Lost By:				3			1				2	1	1		1		1			1				1	1

MARGIN	26	27	28	29	30	31	32	33	34	35	36	37	38	39	40	41	42	43	44	45	46	47	48	49	50+
Won By:																									
Lost By:																									

AT START OF:	OVERALL	HOME	ROAD	FG%:	OVERALL	HOME	ROAD
2nd-Ahead:	7-4	6-1	1-3	-44%	0-2	0-0	0-2
-Behind:	2-8	1-2	1-6	45-49%	4-7	4-2	0-5
-Tied:	0-1	0-0	0-1	50-54%	4-4	3-1	1-3
3rd-Ahead:	5-3	4-1	1-2	55-59%	1-0	0-0	1-0
-Behind:	3-8	2-2	1-6	+60%	0-0	0-0	0-0
-Tied:	1-2	1-0	0-2				
4th-Ahead:	7-2	6-0	1-2				
-Behind:	2-11	1-3	1-8				
-Tied:	0-0	0-0	0-0				

2024-25 REGULAR SEASON GAME-BY-GAME STATS

DATE	GAME	W/L	FG	FGA	PCT	3FG	3FGA	PCT	FT	FTA	PCT	OR	DR	REB	AST	PF	ST	TO	BS	PTS
10/23	Pacers	W	42	83	0.506	9	31	0.290	22	25	0.880	7	32	39	32	23	10	15	8	115
20,062	at Pistons		38	88	0.432	9	33	0.273	24	28	0.857	12	26	38	22	21	6	14	2	109
10/25	Pacers	L	41	83	0.494	3	30	0.100	13	20	0.650	9	24	33	28	24	8	16	6	98
19,812	at Knicks		44	84	0.524	12	27	0.444	23	29	0.793	11	32	43	19	18	5	12	4	123
10/27	Pacers	L	39	84	0.464	13	32	0.406	23	34	0.676	7	30	37	28	26	8	20	4	114
17,274	vs. 76ers		42	98	0.429	11	42	0.262	23	31	0.742	20	34	54	15	26	9	20	4	118
10/28	Pacers	L	41	88	0.466	13	29	0.448	20	30	0.667	15	29	44	25	28	7	13	4	115
18,846	at Magic		39	83	0.470	13	41	0.317	28	38	0.737	11	35	46	26	25	7	15	6	119
10/30	Pacers	W	50	104	0.481	15	38	0.395	20	24	0.833	16	41	57	33	26	10	19	5	135
17,274	vs. Celtics		44	109	0.404	19	57	0.333	25	31	0.806	18	33	51	23	19	11	14	5	132
11/1	Pacers	L	46	89	0.517	16	38	0.421	10	13	0.769	6	33	39	35	21	3	14	3	118
15,133	at Pelicans		49	101	0.485	12	31	0.387	15	19	0.789	15	31	46	28	15	8	8	4	125
11/4	Pacers	W	54	95	0.568	13	32	0.406	13	20	0.650	7	39	46	30	16	5	10	3	134
19,613	at Mavericks		46	89	0.517	15	36	0.417	20	25	0.800	5	33	38	29	18	4	9	3	127
11/6	Pacers	W	41	76	0.539	12	26	0.462	24	26	0.923	4	32	36	21	24	7	11	3	118
16,218	vs. Magic		42	82	0.512	7	25	0.280	20	26	0.769	10	28	38	26	22	6	16	5	111
11/8	Pacers	L	33	83	0.398	9	29	0.310	8	14	0.571	7	30	37	24	16	10	14	4	83
17,024	at Hornets		38	90	0.422	17	50	0.340	10	12	0.833	13	43	56	23	16	6	15	7	103
11/10	Pacers	W	45	88	0.511	21	46	0.457	21	25	0.840	5	27	32	27	22	6	10	4	132
17,274	vs. Knicks		46	83	0.554	7	25	0.280	22	27	0.815	8	31	39	23	20	5	14	3	121
11/13	Pacers	L	32	84	0.381	10	30	0.333	16	18	0.889	7	34	41	22	19	10	17	6	90
17,087	at Magic		34	84	0.405	13	38	0.342	13	15	0.867	13	37	50	26	19	8	17	10	94
11/15	Pacers	L	44	86	0.512	14	35	0.400	9	11	0.818	8	31	39	28	15	8	20	4	111
17,274	vs. Heat		45	87	0.517	15	42	0.357	19	23	0.826	4	32	36	27	12	16	10	1	124
11/17	Pacers	W	44	85	0.518	13	29	0.448	18	20	0.900	10	35	45	30	16	6	11	6	119
16,184	vs. Heat		36	90	0.400	19	43	0.442	19	20	0.950	15	23	38	21	13	4	11	1	110
11/18	Pacers	L	44	99	0.444	15	40	0.375	16	20	0.800	12	20	32	29	19	17	11	5	119
19,025	at Raptors		48	82	0.585	14	29	0.483	20	28	0.714	10	36	46	27	26	5	23	9	130
11/20	Pacers	L	44	83	0.530	5	22	0.227	20	25	0.800	3	33	36	19	24	7	23	9	113
16,087	at Rockets		47	102	0.461	12	36	0.333	24	33	0.727	13	34	47	25	21	16	14	2	130
11/22	Pacers	L	43	91	0.473	11	34	0.324	20	27	0.741	14	32	46	30	17	11	16	6	117
17,341	at Bucks		48	90	0.533	17	36	0.472	16	20	0.800	10	34	44	33	19	10	18	4	129
11/24	Pacers	W	41	86	0.477	12	27	0.444	21	27	0.778	12	33	45	31	18	8	12	3	115
17,274	vs. Wizards		36	79	0.456	11	35	0.314	20	25	0.800	8	33	41	24	19	8	17	5	103
11/25	Pacers	W	43	91	0.473	17	47	0.362	11	16	0.688	7	34	41	30	16	10	15	2	114
16,059	vs. Pelicans		45	87	0.517	9	33	0.273	11	19	0.579	8	36	44	35	16	9	15	3	110
11/27	Pacers	W	46	94	0.489	13	32	0.406	16	20	0.800	19	28	47	27	21	10	12	10	121
17,274	vs. Trail Blazers		44	87	0.506	16	35	0.457	10	17	0.588	13	25	38	31	18	6	14	5	114
11/29	Pacers	L	41	85	0.482	12	33	0.364	12	13	0.923	7	25	32	23	18	9	16	4	106
17,274	vs. Pistons		48	83	0.578	18	38	0.474	16	20	0.800	7	37	44	35	16	9	18	5	130
12/1	Pacers	L	43	90	0.478	14	42	0.333	21	26	0.808	6	35	41	28	22	8	15	3	121
15,901	at Grizzlies		49	93	0.527	16	46	0.348	22	27	0.815	8	32	40	36	22	9	10	6	136
12/3	Pacers	L	38	84	0.452	12	30	0.400	23	28	0.821	9	25	34	21	23	8	21	6	111
17,741	at Raptors		44	81	0.543	13	33	0.394	21	29	0.724	6	36	42	28	26	9	21	4	122
TOTALS		22	935	1,931	0.484	272	732	0.372	377	482	0.782	197	682	879	601	454	186	331	108	2,519
OPPONENTS		22	952	1,952	0.488	295	811	0.364	421	542	0.777	238	721	959	582	427	176	325	98	2,620

PACERS													OPPONENTS												
DATE	OPPONENT	W/L	BENCH PTS	AVG	IN THE PAINT	AVG	SECOND CHANCE	AVG	FAST BREAK	AVG	POINTS OFF TO	AVG	BENCH PTS	AVG	IN THE PAINT	AVG	SECOND CHANCE	AVG	FAST BREAK	AVG	POINTS OFF TO	AVG			
10/23	at Detroit	W	46	46.0	52	52.0	12	12.0	15	15.0	12	12.0	24	24.0	50	50.0	17	17.0	10	10.0	14	14.0			
10/25	at New York	L	67	56.5	70	61.0	10	11.0	13	14.0	13	12.5	21	22.5	54	52.0	11	14.0	14	12.0	29	21.5			
10/27	Philadelphia	L	41	51.3	46	56.0	11	11.0	10	12.7	19	14.7	27	24.0	58	54.0	25	17.7	16	13.3	31	24.7			
10/28	at Orlando	L	34	47.0	48	54.0	10	10.8	8	11.5	17	15.3	22	23.5	40	50.5	12	16.3	7	11.8	10	21.0			
10/30	Boston	W	65	50.6	62	55.6	13	11.2	29	15.0	20	16.2	31	25.0	44	49.2	18	16.6	21	13.6	18	20.4			
11/1	at New Orleans	L	48	50.2	54	55.3	8	10.7	23	16.3	12	15.5	26	25.2	62	51.3	14	16.2	24	15.3	21	20.5			
11/4	at Dallas	W	29	47.1	76	58.3	2	9.4	26	17.7	9	14.6	34	26.4	58	52.3	8	15.0	15	15.3	9	18.9			
11/6	Orlando	W	42	46.5	42	56.3	3	8.6	12	17.0	13	14.4	40	28.1	70	54.5	18	15.4	12	14.9	17	18.6			
11/8	at Charlotte	L	14	42.9	48	55.3	8	8.6	18	17.1	15	14.4	37	29.1	38	52.7	26	16.6	6	13.9	18	18.6			
11/10	New York	W	16	40.2	38	53.6	9	8.6	19	17.3	13	14.3	9	27.1	64	53.8	13	16.2	6	13.1	11	17.8			
11/13	at Orlando	L	17	38.1	32	51.6	12	8.9	11	16.7	19	14.7	32	27.5	40	52.5	5	15.2	14	13.2	17	17.7			
11/15	Miami	L	54	39.4	48	51.3	11	9.1	11	16.3	15	14.8	35	28.2	44	51.8	9	14.7	19	13.7	20	17.9			
11/17	Miami	W	22	38.1	62	52.2	9	9.1	18	16.4	9	14.3	41	29.2	28	50.0	9	14.2	16	13.8	18	17.9			
11/18	at Toronto	L	41	38.3	52	52.1	14	9.4	22	16.8	24	15.0	24	28.8	66	51.1	19	14.6	16	14.0	18	17.9			
11/20	at Houston	L	46	38.8	66	53.1	4	9.1	12	16.5	14	14.9	40	29.5	66	52.1	16	14.7	23	14.6	30	18.7			
11/22	at Milwaukee	L	30	38.3	60	53.5	8	9.0	26	17.1	37	16.3	44	30.4	50	52.0	9	14.3	21	15.0	25	19.1			
11/24	Washington	W	46	38.7	56	53.6	16	9.4	16	17.0	17	16.4	29	30.4	44	51.5	6	13.8	9	14.6	14	18.8			
11/25	New Orleans	W	25	37.9	48	53.3	6	9.2	16	16.9	17	16.4	34	30.6	60	52.0	12	13.7	6	14.2	15	18.6			
11/27	Portland	W	16	36.8	54	53.4	22	9.9	15	16.8	17	16.4	27	30.4	42	51.5	19	14.0	4	13.6	15	18.4			
11/29	Detroit	L	31	36.5	44	52.9	14	10.1	16	16.8	21	16.7	43	31.0	52	51.5	12	13.9	13	13.6	27	18.9			
12/1	at Memphis	L	51	37.2	52	52.9	12	10.2	24	17.1	16	16.6	55	32.1	64	52.1	5	13.5	11	13.5	15	18.7			
12/3	at Toronto	L	29	36.8	48	52.6	11	10.2	11	16.9	17	16.6	26	31.9	56	52.3	9	13.3	14	13.5	23	18.9			
2024-25 TOTALS		9-13	810	36.8	1,158	52.6	225	10.2	371	16.9	366	16.6	701	31.9	1,150	52.3	292	13.3	297	13.5	415	18.9			
		PACERS	AVG.	HIGH										OPP.	AVG.	HIGH									
POINTS IN THE PAINT		1,158	52.6	76 at Mavericks, 11/04/2024										1,150	52.3	70 at Pacers, 11/06/2024									
2ND CHANCE POINTS		225	10.2	22 vs. Trail Blazers, 11/27/2024										292	13.3	26 at Hornets, 11/08/2024									
FAST BREAK POINTS		371	16.9	29 vs. Celtics, 10/30/2024										297	13.5	24 at Pelicans, 11/01/2024									
BENCH POINTS		810	36.8	67 at Knicks, 10/25/2024										701	31.9	55 at Grizzlies, 12/01/2024									
IND. HIGH OFF BENCH		30	--	Mathurin, 30 vs. Celtics, 10/30/2024										25	--	Beasley, 25 at Pacers, 11/29/2024									
POINTS OFF TURNOVER		366	16.6	37 at Bucks, 11/22/2024										415	18.9	31 at Pacers, 10/27/2024									

ALL

(AS OF DEC 4, 2024, 4:22 AM PST)

2024 : REGULAR SEASON

			PACERS									OPPONENTS											
DATE	OPPONENT	OVERALL REC	W/L	1ST	2ND	1ST HALF	3RD	4TH	2ND HALF	1ST OT	BIGGEST LEAD	TOTAL	1ST	2ND	1ST HALF	3RD	4TH	2ND HALF	1ST OT	BIGGEST LEAD	TOTAL	POINT DIFF.	
10/23	at Detroit	1-0	W	25	24	49	33	33	66	--	6	115	31	27	58	32	19	51	--	12	109	6	
10/25	at New York	1-1	L	24	21	45	19	34	53	--	4	98	25	36	61	34	28	62	--	33	123	-25	
10/27	Philadelphia	1-2	L	23	35	58	20	27	47	9	9	114	28	24	52	27	26	53	13	8	118	-4	
10/28	at Orlando	1-3	L	36	23	59	39	17	56	--	8	115	35	36	71	22	26	48	--	13	119	-4	
10/30	Boston	2-3	W	35	32	67	33	24	57	11	24	135	31	26	57	29	38	67	8	2	132	3	
11/1	at New Orleans	2-4	L	35	27	62	27	29	56	--	13	118	35	27	62	33	30	63	--	8	125	-7	
11/4	at Dallas	3-4	W	36	27	63	33	38	71	--	13	134	29	30	59	36	32	68	--	2	127	7	
11/6	Orlando	4-4	W	38	23	61	26	31	57	--	18	118	26	31	57	28	26	54	--	1	111	7	
11/8	at Charlotte	4-5	L	26	18	44	22	17	39	--	13	83	29	15	44	30	29	59	--	20	103	-20	
11/10	New York	5-5	W	29	29	58	34	40	74	--	14	132	26	35	61	33	27	60	--	10	121	11	
11/13	at Orlando	5-6	L	27	18	45	27	18	45	--	12	90	18	23	41	27	26	53	--	12	94	-4	
11/15	Miami	5-7	L	29	26	55	30	26	56	--	3	111	26	35	61	37	26	63	--	22	124	-13	
11/17	Miami	6-7	W	28	24	52	33	34	67	--	16	119	20	29	49	26	35	61	--	0	110	9	
11/18	at Toronto	6-8	L	27	30	57	25	37	62	--	1	119	34	35	69	27	34	61	--	22	130	-11	
11/20	at Houston	6-9	L	23	30	53	24	36	60	--	3	113	30	32	62	36	32	68	--	24	130	-17	
11/22	at Milwaukee	6-10	L	22	22	44	35	38	73	--	0	117	34	24	58	35	36	71	--	25	129	-12	
11/24	Washington	7-10	W	31	26	57	35	23	58	--	12	115	28	31	59	28	16	44	--	4	103	12	
11/25	New Orleans	8-10	W	29	30	59	28	27	55	--	17	114	25	32	57	26	27	53	--	2	110	4	
11/27	Portland	9-10	W	26	34	60	36	25	61	--	13	121	31	29	60	25	29	54	--	10	114	7	
11/29	Detroit	9-11	L	24	29	53	20	33	53	--	5	106	33	30	63	29	38	67	--	26	130	-24	
12/1	at Memphis	9-12	L	45	23	68	23	30	53	--	19	121	28	34	62	40	34	74	--	17	136	-15	
12/3	at Toronto	9-13	L	23	25	48	36	27	63	--	0	111	31	34	65	28	29	57	--	24	122	-11	
2024-25 TOTALS		9-13	--	641	576	1,217	638	644	1,282	20	--	2,519	633	655	1,288	668	643	1,311	21	--	2,620	-101	
AVG/GAME		--	--	29.1	26.2	55.3	29.0	29.3	58.3	10.0	10.1	114.5	28.8	29.8	58.5	30.4	29.2	59.6	10.5	13.5	119.1	-4.6	

PACERS RECORD WHEN...	OVERALL	HOME	ROAD	NUMBER OF TIMES RECORDING	POINTS	REB	AST	BLK	STL	DD	TD
Outrebounding opponent	5-3	4-1	1-2	M. Brown	1	--	--	--	--	--	--
Outrebounded by opponent	4-10	3-2	1-8	E. Freeman	--	--	--	--	--	--	--
Tied in Rebounding	0-0	0-0	0-0	J. Furphy	--	--	--	--	--	--	--
Shooting better than opponent	6-3	4-1	2-2	T. Haliburton	17	7	3	--	9	--	3
Shooting worse than opponent	3-10	3-2	0-8	I. Jackson	2	--	--	--	--	1	--
Shooting same than opponent	0-0	0-0	0-0	Q. Jackson	3	1	--	--	--	--	--
More FTM than opponent	3-3	3-0	0-3	J. Johnson	--	--	--	--	--	--	--
Less FTM than opponent	5-9	3-2	2-7	B. Mathurin	18	10	2	5	--	1	5
Same FTM than opponent	1-1	1-1	0-0	T. McConnell	14	--	--	--	--	2	--
More 3FGM than opponent	4-3	4-1	0-2	A. Nembhard	4	--	--	--	--	--	--
Less 3FGM than opponent	4-9	3-2	1-7	A. Nesmith	4	--	--	--	--	--	--
Same 3FGM than opponent	1-1	0-0	1-1	T. Newton	--	--	--	--	--	--	--
More assists than opponent	6-6	4-2	2-4	B. Sheppard	1	1	--	--	--	--	--
Less assists than opponent	3-7	3-1	0-6	P. Siakam	22	12	--	2	--	2	2
Same assists than opponent	0-0	0-0	0-0	O. Toppin	9	1	--	--	--	--	--
More turnovers than opponent	3-5	1-1	2-4	M. Turner	18	4	2	4	--	5	1
Less turnovers than opponent	5-7	5-1	0-6	J. Walker	4	--	--	--	--	3	--
Same turnovers than opponent	1-1	1-1	0-0	J. Wiseman	--	--	--	--	--	--	--
Bench outscores opponent bench	5-8	4-2	1-6	NUMBER OF TIMES LEADING TEAM IN... (INCLUDES TIES)							
Opponent bench outscores IND	4-5	3-1	1-4		PTS	REB	AST	BLK	STL	MIN	
Bench scoring equal	0-0	0-0	0-0	M. Brown	--	--	--	1	--	--	
Scoring less than 80 points	0-0	0-0	0-0	E. Freeman	--	--	--	--	--	--	
Scoring between 80-89 points	0-1	0-0	0-1	J. Furphy	--	--	--	2	--	--	
Scoring between 90-99 points	0-2	0-0	0-2	T. Haliburton	3	1	18	4	7	8	
Scoring between 100-109	0-1	0-1	0-0	I. Jackson	--	2	--	4	1	--	
Scoring 110 or more points	9-9	7-2	2-7	Q. Jackson	1	--	--	1	2	--	
Opponent scores less than 80	0-0	0-0	0-0	J. Johnson	--	--	--	--	--	--	
Opponent scores between 80-89	0-0	0-0	0-0	B. Mathurin	6	9	--	--	2	7	
Opponent scores between 90-99	0-1	0-0	0-1	T. McConnell	--	--	3	2	5	--	
Opponent scores between 100-109	2-1	1-0	1-1	A. Nembhard	--	--	2	--	2	--	
Opponent scores 110 or more	7-11	6-3	1-8	A. Nesmith	--	1	--	--	--	--	
				T. Newton	--	--	--	--	--	--	
				B. Sheppard	1	--	--	--	1	--	
				P. Siakam	7	4	1	3	6	5	
				O. Toppin	1	1	--	2	--	--	
				M. Turner	3	8	--	18	1	2	
				J. Walker	--	1	--	2	10	--	
				J. Wiseman	--	--	--	--	--	--	

STARTING LINEUPS

LAST USED	GAME	FORWARD	FORWARD	CENTER	GUARD	GUARD	RECORD
10/28	at Magic	Nesmith	Siakam	Turner	Nembhard	Haliburton	1-3
10/30	vs. Celtics	Nesmith	Siakam	Jackson	Nembhard	Haliburton	1-0
11/1	at Pelicans	Nesmith	Siakam	Turner	Mathurin	Haliburton	0-1
11/17	vs. Heat	Mathurin	Siakam	Turner	Sheppard	Haliburton	2-3
11/18	at Raptors	Walker	Siakam	Freeman	Mathurin	Haliburton	0-1
11/29	vs. Pistons	Mathurin	Siakam	Turner	Jackson	Haliburton	3-3
12/3	at Raptors	Mathurin	Siakam	Turner	Nembhard	Haliburton	2-2



GAMES MISSED DUE TO INJURIES/SUSPENSIONS

NAME	INJURY/ILLNESS	DATES OUT	GAMES MISSED
J. Furphy	N/a; Strep Throat	10/28	1
	Left Ankle; Sprain	11/25	1
I. Jackson	Right Groin; Strain	10/23	1
	Right Achilles Tendon; Tear	11/4 through 12/3	16
T. McConnell	N/a; Illness	11/8	1
A. Nembhard	Left Knee; Soreness	11/1 through 11/4; 11/10	3
	Left Knee; Sore	11/8	1
	Left Knee; Patellofemoral Inflammation	11/13 through 11/17; 11/24 through 11/29	7
	Left Patellofemoral; Inflammation	11/18 through 11/22	3
A. Nesmith	Left Ankle; Sprain	11/4 through 12/3	16
B. Sheppard	Left Oblique; Strain	11/18 through 12/3	9
O. Toppin	Left Ankle; Sprain	11/10	1
M. Turner	Left Ankle; Sprain	10/30	1
	Right Calf; Soreness	11/18	1
J. Wiseman	Left Achilles Tendon; Tear	10/25 through 11/27; 12/1 through 12/3	20
	Right Achilles Tendon; Tear	11/29	1
TOTAL GAMES MISSED			83

INDIANA PACERS

OPPONENTS

Points	38	Benedict Mathurin vs. NYK 11/10/2024	50	Paolo Banchero at ORL 10/28/2024
Points in a Quarter	17	Benedict Mathurin (4th) at TOR 11/18/2024	19	Tyler Herro (4th) vs. MIA 11/17/2024
Points in a Half	23	Myles Turner (2nd) vs. MIA 11/17/2024	19	Paolo Banchero (1st) at ORL 10/28/2024
Field Goals	14	Myles Turner vs. MIA 11/17/2024	38	Tyrese Maxey (2nd) vs. PHI 10/27/2024
Field Goal Attempts	23	Tyrese Haliburton vs. NOP 11/25/2024	16	Paolo Banchero at ORL 10/28/2024
	23	Myles Turner vs. MIA 11/17/2024	32	Tyrese Maxey vs. PHI 10/27/2024
Field Goal Percentage	1.000	Jarace Walker (7-7) vs. ORL 11/06/2024	1.000	Haywood Highsmith (6-6) vs. MIA 11/15/2024
	1.000	T.J. McConnell (7-7) vs. ORL 11/06/2024		
3-PT Field Goal	9	Tyrese Haliburton vs. NOP 11/25/2024	7	Tyler Herro vs. MIA 11/17/2024
3-PT FG Attempts	18	Tyrese Haliburton vs. NOP 11/25/2024	7	Brandon Miller at CHA 11/08/2024
			18	LaMelo Ball at CHA 11/08/2024
3-PT FG Percentage	1.000	Jarace Walker (3-3) vs. MIA 11/15/2024	18	Jayson Tatum vs. BOS 10/30/2024
	1.000	Jarace Walker (3-3) vs. ORL 11/06/2024	1.000	Derrick White (5-5) vs. BOS 10/30/2024
Free Throws	13	Benedict Mathurin vs. ORL 11/06/2024	15	Paolo Banchero at ORL 10/28/2024
Free Throw Attempts	14	Benedict Mathurin vs. ORL 11/06/2024	22	Paolo Banchero at ORL 10/28/2024
Free Throw Percentage	1.000	Benedict Mathurin (8-8) vs. MIA 11/17/2024	1.000	Jaren Jackson Jr. (6-6) at MEM 12/01/2024
			1.000	Nikola Jovic (6-6) vs. MIA 11/17/2024
			1.000	Tyler Herro (6-6) vs. MIA 11/15/2024
			1.000	Luke Kornet (6-6) vs. BOS 10/30/2024
			1.000	Cade Cunningham (6-6) at DET 10/23/2024
Offensive Rebounds	7	Isaiah Jackson at ORL 10/28/2024	7	Luke Kornet vs. BOS 10/30/2024
Defensive Rebounds	11	Benedict Mathurin at ORL 11/13/2024	12	Andre Drummond vs. PHI 10/27/2024
Total Rebounds	12	Benedict Mathurin vs. MIA 11/17/2024	17	Andre Drummond vs. PHI 10/27/2024
	12	Benedict Mathurin at ORL 11/13/2024		
Assists	14	Tyrese Haliburton vs. NYK 11/10/2024	21	Elfrid Payton vs. NOP 11/25/2024
Steals	5	Jarace Walker vs. DET 11/29/2024	6	Tari Eason at HOU 11/20/2024
	5	T.J. McConnell at TOR 11/18/2024		
	5	Tyrese Haliburton at TOR 11/18/2024		
Blocks	5	Myles Turner vs. POR 11/27/2024	4	Jalen Duren vs. DET 11/29/2024
	5	Myles Turner at HOU 11/20/2024		
Minutes	42:38	Benedict Mathurin vs. BOS 10/30/2024	47:47	Tyrese Maxey vs. PHI 10/27/2024
Points in Paint	18	Quenton Jackson at HOU 11/20/2024	26	Giannis Antetokounmpo at MIL 11/22/2024
	18	Myles Turner vs. MIA 11/17/2024	26	Jakob Poeltl at TOR 11/18/2024
	18	Pascal Siakam at DAL 11/04/2024	26	Zion Williamson at NOP 11/01/2024
Second Chance Points	9	Benedict Mathurin vs. POR 11/27/2024	9	Franz Wagner vs. ORL 11/06/2024
Fast Break Points	15	Benedict Mathurin vs. NYK 11/10/2024	10	Giannis Antetokounmpo at MIL 11/22/2024

PACERS HIGHS	PACERS LOWS	CATEGORY	OPPONENTS HIGHS	OPPONENTS LOWS
135 vs. BOS 10/30/2024	83 at CHA 11/08/2024	Points	136 at MEM 12/01/2024	94 at ORL 11/13/2024
45 at MEM 12/01/2024	22 at MIL 11/22/2024	Points/1st Qtr.	35 (2) at NOP 11/01/2024	18 at ORL 11/13/2024
35 vs. PHI 10/27/2024	18 (2) at ORL 11/13/2024	Points/2nd Qtr.	36 (2) at ORL 10/28/2024	15 at CHA 11/08/2024
68 at MEM 12/01/2024	44 (2) at CHA 11/08/2024	Points/1st Half	71 at ORL 10/28/2024	41 at ORL 11/13/2024
39 at ORL 10/28/2024	19 at NYK 10/25/2024	Points/3rd Qtr.	40 at MEM 12/01/2024	22 at ORL 10/28/2024
40 vs. NYK 11/10/2024	17 (2) at CHA 11/08/2024	Points/4th Qtr.	38 (2) vs. DET 11/29/2024	16 vs. WAS 11/24/2024
74 vs. NYK 11/10/2024	39 at CHA 11/08/2024	Points/2nd Half	74 at MEM 12/01/2024	44 vs. WAS 11/24/2024
54 at DAL 11/04/2024	32 at ORL 11/13/2024	Field Goals	49 (2) at MEM 12/01/2024	34 at ORL 11/13/2024
104 vs. BOS 10/30/2024	76 vs. ORL 11/06/2024	Field Goal Attempts	109 vs. BOS 10/30/2024	79 vs. WAS 11/24/2024
.568 at DAL 11/04/2024	.381 at ORL 11/13/2024	Field Goal Percentage	.585 at TOR 11/18/2024	.400 vs. MIA 11/17/2024
21 vs. NYK 11/10/2024	3 at NYK 10/25/2024	3-PT Field Goal	19 (2) vs. MIA 11/17/2024	7 (2) vs. NYK 11/10/2024
47 vs. NOP 11/25/2024	22 at HOU 11/20/2024	3-PT FG Attempts	57 vs. BOS 10/30/2024	25 (2) vs. NYK 11/10/2024
.462 vs. ORL 11/06/2024	.100 at NYK 10/25/2024	3-PT FG Percentage	.483 at TOR 11/18/2024	.262 vs. PHI 10/27/2024
24 vs. ORL 11/06/2024	8 at CHA 11/08/2024	Free Throws	28 at ORL 10/28/2024	10 (2) vs. POR 11/27/2024
34 vs. PHI 10/27/2024	11 vs. MIA 11/15/2024	Free Throw Attempts	38 at ORL 10/28/2024	12 at CHA 11/08/2024
.923 (2) vs. DET 11/29/2024	.571 at CHA 11/08/2024	Free Throw Percentage	.950 vs. MIA 11/17/2024	.579 vs. NOP 11/25/2024
19 vs. POR 11/27/2024	3 at HOU 11/20/2024	Offensive Rebounds	20 vs. PHI 10/27/2024	4 vs. MIA 11/15/2024
41 vs. BOS 10/30/2024	20 at TOR 11/18/2024	Defensive Rebounds	43 at CHA 11/08/2024	23 vs. MIA 11/17/2024
57 vs. BOS 10/30/2024	32 (3) vs. DET 11/29/2024	Total Rebounds	56 at CHA 11/08/2024	36 vs. MIA 11/15/2024
35 at NOP 11/01/2024	19 at HOU 11/20/2024	Assists	36 at MEM 12/01/2024	15 vs. PHI 10/27/2024
17 at TOR 11/18/2024	3 at NOP 11/01/2024	Steals	16 (2) at HOU 11/20/2024	4 (2) vs. MIA 11/17/2024
25 at ORL 10/28/2024	13 at CHA 11/08/2024	Team Fouls	23 at ORL 10/28/2024	12 (3) vs. DET 11/29/2024
28 at ORL 10/28/2024	15 vs. MIA 11/15/2024	Personal Fouls	26 (3) at TOR 12/03/2024	12 vs. MIA 11/15/2024
23 at HOU 11/20/2024	6 vs. NYK 11/10/2024	Turnovers	23 at TOR 11/18/2024	6 at NOP 11/01/2024
10 vs. POR 11/27/2024	2 vs. NOP 11/25/2024	Blocks	10 at ORL 11/13/2024	1 (2) vs. MIA 11/17/2024
76 at DAL 11/04/2024	32 at ORL 11/13/2024	Points in Paint	70 vs. ORL 11/06/2024	28 vs. MIA 11/17/2024
22 vs. POR 11/27/2024	2 at DAL 11/04/2024	Second Chance Points	26 at CHA 11/08/2024	5 (2) at MEM 12/01/2024
29 vs. BOS 10/30/2024	8 at ORL 10/28/2024	Fast Break Points	24 at NOP 11/01/2024	4 vs. POR 11/27/2024
24 vs. BOS 10/30/2024	0 (2) at TOR 12/03/2024	Biggest Lead	33 at NYK 10/25/2024	0 vs. MIA 11/17/2024
67 at NYK 10/25/2024	14 at CHA 11/08/2024	Bench Points	55 at MEM 12/01/2024	9 vs. NYK 11/10/2024
37 at MIL 11/22/2024	9 (2) vs. MIA 11/17/2024	Points Off Turnovers	31 vs. PHI 10/27/2024	9 at DAL 11/04/2024

TEAM TREND	TTL	LAST GAME	TEAM TREND	TTL	LAST GAME	PLAYER TREND	TTL	LAST GAME
<4 Pacers w/ 10+ pts	0-2	@ ORL 11/13/24	Pacers shoot 50.0% or better	5-3	@ HOU 11/20/24	Tyrese Haliburton w/30+ pts	2-1	@ TOR 12/3/24
4+ Pacers w/ 10+ pts	9-11	@ TOR 12/3/24	Opp shoots 50.0% or better	5-7	@ TOR 12/3/24	Tyrese Haliburton w/20+ pts	5-2	@ TOR 12/3/24
5+ Pacers w/ 10+ pts	6-10	@ TOR 12/3/24	Pacers shoot 45.0% or better	9-10	@ TOR 12/3/24	Tyrese Haliburton w/10+ asts	6-3	vs. POR 11/27/24
6+ Pacers w/ 10+ pts	4-6	@ TOR 12/3/24	Pacers shoot 44.0% or below	0-2	@ ORL 11/13/24	Tyrese Haliburton w/double-double	6-2	vs. POR 11/27/24
7+ Pacers w/ 10+ pts	3-2	vs. WAS 11/24/24	Pacers shoot 40.0% or below	0-2	@ ORL 11/13/24	Isaiah Jackson w/10+ pts	1-1	vs. BOS 10/30/24
8+ Pacers w/ 10+ pts	0-0		Opp shoots 45.0% or better	6-10	@ TOR 12/3/24	Benedict Mathurin w/30+ pts	2-0	vs. NYK 11/10/24
Pacers no 20+ pt scorer	0-1	@ MEM 12/1/24	Opp shoots 40.0% or below	1-0	vs. MIA 11/17/24	Benedict Mathurin w/20+ pts	5-5	vs. POR 11/27/24
Opp no 20+ pt scorer	1-0	vs. WAS 11/24/24	Pacers w/10+ 3-pointers made	8-10	@ TOR 12/3/24	Benedict Mathurin w/10+ pts	9-9	@ TOR 12/3/24
2+ Pacers w/20+ pt scorer	6-5	vs. POR 11/27/24	Opp w/10+ 3-pointers made	5-13	@ TOR 12/3/24	Benedict Mathurin w/10+ REB	4-1	vs. POR 11/27/24
2+ Opp w/20+ pt scorer	5-10	@ TOR 12/3/24	Pacers w/15+ 3-pointers made	3-2	vs. NOP 11/25/24	Benedict Mathurin w/double-double	4-1	vs. POR 11/27/24
3+ Pacers w/20+ pt scorer	4-0	vs. POR 11/27/24	Opp w/15+ 3-pointers made	4-5	@ MEM 12/1/24	T.J. McConnell w/10+ pts	5-9	@ TOR 12/3/24
3+ Opp w/20+ pt scorer	4-3	vs. DET 11/29/24	Pacers 3FG% 40.0% or better	6-5	@ TOR 12/3/24	Andrew Nembhard w/10+ pts	1-3	@ MEM 12/1/24
Pacers w/30+ pt scorer	5-1	@ TOR 12/3/24	Opp 3FG% 40.0% or better	3-4	vs. DET 11/29/24	Aaron Nesmith w/10+ pts	1-3	@ NOP 11/1/24
Opp w/30+ pt scorer	4-9	@ TOR 12/3/24	Pacers FT% 80.0 or better	6-7	@ TOR 12/3/24	Pascal Siakam w/10+ pts	9-13	@ TOR 12/3/24
All 5 Starters w/10+ pts	2-3	vs. NOP 11/25/24	Opp FT% 80.0 or better	6-6	@ MEM 12/1/24	Pascal Siakam w/20+ pts	5-7	vs. DET 11/29/24
Opp 5 Starters w/10+ pts	2-4	vs. DET 11/29/24	Pacers FT% below 70.0	2-4	vs. NOP 11/25/24	Pascal Siakam w/10+ REB	1-1	@ TOR 11/18/24
2+ reserves w/10+ pts	5-8	@ TOR 12/3/24	Opp FT% below 70.0	2-0	vs. POR 11/27/24	Pascal Siakam w/double-double	1-1	@ TOR 11/18/24
Opp 2+ reserves w/10+ pts	3-4	@ MEM 12/1/24	Pacers FTM >= Opp FTA	0-2	@ MIL 11/22/24	Ben Sheppard w/10+ pts	0-1	@ NOP 11/1/24
3+ reserves w/10+ pts	2-2	vs. WAS 11/24/24	Opp FTM >= Pacers FTA	2-5	vs. DET 11/29/24	Obi Toppin w/20+ pts	0-1	vs. MIA 11/15/24
Opp 3+ reserves w/10+ pts	0-1	@ MEM 12/1/24	Pacers FG% >= Opp FG%	6-3	vs. WAS 11/24/24	Obi Toppin w/10+ pts	3-6	@ TOR 12/3/24
Pacers <20 pts. in 1st qtr	1-1	vs. BOS 10/30/24	Opp FG% >= Pacers FG%	3-8	@ TOR 12/3/24	Myles Turner w/30+ pts	2-0	vs. MIA 11/17/24
Opp <20 pts. in 1st qtr	1-2	@ ORL 11/13/24	Pacers w/30+ FTA	0-2	@ ORL 10/28/24	Myles Turner w/20+ pts	4-0	vs. MIA 11/17/24
Pacers w/30+ pts in 1st qtr	4-3	@ MEM 12/1/24	Opp w/30+ FTA	1-3	@ HOU 11/20/24	Myles Turner w/10+ pts	8-10	@ TOR 12/3/24
Opp w/30+ pts in 1st qtr	3-7	@ TOR 12/3/24	Pacers w/20+ asts	9-12	@ TOR 12/3/24	Myles Turner w/10+ REB	2-2	vs. DET 11/29/24
Pacers under 50 pts 1st half	1-5	@ TOR 12/3/24	Opp w/20+ asts	9-11	@ TOR 12/3/24	Myles Turner w/double-double	2-1	@ CHA 11/8/24
Opp under 50 pts 1st half	1-2	vs. MIA 11/17/24	Pacers w/25+ asts	8-8	@ MEM 12/1/24			
Pacers 50+ pts 1st half	8-8	@ MEM 12/1/24	Opp w/25+ asts	4-10	@ TOR 12/3/24			
Opp 50+ pts 1st half	8-11	@ TOR 12/3/24	Pacers w/30+ asts	6-2	vs. NOP 11/25/24			
Pacers 60+ pts in 1st half	4-3	@ MEM 12/1/24	Opp w/30+ asts	2-3	@ MEM 12/1/24			
Opp 60+ pts in 1st half	3-10	@ TOR 12/3/24	Pacers asts >= Opp asts	6-6	vs. WAS 11/24/24			
Pacers lead by 10+ pts	8-4	@ MEM 12/1/24	Opp asts >= Pacers asts	3-7	@ TOR 12/3/24			
Opp leads by 10+ pts	3-11	@ TOR 12/3/24	Pacers w/12 or fewer TOs	6-3	vs. POR 11/27/24			
Games decided by 10+ points	2-9	@ TOR 12/3/24	Opp w/12 or fewer TOs	3-4	@ MEM 12/1/24			
Games decided by 4-9 points	6-4	vs. POR 11/27/24	Pacers w/20+ TOs	0-3	@ TOR 12/3/24			
Games decided by 3 or less points	1-0	vs. BOS 10/30/24	Opp w/20+ TOs	0-2	@ TOR 12/3/24			
Both teams score 100+ pts	9-10	@ TOR 12/3/24	Pacers TO >= Opp TO	3-5	@ MEM 12/1/24			
Both teams under 100 pts	0-1	@ ORL 11/13/24	Opp TO >= Pacers TO	5-7	@ TOR 12/3/24			
Pacers score under 100 pts	0-3	@ ORL 11/13/24	Pacers w/50+ REB	6-5	@ MEM 12/1/24			
Opp scores under 100 pts	0-1	@ ORL 11/13/24	Opp w/50+ REB	3-9	@ TOR 12/3/24			
Pacers score 100+ pts	9-10	@ TOR 12/3/24	Pacers REB >= Opp REB	5-3	@ MEM 12/1/24			
Opp scores 100+ pts	9-12	@ TOR 12/3/24	Opp REB >= Pacers REB	4-10	@ TOR 12/3/24			
Pacers score 110+ pts	9-9	@ TOR 12/3/24	Pacers w/10+ more REB than Opp	2-0	vs. POR 11/27/24			
Opp scores 110+ pts	7-11	@ TOR 12/3/24	Opp w/10+ more REB than IND	0-6	@ TOR 12/3/24			
Pacers tied or lead after the 3rd qtr	7-2	vs. POR 11/27/24	Pacers w/10+ stls	4-4	vs. POR 11/27/24			
Pacers tied or lead at halftime	6-5	@ MEM 12/1/24	Opp w/10+ stls	1-3	@ MIL 11/22/24			
Pacers tied or lead after 1st qtr	7-5	@ MEM 12/1/24	2+ Pacers w/double-double	5-0	vs. POR 11/27/24			
Pacers trailing after the 3rd qtr	2-11	@ TOR 12/3/24	2+ Opp w/double-double	2-4	vs. DET 11/29/24			
Pacers trailing at halftime	3-8	@ TOR 12/3/24	3+ Pacers w/double-double	1-0	vs. BOS 10/30/24			
Pacers trailing after 1st qtr	2-8	@ TOR 12/3/24	3+ Opp w/double-double	0-0				
1st game Back-to-Back	2-2	@ TOR 12/3/24	Pacers PITP >= Opp PITP	6-5	vs. POR 11/27/24			
2nd game Back-to-Back	1-2	vs. NOP 11/25/24	Opp PITP >= Pacers PITP	3-7	@ TOR 12/3/24			
1st game after a win	3-6	vs. DET 11/29/24	Pacers 2CP >= Opp 2CP	2-5	@ TOR 12/3/24			
1st game after a loss	5-7	@ TOR 12/3/24	Opp 2CP >= Pacers 2CP	6-8	vs. NOP 11/25/24			
On Monday	2-2	vs. NOP 11/25/24	Pacers FB Pts >= Opp FB Pts	8-6	@ MEM 12/1/24			
On Tuesday	0-1	@ TOR 12/3/24	Opp FB Pts >= Pacers FB Pts	0-7	@ TOR 12/3/24			
On Wednesday	4-2	vs. POR 11/27/24	+3 Blocks	8-13	@ TOR 12/3/24			
On Thursday	0-0		+5 Blocks	4-6	@ TOR 12/3/24			
On Friday	0-6	vs. DET 11/29/24						
On Saturday	0-0							
On Sunday	3-2	@ MEM 12/1/24						
October	2-3	vs. BOS 10/30/24						
November	7-8	vs. DET 11/29/24						
December	0-2	@ TOR 12/3/24						

CAREER REGULAR SEASON RECORD (23RD SEASON): 952-841 (.531)

REGULAR SEASON RECORD WITH PACERS (8TH SEASON): 297-299 (.498)

CAREER PLAYOFF RECORD (15 PLAYOFF APPEARANCES): 71-79 (.473)

PLAYOFF RECORD WITH PACERS (4 PLAYOFF APPEARANCES): 26-26 (.500)

Seeking an established leader and winner to fill their coaching vacancy after the 2020-21 season, the Pacers turned to a familiar voice as they named Rick Carlisle as the team's head coach on June 30, 2021.

"I want to thank Herb Simon, Kevin (Pritchard), Chad (Buchanan) and the Pacers organization for having me back for a third time," said Carlisle during his introductory press conference. "This has been a very special place for me and my family."

After making significant strides in his second season in 2022-23, the Pacers saw another significant jump in 2023-24 as the team earned early success while earning a spot in the NBA's inaugural In-Season Tournament championship game. Tyrese Haliburton improved under Carlisle's tutelage, earning a spot on the All-NBA Team for the first time in his career before leading Indiana back to the Eastern Conference Finals for the first time since the 2013-14 season.

The Pacers made postseason appearances in each of Carlisle's first three seasons (2003-06) as head coach while winning 18 playoff games over that span. Indiana reached the Eastern Conference Semifinals in 2004-05 before falling in six games to the eventual-Eastern Conference champion Detroit Pistons.

He also served as an assistant coach for the Pacers under head coach Larry Bird from 1997-2000. Carlisle helped lead the team to three straight Eastern Conference Finals appearances, including the franchise's first appearance in the NBA Finals in 2000.

Carlisle ranks third among active NBA head coaches in career coaching victories behind San Antonio's Gregg Popovich and Milwaukee's Doc Rivers. Over the course of the 2023-24 season, he became the Pacers' franchise leader in NBA coaching wins, surpassing the previous mark held by Frank Vogel (250). He is now one of four coaches to lead two different franchises in NBA coaching victories (Red Auerbach, Phil Jackson, Lenny Wilkens). Carlisle has also climbed into 12th place in NBA history in career victories, most recently passing Red Auerbach (938) with Indiana's win over Brooklyn April 1, 2024.

Carlisle has now led his teams to the playoffs 16 times in his 23 seasons and ranks 17th in NBA history with 63 playoff victories.

"Rick is a proven winner, a champion and will be a Hall of Fame coach," said Pacers President of Basketball Operations Kevin Pritchard. "He has demonstrated throughout his career an ability to build something with sustainable success. He has great respect for our franchise and our fans from his previous times here."

RICK CARLISLE'S OVERALL RECORD

REGULAR SEASON			
2001-02	Pistons	50-32	.610
2002-03	Pistons	50-32	.610
2003-04	Pacers	61-21	.744
2004-05	Pacers	44-38	.537
2005-06	Pacers	41-41	.500
2006-07	Pacers	35-47	.427
2008-09	Mavericks	50-32	.610
2009-10	Mavericks	55-27	.671
2010-11	Mavericks	57-25	.695
2011-12	Mavericks	36-30	.545
2012-13	Mavericks	41-41	.500
2013-14	Mavericks	49-33	.598
2014-15	Mavericks	50-32	.610
2015-16	Mavericks	42-40	.512
2016-17	Mavericks	33-49	.402
2017-18	Mavericks	24-58	.293
2018-19	Mavericks	33-49	.402
2019-20	Mavericks	43-32	.573
2020-21	Mavericks	42-30	.583
2021-22	Pacers	25-57	.305
2022-23	Pacers	35-47	.427
2023-24	Pacers	47-35	.573
2024-25	Pacers	9-13	.409
TOTALS		952-841	.531

RICK CARLISLE'S ALL-TIME RECORD VS. THE NBA (ENTERING 12/04/2024)

VS. WEST CONFERENCE: 467-468

TEAM	W	L	TEAM	W	L	TEAM	W	L
Jazz	36	28	Clippers	32	31	Grizzlies	36	32
Nuggets	26	38	Kings	35	29	Mavericks	9	10
Thunder	30	33	Lakers	30	34	Pelicans	41	31
Timberwolves	35	28	Suns	31	34	Rockets	36	32
Trail Blazers	35	30	Warriors	32	32	Spurs	23	46
NORTHWEST	162	157	PACIFIC	160	160	SOUTHWEST	145	151

VS. EAST CONFERENCE: 485-373

TEAM	W	L	TEAM	W	L	TEAM	W	L
76ers	32	26	Bucks	33	30	Hawks	31	28
Celtics	33	29	Bulls	33	28	Heat	31	28
Knicks	36	26	Cavaliers	33	28	Hornets	31	20
Nets	31	25	Pacers	18	15	Magic	37	23
Raptors	32	28	Pistons	33	21	Wizards	41	18
ATLANTIC	164	134	CENTRAL	150	122	SOUTHEAST	171	117

CAREER REGULAR SEASON RECORD: 952-841

REGULAR SEASON RECORD WITH PACERS: 297-299

Carlisle began his head coaching career with Detroit in 2001-02. During his two-season tenure, the Pistons won 61 percent (100-64) of their games to go along with two Central Division championships and a trip to the 2003 Eastern Conference Finals. Following his first season, Carlisle earned the NBA's Coach of the Year award.

Including his two seasons with Detroit and first with Indiana in 2003-04, Carlisle became the first coach since Pat Riley to win 50 games and division championships in each of his first three seasons as a head coach.

Carlisle completed 13 seasons as the head coach of the Dallas Mavericks from 2008-21. He became the winningest coach in Mavericks history in 2015 and finished with a 555-478 overall record (.537) in Dallas. He guided the Mavericks to the franchise's first world championship in 2011 while posting a 16-5 mark during the 2011 postseason. Overall, Carlisle led the Mavericks to the postseason nine times in his 13 seasons with the team.

Also an NBA champion as a player with the Boston Celtics in 1986, Carlisle is one of only 14 individuals to win an NBA championship as both a player and a head coach.

Carlisle served as an ESPN studio analyst during the 2007-08 NBA season before taking the lead coaching role with the Mavericks. He also currently holds the role as president of the NBA Coaches Association.

Carlisle began his coaching career in 1989 as an assistant with the New Jersey Nets. In five seasons with the Nets, he had the opportunity to work under Hall of Fame coaches Bill Fitch and Chuck Daly. Carlisle then moved on to Portland, where he spent three seasons as an assistant under P.J. Carlesimo. ¶

In 1984, Carlisle began his NBA career as the only rookie to earn a roster spot with the Boston Celtics. He spent three seasons in Boston and enjoyed his best year as a professional for the 1986 NBA champions. He played one year with the New York Knicks under head coach Rick Pitino before moving on to New Jersey, where he played briefly for Fitch before being offered an assistant coaching position with the franchise.

Collegiately, Carlisle played two years at the University of Maine before transferring to the University of Virginia, where he was co-captain of the Cavaliers' 1984 Final Four team.

A native of Ogdensburg, New York, Carlisle graduated from Virginia in 1984 with a B.A. in psychology. He and his wife, Donna, have a daughter, Abby. He enjoys golf, piano, table tennis, flying his plane and spending time with his family, which includes two dogs, Zoe and Daisy.


2024-25 COACHES CHALLENGE	TOTAL	SUCCESSFUL	UNSUCCESSFUL	PCT
Indiana Pacers	12	8	4	66.7%

Head Coaching Victories - Pacers NBA Franchise History

1.	Rick Carlisle	297-299	.499
2.	Frank Vogel	250-181	.580
3.	Larry Brown	190-138	.579
4.	Nate McMillan	183-146	.574
5.	Larry Bird	147-67	.687
6.	Bob Leonard	142-186	.433

Head Coaching Victories - NBA History

9.	Larry Brown	1,098-904	.548
10.	Rick Adelman	1,042-749	.582
11.	Rick Carlisle	952-841	.530
12.	Bill Fitch	944-1,106	.460
13.	Red Auerbach	938-481	.661



#3 Moses Brown

Center • 7-2 • 255lbs • 13/10/99 • UCLA/

5 Years Pro

	GP	GS	PPG	RPG	APG	SPG	BPG	MPG	FG%	3FG%	FT%
2024-25	8	0	3.6	1.6	0.0	0.25	0.13	5.6	.650	.000	.600
Career	158	44	5.1	4.9	0.1	0.32	0.54	11.6	.566	.000	.538
	POINTS				REB	AST	BLK	STL			
	10+	20+	30+		10+	10+	3+	3+	DBL-DBL	TPL-DBL	
2024-25	1	--	--	--	--	--	--	--	--	--	--
Career	30	4	--	--	28	--	5	--	18	--	--

RECENT GAMES

OPPONENT	W/L	MIN	FG-A	3P-A	FT-A	OR	DR	TR	A	PF	ST	TO	BS	PTS
12/3 at TOR	L	3:06	0-0	0-0	0-0	0	0	0	0	0	0	1	0	0
12/1 at MEM	L	02:44	0-0	0-0	0-0	0	0	0	0	0	0	0	0	0
11/29 vs. DET	L	4:36	0-0	0-0	0-0	0	1	1	0	0	1	2	0	0
11/27 vs. POR	W	3:48	1-3	0-0	0-0	0	1	1	0	0	0	0	0	2
11/25 vs. NOP	W	10:21	3-4	0-0	0-0	1	1	2	0	2	1	3	0	6

▮ Signed with the Pacers Nov. 20...Made his team debut that night as he finished with six points and four rebounds at Houston, 11/20.

▮ In his third outing with Indiana, Brown scored 15 points on 6-for-8 shooting to go with four rebounds in 12 minutes off the bench in a win over Washington, 11/24.

▮ Signed with the New York Knicks during the preseason before he was waived and assigned to the Westchester Knicks of the NBA G League...Made four starts for Westchester and averaged 18.5 points, 13.3 rebounds and 2.3 blocks per game.

▮ Brown has appeared in 150 games (44 starts) over five NBA seasons with Portland (2019-20; 2023-24), Oklahoma City (2020-21), Dallas (2021-22), Cleveland (2022), the Los Angeles Clippers (2022-23) and Brooklyn (2023)...He holds career averages of 5.2 points and 5.0 rebounds per game and has shot 56.3 percent from the field...He has appeared in 52 regular season G League games in his career while averaging 15.2 points, 10.0 rebounds and 1.5 blocks per game.

	2024-25 HIGHS	CAREER HIGHS
PTS	15 vs. WAS 11/24/24	24 vs. LAC 5/16/21
FGM	6 vs. WAS 11/24/24	12 vs. LAC 5/16/21
FGA	8 vs. WAS 11/24/24	19 vs. LAC 5/16/21
3FGM	--	--
3FGA	--	--
FTM	3 vs. WAS 11/24/24	8 2 times (vs. IND, 11/27/22)
FTA	5 vs. WAS 11/24/24	12 vs. IND 11/27/22
OREB	1 4 times (vs. NOP, 11/25/24)	10 at MIN 1/6/23
DREB	3 2 times (vs. WAS, 11/24/24)	17 vs. BOS 3/27/21
TREB	4 2 times (vs. WAS, 11/24/24)	23 vs. BOS 3/27/21
ASTS	--	3 vs. LAC 5/16/21
STLS	1 2 times (vs. DET, 11/29/24)	2 10 times (@ SAC, 4/14/24)
BLKS	1 vs. WAS 11/24/24	7 vs. LAC 5/16/21
MINs	12 vs. WAS 11/24/24	38 vs. LAC 5/16/21



#8 Enrique Freeman

Forward • 6-7 • 215lbs • 29/7/00 • Akron/

Rookie

	GP	GS	PPG	RPG	APG	SPG	BPG	MPG	FG%	3FG%	FT%
2024-25	13	1	1.5	0.8	0.5	0.15	0.15	7.9	.412	.200	.556
Career	13	1	1.5	0.8	0.5	0.15	0.15	7.9	.412	.200	.556
	POINTS				REB	AST	BLK	STL			
	10+	20+	30+		10+	10+	3+	3+	DBL-DBL	TPL-DBL	
2024-25	--	--	--	--	--	--	--	--	--	--	--
Career	--	--	--	--	--	--	--	--	--	--	--

RECENT GAMES


OPPONENT	W/L	MIN	FG-A	3P-A	FT-A	OR	DR	TR	A	PF	ST	TO	BS	PTS
12/3 at TOR	L	03:18	0-0	0-0	0-0	0	1	1	0	0	0	0	1	0
12/1 at MEM	L	2:44	0-1	0-0	0-0	0	0	0	0	0	0	0	0	0
11/29 vs. DET	L	3:40	1-1	0-0	0-0	0	0	0	1	0	0	0	0	2
11/27 vs. POR	W													
11/25 vs. NOP	W	04:26	1-2	0-1	1-1	0	0	0	0	0	0	0	0	3

▮ Scored his first NBA points on a pair of free throws in seven minutes off the bench in his NBA debut at Detroit, 10/23.

▮ Made his first career start at Toronto, 11/18, and finished with three points and four rebounds in 19 minutes.

▮ Appeared in 132 career games (122 starts) over five seasons at Akron (2019-24)...Averaged 14.0 points, 10.6 rebounds, 1.3 assists and 1.4 blocks per game over his five collegiate seasons...Finished his Akron career ranked first in program history in rebounds (1,405), second in blocks (188), and third in points (1,843)...He was named to the All-MAC Team three times during his career, the All-MAC Defensive Team four times, was the 2021-22 MAC Defensive Player of the Year, a two-time MAC Tournament Most Valuable Player and the 2023-24 MAC Player of the Year as a senior.

	2024-25 HIGHS	CAREER HIGHS
PTS	6 at HOU 11/20/24	6 at HOU 11/20/24
FGM	3 at HOU 11/20/24	3 at HOU 11/20/24
FGA	4 at TOR 11/18/24	4 at TOR 11/18/24
3FGM	1 at TOR 11/18/24	1 at TOR 11/18/24
3FGA	2 at TOR 11/18/24	2 at TOR 11/18/24
FTM	2 2 times (vs. MIA, 11/15/24)	2 2 times (vs. MIA, 11/15/24)
FTA	4 at MIL 11/22/24	4 at MIL 11/22/24
OREB	1 3 times (@ MIL, 11/22/24)	1 3 times (@ MIL, 11/22/24)
DREB	3 at TOR 11/18/24	3 at TOR 11/18/24
TREB	4 at TOR 11/18/24	4 at TOR 11/18/24
ASTS	2 vs. NYK 11/10/24	2 vs. NYK 11/10/24
STLS	1 2 times (@ TOR, 11/18/24)	1 2 times (@ TOR, 11/18/24)
BLKS	1 2 times (@ TOR, 12/3/24)	1 2 times (@ TOR, 12/3/24)
MINs	19 at TOR 11/18/24	19 at TOR 11/18/24



#12 Johnny Furphy

Guard/Forward • 6-7 • 190lbs • 7/12/04 • Kansas/Australia

Rookie

	GP	GS	PPG	RPG	APG	SPG	BPG	MPG	FG%	3FG%	FT%
2024-25	12	0	2.7	1.1	0.4	0.33	0.25	8.8	.367	.333	1.000
Career	12	0	2.7	1.1	0.4	0.33	0.25	8.8	.367	.333	1.000
	POINTS			REB			AST	BLK	STL		
	10+	20+	30+	10+	10+	3+	3+	DBL-DBL	TPL-DBL		
2024-25	--	--	--	--	--	--	--	--	--		
Career	--	--	--	--	--	--	--	--	--		

RECENT GAMES

OPPONENT	W/L	MIN	FG-A	3P-A	FT-A	OR	DR	TR	A	PF	ST	TO	BS	PTS
12/3 at TOR	L													
12/1 at MEM	L	7:02	2-4	2-3	0-0	1	0	1	0	1	0	1	0	6
11/29 vs. DET	L	5:02	1-4	0-1	0-0	1	0	1	1	0	1	0	2	2
11/27 vs. POR	W	08:35	0-2	0-2	0-0	0	0	0	0	2	1	0	0	0
11/25 vs. NOP	W													

DND - Injury

Scored his first NBA points, finished with seven points on 3-for-6 shooting and added two rebounds at Orlando, 11/13. An All-Big 12 Honorable Mention and All-Big 12 Freshman selection by the league coaches, Furphy averaged 9.0 points, 4.9 rebounds and 1.1 assists per game over 33 games (19 starts) in 2023-24...Led Kansas in three-point field goals with 44 made and 125 attempted, both ranking 11th on Kansas' Freshman list...Was fourth on the team in scoring average and third in rebounding...Had 14 games of 10 points or more...Posted one double-double with career highs in points (25) and rebounds (11) against Cincinnati, 1/22...Averaged 12.5 points and 7.5 rebounds per game in two NCAA Tournament games.

	2024-25 HIGHS	CAREER HIGHS
PTS	7 at ORL 11/13/24	7 at ORL 11/13/24
FGM	3 at ORL 11/13/24	3 at ORL 11/13/24
FGA	6 at ORL 11/13/24	6 at ORL 11/13/24
3FGM	2 at MEM 12/1/24	2 at MEM 12/1/24
3FGA	3 at MEM 12/1/24	3 at MEM 12/1/24
FTM	2 2 times (vs. WAS, 11/24/24)	2 2 times (vs. WAS, 11/24/24)
FTA	2 2 times (vs. WAS, 11/24/24)	2 2 times (vs. WAS, 11/24/24)
OREB	2 2 times (@ MIL, 11/22/24)	2 2 times (@ MIL, 11/22/24)
DREB	2 at MIL 11/22/24	2 at MIL 11/22/24
TREB	4 at MIL 11/22/24	4 at MIL 11/22/24
ASTS	2 at MIL 11/22/24	2 at MIL 11/22/24
STLS	1 4 times (vs. DET, 11/29/24)	1 4 times (vs. DET, 11/29/24)
BLKS	2 vs. DET 11/29/24	2 vs. DET 11/29/24
MINs	21 at HOU 11/20/24	21 at HOU 11/20/24



#0 Tyrese Haliburton

Guard • 6-5 • 190lbs • 29/2/00 • Iowa State/USA

4 Years Pro

	GP	GS	PPG	RPG	APG	SPG	BPG	MPG	FG%	3FG%	FT%
2024-25	22	22	17.6	3.4	8.5	1.27	0.45	35.1	.416	.340	.855
Career	282	243	17.3	3.7	8.7	1.46	0.57	33.0	.473	.388	.856
	POINTS			REB			AST	BLK	STL		
	10+	20+	30+	10+	10+	3+	3+	DBL-DBL	TPL-DBL		
2024-25	17	7	3	--	9	--	3	8	--		
Career	232	102	20	2	123	5	55	114	1		

RECENT GAMES

OPPONENT	W/L	MIN	FG-A	3P-A	FT-A	OR	DR	TR	A	PF	ST	TO	BS	PTS
12/3 at TOR	L	39:54	10-16	4-9	6-7	1	3	4	6	2	1	3	0	30
12/1 at MEM	L	36:53	3-10	2-9	0-0	1	1	2	7	0	1	2	0	8
11/29 vs. DET	L	29:52	8-13	3-8	0-0	0	1	1	5	0	0	2	0	19
11/27 vs. POR	W	38:51	8-15	5-10	7-7	2	5	7	10	2	2	3	0	28
11/25 vs. NOP	W	35:34	12-23	9-18	1-1	0	3	3	13	1	3	2	0	34

Scored a season-high 35 points on 11-for-18 shooting and added 14 assists in the win over New York, 11/10...Paired with Bennedict Mathurin (38 points) to become the first Pacers duo in the franchise's regular season history to each score 35+ points.

Finished with 34 points, 13 assists and nine 3-pointers - one shy of his career high and own franchise record - in the win over New Orleans, 11/25.

Earned All-NBA Third Team honors and was selected as a starter for the NBA All-Star Game in Indianapolis as he led the NBA with an average of 10.9 assists in 2023-24...He set a Pacers franchise record with 752 assists...He is one of three players in NBA history to make at least 195 3-pointers and record 750 or more assists in one season (James Harden and Russell Westbrook in the 2016-17 season)...He posted 11 games with at least 15 assists, the most in a season in franchise history and most by any player since Russell Westbrook in 2020-21 (14).

	2024-25 HIGHS	CAREER HIGHS
PTS	35 vs. NYK 11/10/24	44 at MIA 11/30/23
FGM	12 vs. NOP 11/25/24	15 at MIA 11/30/23
FGA	23 vs. NOP 11/25/24	28 at MIA 11/30/23
3FGM	9 vs. NOP 11/25/24	10 at MIA 12/23/22
3FGA	18 vs. NOP 11/25/24	18 vs. NOP 11/25/24
FTM	9 vs. NYK 11/10/24	12 at DAL 2/28/23
FTA	11 vs. NYK 11/10/24	15 at DAL 2/28/23
OREB	3 2 times (vs. WAS, 11/24/24)	4 vs. CHI 1/6/21
DREB	6 3 times (@ CHA, 11/8/24)	9 vs. MIA 11/4/22
TREB	9 at ORL 10/28/24	11 at NOP 2/1/21
ASTS	14 vs. NYK 11/10/24	23 vs. NYK 12/30/23
STLS	5 at TOR 11/18/24	6 vs. WAS 4/14/21
BLKS	2 3 times (@ TOR, 11/18/24)	4 vs. NYK 1/22/21
MINs	40 at TOR 12/3/24	47 at LAL 11/26/21



#22 Isaiah Jackson

Forward/Center • 6-10 • 225lbs • 10/1/02 • Kentucky/USA

2 Years Pro

	GP	GS	PPG	RPG	APG	SPG	BPG	MPG	FG%	3FG%	FT%
2024-25	5	1	7.0	5.6	1.0	0.60	1.60	16.8	.609	.000	.500
Career	164	31	7.1	4.2	0.7	0.57	1.30	14.9	.595	.206	.671

	POINTS				REB	AST	BLK	STL		
	10+	20+	30+		10+	10+	3+	3+	DBL-DBL	TPL-DBL
2024-25	2	--	--	--	--	--	1	--	--	--
Career	57	2	--	--	13	--	28	8	12	--

RECENT GAMES

OPPONENT	W/L	MIN	FG-A	3P-A	FT-A	OR	DR	TR	A	PF	ST	TO	BS	PTS
12/3 at TOR	L								Inactive - Injury					
12/1 at MEM	L								Inactive - Injury					
11/29 vs. DET	L								Inactive - Injury					
11/27 vs. POR	W								Inactive - Injury					
11/25 vs. NOP	W								Inactive - Injury					

▮ Played in each of the first five games and averaged 7.0 points, 5.6 rebounds and 1.6 blocks over 16.8 minutes per game...Scored six points and grabbed eight rebounds in 16 minutes before suffering a right Achilles tendon tear at New Orleans, 11/1.

▮ Scored a season-high 10 points twice...Earned the start and finished with 10 points, five rebounds and two blocks in the overtime win over Boston, 10/30...Finished with seven points and a season-high nine rebounds in 22 minutes off the bench at Orlando, 10/28.

▮ Appeared in 60 games and made three starts while averaging 6.4 points and 4.1 rebounds per game...Shot a career-best 66.5 percent from the field and 71.6 percent from the foul line...Ranked fifth among all reserves and 25th overall in the NBA with 1.04 blocks per game off the bench...Finished with 10 points, 11 rebounds and career highs with six assists and three steals in his hometown in the road win at Detroit, 3/20...Posted season highs with 20 points and 13 rebounds in 20 minutes off the bench at Washington, 12/15...Added 11 points and six rebounds in 16 minutes off the bench in the In-Season Tournament semifinal win over the Bucks, 12/7...Scored just two points but made a significant impact with five rebounds and four blocks in 12 minutes off the bench in the team's In-Season Tournament win at Atlanta, 11/21.

	2024-25 HIGHS	CAREER HIGHS
PTS	10 2 times (vs. BOS, 10/30/24)	26 vs. LAC 1/31/22
FGM	5 at NYK 10/25/24	12 vs. LAC 1/31/22
FGA	8 at ORL 10/28/24	19 vs. LAC 1/31/22
3FGM	--	1 7 times (vs. PHX, 2/10/23)
3FGA	--	3 vs. LAC 1/31/22
FTM	4 vs. BOS 10/30/24	7 vs. OKC 2/25/22
FTA	6 at ORL 10/28/24	10 vs. OKC 2/25/22
OREB	7 at ORL 10/28/24	9 vs. DAL 3/27/23
DREB	8 at NOP 11/1/24	9 at ATL 3/13/22
TREB	9 at ORL 10/28/24	15 at ATL 3/13/22
ASTS	2 2 times (@ ORL, 10/28/24)	6 at DET 3/20/24
STLS	2 vs. BOS 10/30/24	4 2 times (@ ATL, 1/12/24)
BLKS	4 at ORL 10/28/24	7 vs. ATL 1/13/23
MINS	25 vs. BOS 10/30/24	32 at BKN 4/10/22



#29 Quenton Jackson

Guard • 6-5 • 175lbs • 15/9/98 • Texas A&M/

2 Years Pro

	GP	GS	PPG	RPG	APG	SPG	BPG	MPG	FG%	3FG%	FT%
2024-25	13	6	7.5	1.9	2.2	0.69	0.38	17.8	.528	.391	.706
Career	25	6	6.2	1.5	1.8	0.56	0.24	15.1	.496	.286	.756

	POINTS				REB	AST	BLK	STL		
	10+	20+	30+		10+	10+	3+	3+	DBL-DBL	TPL-DBL
2024-25	3	1	--	--	--	--	--	--	--	--
Career	6	1	--	--	--	--	--	--	--	--

RECENT GAMES

OPPONENT	W/L	MIN	FG-A	3P-A	FT-A	OR	DR	TR	A	PF	ST	TO	BS	PTS
12/3 at TOR	L													
12/1 at MEM	L	9:29	2-3	0-1	1-2	0	0	0	0	5	1	1	0	5
11/29 vs. DET	L	15:50	3-6	2-3	2-2	1	1	2	2	3	0	0	1	10
11/27 vs. POR	W	32:30	4-10	0-1	1-2	4	1	5	4	4	2	2	1	9
11/25 vs. NOP	W	31:57	4-8	4-6	0-2	0	2	2	4	3	1	0	0	12

▮ Made his first NBA start at Houston, 11/20, and responded by setting a career high with 24 points on 10-for-12 shooting to go with two rebounds and three assists.

▮ Saw extended minutes for the first time this season and finished with seven points, two rebounds and two assists in 20 minutes off the bench at Charlotte, 11/8.

▮ Scored a nine points on 4-for-7 shooting to go with three assists at Toronto, 11/18.

▮ Signed late in the season to a two-way contract, 3/4...Made two appearances for the Pacers and totaled two points and three rebounds in four total minutes...Made a pair of free throws for two points in the road win at Toronto, 4/9...Appeared in nine games for the Indiana Mad Ants and averaged 22.3 points, 4.7 rebounds, 5.4 assists and 1.7 steals per game while shooting 55.6 percent from the field...Appeared in 32 total games during the 2023-24 G League season and averaged 18.8 points (22nd among G League leaders, 5.3 rebounds and 5.7 assists per game.

	2024-25 HIGHS	CAREER HIGHS
PTS	24 at HOU 11/20/24	24 at HOU 11/20/24
FGM	10 at HOU 11/20/24	10 at HOU 11/20/24
FGA	12 at HOU 11/20/24	13 vs. HOU 4/9/23
3FGM	4 vs. NOP 11/25/24	4 vs. NOP 11/25/24
3FGA	6 vs. NOP 11/25/24	6 vs. NOP 11/25/24
FTM	3 2 times (@ MIL, 11/22/24)	6 2 times (vs. MIA, 4/7/23)
FTA	4 at HOU 11/20/24	10 vs. MIA 4/7/23
OREB	4 vs. POR 11/27/24	4 vs. POR 11/27/24
DREB	3 vs. WAS 11/24/24	3 vs. WAS 11/24/24
TREB	5 vs. POR 11/27/24	5 vs. POR 11/27/24
ASTS	4 2 times (vs. POR, 11/27/24)	5 vs. HOU 4/9/23
STLS	2 2 times (vs. POR, 11/27/24)	2 3 times (vs. POR, 11/27/24)
BLKS	1 5 times (vs. DET, 11/29/24)	1 6 times (vs. DET, 11/29/24)
MINS	33 vs. POR 11/27/24	33 vs. POR 11/27/24



#16 James Johnson

Forward • 6-7 • 230lbs • 20/2/87 • Wake Forest/

15 Years Pro

	GP	GS	PPG	RPG	APG	SPG	BPG	MPG	FG%	3FG%	FT%
2024-25	3	0	1.3	0.7	0.7	0.00	0.33	3.5	.500	.000	.000
Career	777	243	7.5	3.5	2.1	0.75	0.84	20.0	.474	.300	.678
	POINTS				REB	AST	BLK	STL			
	10+	20+	30+		10+	10+	3+	3+	DBL-DBL	TPL-DBL	
2024-25	--	--	--	--	--	--	--	--	--	--	--
Career	252	27	1	19	1	55	41	17	--	--	--

RECENT GAMES

OPPONENT	W/L	MIN	FG-A	3P-A	FT-A	OR	DR	TR	A	PF	ST	TO	BS	PTS
12/3 at TOR	L													
12/1 at MEM	L													
11/29 vs. DET	L													
11/27 vs. POR	W													
11/25 vs. NOP	W													

In his second season with Indiana, Johnson appeared in eight games off the bench and totaled eight points, four rebounds, seven assists and five steals in 40 total minutes...Signed in the middle of the season as a free agent, 12/15...Was waived, 1/17...Signed to a pair of 10-day contracts, 1/19, and 1/29...Signed for the remainder of the season, 2/8...A 14-year NBA veteran, Johnson has averaged 7.4 points, 3.4 rebounds and 2.1 assists in 773 career appearances (243 starts) for the Chicago Bulls (2009-11), Toronto Raptors (2011-12; 2014-16), Sacramento Kings (2012-13), Memphis Grizzlies (2013-14), Miami Heat (2016-20), Minnesota Timberwolves (2020); Dallas Mavericks (2020-21), New Orleans Pelicans (2021), Brooklyn Nets (2021-22) and Indiana Pacers (2022-24)...Has recorded 17 career double-doubles with a high of six during the 2017-18 season with Miami...Was originally selected by the Bulls with the 16th pick in the 2009 NBA Draft.

	2024-25 HIGHS	CAREER HIGHS
PTS	22 times (@ HOU, 11/20/24)	31 vs. DEN 3/19/18
FGM	12 times (@ HOU, 11/20/24)	13 vs. DEN 3/19/18
FGA	2 at HOU 11/20/24	21 at MIL 4/23/12
3FGM	--	6 at CHA 4/5/17
3FGA	1 at CHA 11/8/24	7 7 times (vs. LAC, 1/24/20)
FTM	--	9 at PHI 2/11/17
FTA	--	13 at PHI 2/11/17
OREB	--	4 10 times (vs. LAL, 1/25/22)
DREB	2 at HOU 11/20/24	11 vs. DEN 3/19/18
TREB	2 at HOU 11/20/24	13 at MIL 4/23/12
ASTS	12 times (@ HOU, 11/20/24)	12 at MIL 1/13/17
STLS	--	6 vs. IND 12/28/11
BLKS	1 at NYK 10/25/24	6 2 times (@ MIL, 1/15/14)
MINS	4 at HOU 11/20/24	47 at CHI 3/24/12



#00 Bennedict Mathurin

Guard/Forward • 6-6 • 210lbs • 19/6/02 • Arizona/Canada

2 Years Pro

	GP	GS	PPG	RPG	APG	SPG	BPG	MPG	FG%	3FG%	FT%
2024-25	22	17	18.5	6.6	1.8	0.73	0.27	32.6	.485	.416	.844
Career	159	53	16.1	4.4	1.7	0.62	0.21	28.2	.446	.354	.829
	POINTS				REB	AST	BLK	STL			
	10+	20+	30+		10+	10+	3+	3+	DBL-DBL	TPL-DBL	
2024-25	18	10	2	5	--	--	--	1	5	--	--
Career	127	49	8	8	--	--	--	2	8	--	--

RECENT GAMES

OPPONENT	W/L	MIN	FG-A	3P-A	FT-A	OR	DR	TR	A	PF	ST	TO	BS	PTS
12/3 at TOR	L	36:40	7-16	0-3	3-3	1	2	3	1	4	2	2	1	17
12/1 at MEM	L	34:06	5-13	2-4	7-8	1	8	9	3	1	0	2	0	19
11/29 vs. DET	L	35:33	6-11	3-5	1-2	0	0	0	1	2	0	4	0	16
11/27 vs. POR	W	39:40	8-16	3-5	5-6	3	7	10	3	2	0	0	1	24
11/25 vs. NOP	W	37:36	4-12	0-4	4-4	0	9	9	3	2	2	2	0	12


Set new career highs with 38 points as he shot 13-for-18 from the field and made seven 3-pointers in the win over the Knicks, 11/10.

Finished with 30 points and 11 rebounds in 40 minutes off the bench in Indiana's overtime win over Boston, 10/30...He has now scored 30 or more points off the bench five times in his career, which is tied for the most in Pacers NBA franchise history.

Returned to the court for the first time since March and finished with 19 points, including 16 in the second half, in the season opener at Detroit, 10/23.

Appeared in 59 games and made 19 starts during his sophomore season, averaging 14.5 points, 4.0 rebounds and 2.0 assists per game...Shot 44.6 percent from the field, 37.4 percent from 3-point range and 82.1 percent from the foul line...Finished fifth among all NBA reserves as he averaged 14.5 points per game off the bench...Suffered a season-ending right shoulder injury that required surgery to fix a torn labrum that sidelined him for the final 19 regular season games and the playoffs.

	2024-25 HIGHS	CAREER HIGHS
PTS	38 vs. NYK 11/10/24	38 vs. NYK 11/10/24
FGM	13 vs. NYK 11/10/24	13 vs. NYK 11/10/24
FGA	18 2 times (@ MIL, 11/22/24)	22 at LAL 11/28/22
3FGM	7 vs. NYK 11/10/24	7 vs. NYK 11/10/24
3FGA	9 vs. NYK 11/10/24	9 5 times (vs. NYK, 11/10/24)
FTM	13 vs. ORL 11/6/24	13 vs. ORL 11/6/24
FTA	14 vs. ORL 11/6/24	14 vs. ORL 11/6/24
OREB	3 4 times (vs. POR, 11/27/24)	5 vs. UTA 11/8/23
DREB	11 at ORL 11/13/24	11 at ORL 11/13/24
TREB	12 2 times (vs. MIA, 11/17/24)	13 at MIL 1/1/24
ASTS	4 2 times (vs. WAS, 11/24/24)	8 at DET 12/11/23
STLS	3 at MIL 11/22/24	3 2 times (@ MIL, 11/22/24)
BLKS	1 6 times (@ TOR, 12/3/24)	2 3 times (@ SAS, 3/3/24)
MINS	43 vs. BOS 10/30/24	43 vs. BOS 10/30/24



#9 T.J. McConnell

Guard • 6-2 • 190lbs • 25/3/92 • Arizona/USA

9 Years Pro

	GP	GS	PPG	RPG	APG	SPG	BPG	MPG	FG%	3FG%	FT%
2024-25	21	0	10.2	2.7	4.0	1.33	0.24	19.2	.556	.286	.714
Career	648	96	7.5	3.0	5.1	1.23	0.18	21.5	.517	.349	.781
	POINTS				REB	AST	BLK	STL			
	10+	20+	30+		10+	10+	3+	3+	DBL-DBL	TPL-DBL	
2024-25	14	--	--	--	--	--	--	2	--	--	--
Career	202	9	--	--	3	44	--	93	25	--	3

RECENT GAMES

OPPONENT	W/L	MIN	FG-A	3P-A	FT-A	OR	DR	TR	A	PF	ST	TO	BS	PTS
12/3 at TOR	L	23:56	5-10	0-1	4-6	0	2	2	4	1	1	3	0	14
12/1 at MEM	L	22:04	6-9	1-1	2-2	1	3	4	4	3	1	2	0	15
11/29 vs. DET	L	23:38	6-11	0-0	0-0	1	1	2	3	2	1	2	0	12
11/27 vs. POR	W	14:53	3-7	0-0	0-0	2	2	4	3	2	2	3	1	6
11/25 vs. NOP	W	20:30	2-5	0-0	3-4	1	4	5	0	0	2	0	1	7

One of the most efficient bench players in the NBA in 2023-24, McConnell averaged a career-high 10.1 points to go with 2.7 rebounds and 5.5 assists per game over 71 appearances (four starts)...Ranked second among NBA reserves with an average of 5.4 assists per game off the bench...Ranked third among all bench players and 17th overall in field goal percentage as he shot 55.6 percent off the bench...Posted five games with 10+ assists with four double-doubles, three of which game off the bench...Scored a season-high 26 points on 13-for-15 shooting in 27 minutes off the bench at San Antonio, 3/3...Added 22 points on 11-for-14 shooting and five assists in a key late-season win over Miami, 4/7...Scored in double figures in a career-best 10 straight games from March 13-April 1...Scored 20 points to go with 11 assists for his first double-double of the season in 25 minutes off the bench in the win at Miami, 12/2...Handed out a season-high 14 assists in the win over Atlanta, 1/12...Reached 4,000 points for his NBA career at Philadelphia, 11/14, as he finished with 11 points and three assists in 13 minutes off the bench...Indiana with 18 points and set a season high with seven rebounds at Boston, 11/1.

	2024-25 HIGHS	CAREER HIGHS
PTS	17 at HOU 11/20/24	29 at MIL 1/16/23
FGM	8 at HOU 11/20/24	13 at SAS 3/3/24
FGA	12 at HOU 11/20/24	19 vs. MIL 5/13/21
3FGM	1 2 times (@ MEM, 12/1/24)	4 at MIL 1/16/23
3FGA	1 7 times (@ TOR, 12/3/24)	7 at BKN 4/10/22
FTM	4 at TOR 12/3/24	7 vs. TOR 1/2/23
FTA	6 at TOR 12/3/24	8 at MIL 1/1/24
OREB	2 3 times (vs. POR, 11/27/24)	7 at WAS 5/3/21
DREB	5 at ORL 11/13/24	9 at DET 12/11/16
TREB	6 at ORL 11/13/24	10 3 times (@ PHX, 1/21/23)
ASTS	9 at NOP 11/1/24	17 2 times (@ TOR, 5/16/21)
STLS	5 at TOR 11/18/24	10 at CLE 3/3/21
BLKS	1 5 times (vs. POR, 11/27/24)	2 14 times (@ BOS, 3/24/23)
MINS	27 at TOR 11/18/24	46 at NYK 2/27/21



#2 Andrew Nembhard

Guard • 6-4 • 200lbs • 16/1/00 • Gonzaga/Canada

2 Years Pro

	GP	GS	PPG	RPG	APG	SPG	BPG	MPG	FG%	3FG%	FT%
2024-25	9	9	7.9	1.8	4.6	1.00	0.00	24.5	.397	.263	.857
Career	152	119	9.3	2.3	4.4	0.93	0.13	26.3	.463	.349	.803
	POINTS				REB	AST	BLK	STL			
	10+	20+	30+		10+	10+	3+	3+	DBL-DBL	TPL-DBL	
2024-25	4	--	--	--	--	--	--	--	--	--	--
Career	65	5	1	--	8	--	8	--	6	--	--

RECENT GAMES

OPPONENT	W/L	MIN	FG-A	3P-A	FT-A	OR	DR	TR	A	PF	ST	TO	BS	PTS
12/3 at TOR	L	18:51	1-5	0-1	4-4	0	0	0	4	2	1	2	0	6
12/1 at MEM	L	14:45	6-11	2-5	0-0	0	2	2	4	2	2	0	0	14
11/29 vs. DET	L													
11/27 vs. POR	W													
11/25 vs. NOP	W													

Became a fixture in the starting lineup over the course of the second half of the season and finished the season with averages of 9.2 points, 2.1 rebounds and 4.1 assists per game...Shot 49.8 percent from the field, 35.7 percent from 3-point range and 80.4 percent from the foul line...Made 47 starts and averaged 10.1 points, 2.3 rebounds and 4.3 assists per game as the Pacers posted a 30-17 record in those games...Scored in double figures in 31 games with a high of 22 points in the win over Phoenix, 1/26...Posted a double-double with 12 points and 10 assists in 22 minutes off the bench in the Opening Night win over Washington, 10/25. It was his highest assists total off the bench as all six of his 10+ assist efforts (including all five of his double-doubles) in 2022-23 came as a member of the starting lineup...Made his first start of the season and handed out a season-high 11 assists in the win at Miami, 12/2.

	2024-25 HIGHS	CAREER HIGHS
PTS	14 at MEM 12/1/24	31 at GSW 12/5/22
FGM	6 2 times (@ MEM, 12/1/24)	13 at GSW 12/5/22
FGA	12 at ORL 10/28/24	21 2 times (@ MIL, 3/16/23)
3FGM	2 at MEM 12/1/24	5 at GSW 12/5/22
3FGA	5 at MEM 12/1/24	9 at MIL 3/16/23
FTM	4 at TOR 12/3/24	5 at DET 3/11/23
FTA	4 2 times (@ TOR, 12/3/24)	6 2 times (@ DEN, 1/14/24)
OREB	1 at DAL 11/4/24	3 2 times (vs. NYK, 12/30/23)
DREB	3 at ORL 10/28/24	8 at GSW 12/5/22
TREB	3 2 times (@ DAL, 11/4/24)	8 at GSW 12/5/22
ASTS	8 vs. PHI 10/27/24	15 vs. MIL 3/29/23
STLS	2 2 times (@ MEM, 12/1/24)	4 vs. CHA 1/8/23
BLKS	--	2 at LAL 11/28/22
MINS	35 at DET 10/23/24	41 at GSW 12/5/22



#23 Aaron Nesmith

Forward • 6-6 • 215lbs • 16/10/99 • Vanderbilt/

4 Years Pro

	GP	GS	PPG	RPG	APG	SPG	BPG	MPG	FG%	3FG%	FT%
2024-25	6	6	9.2	4.0	1.0	0.67	0.33	22.7	.528	.545	.846
Career	249	117	8.4	3.2	1.0	0.64	0.40	20.8	.454	.376	.809
	POINTS				REB	AST	BLK	STL			
	10+	20+	30+	10+	10+	3+	3+	DBL-DBL	TPL-DBL		
2024-25	4	--	--	--	--	--	--	--	--	--	--
Career	99	15	--	2	--	6	13	2	--	--	--

RECENT GAMES

OPPONENT	W/L	MIN	FG-A	3P-A	FT-A	OR	DR	TR	A	PF	ST	TO	BS	PTS
12/3 at TOR	L								Inactive - Injury					
12/1 at MEM	L								Inactive - Injury					
11/29 vs. DET	L								Inactive - Injury					
11/27 vs. POR	W								Inactive - Injury					
11/25 vs. NOP	W								Inactive - Injury					

Completed his fourth NBA season and set new career highs with averages of 12.2 points, 3.8 rebounds and 1.5 assists per game...Shot a career-best 49.6 percent from the field and 41.9 percent from 3-point range, which ranked 13th in the NBA...Scored in double figures 44 times with eight games of 20 or more points...Over 47 starts, Nesmith averaged 12.6 points, 4.1 rebounds and 1.8 assists as the Pacers posted a 29-18 record...Set a new career high with 26 points in 30 minutes off the bench in the road win at Cleveland, 10/28. He added nine rebounds and made 10-of-16 shots from the field, including 5-of-9 3-pointers...Finished with 25 points and made a career-high seven 3-pointers in the win over New York, 12/30...Posted a career outing at Boston, 1/30, as he tied his career high with 26 points, and set new career highs with 12 rebounds and seven assists in 41 minutes.

	2024-25 HIGHS	CAREER HIGHS
PTS	12 2 times (@ NOP, 11/1/24)	26 2 times (@ BOS, 1/30/24)
FGM	5 2 times (@ NOP, 11/1/24)	11 at BOS 1/30/24
FGA	9 2 times (vs. BOS, 10/30/24)	17 at BOS 1/30/24
3FGM	2 2 times (@ NOP, 11/1/24)	7 vs. NYK 12/30/23
3FGA	4 vs. BOS 10/30/24	11 vs. NYK 12/30/23
FTM	5 vs. PHI 10/27/24	7 at MEM 1/29/23
FTA	6 at ORL 10/28/24	7 4 times (@ CHA, 2/12/24)
OREB	1 4 times (vs. BOS, 10/30/24)	4 3 times (vs. DEN, 1/23/24)
DREB	7 vs. BOS 10/30/24	9 at BOS 1/30/24
TREB	8 vs. BOS 10/30/24	12 at BOS 1/30/24
ASTS	3 vs. BOS 10/30/24	7 at BOS 1/30/24
STLS	2 at DET 10/23/24	5 vs. GSW 2/8/24
BLKS	1 2 times (vs. BOS, 10/30/24)	3 6 times (@ MEM, 12/21/23)
MINS	31 at ORL 10/28/24	41 at BOS 1/30/24



#4 Tristen Newton

Guard • 6-5 • 190lbs • 26/4/01 • Connecticut/

Rookie

	GP	GS	PPG	RPG	APG	SPG	BPG	MPG	FG%	3FG%	FT%
2024-25	4	0	0.8	0.0	0.3	0.00	0.00	1.9	.167	.000	1.000
Career	4	0	0.8	0.0	0.3	0.00	0.00	1.9	.167	.000	1.000
	POINTS				REB	AST	BLK	STL			
	10+	20+	30+	10+	10+	3+	3+	DBL-DBL	TPL-DBL		
2024-25	--	--	--	--	--	--	--	--	--	--	--
Career	--	--	--	--	--	--	--	--	--	--	--

RECENT GAMES

OPPONENT	W/L	MIN	FG-A	3P-A	FT-A	OR	DR	TR	A	PF	ST	TO	BS	PTS
12/3 at TOR	L													
12/1 at MEM	L	2:13	0-1	0-1	0-0	0	0	0	1	0	0	0	0	0
11/29 vs. DET	L	3:14	0-2	0-1	0-0	0	0	0	0	2	0	1	0	0
11/27 vs. POR	W													
11/25 vs. NOP	W													

▮ Made his NBA debut as he played in the final minute at Toronto, 11/18.

▮ Scored his first NBA points as he shot 1-for-2 from the field and 1-for-1 from the foul line for three points at Milwaukee, 11/22.

▮ Averaged 12.8 points, 5.1 rebounds, 4.9 assists and 1.2 steals per game in 157 games (143 starts) over a five-year college career at East Carolina (2019-22) and Connecticut (2022-24)...A two-time National Champion at the University of Connecticut, Newton Started 78 of his 79 games played in two seasons in Storrs and averaged 12.6 points, 5.5 rebounds and 5.5 assists per game...As a senior, he was named All-Big East First Team, the Big East Tournament Most Valuable Player, earned the Bob Cousy Award as the nation's top point guard, and the NCAA Tournament's Most Outstanding Player.

	2024-25 HIGHS	CAREER HIGHS
PTS	3 at MIL 11/22/24	3 at MIL 11/22/24
FGM	1 at MIL 11/22/24	1 at MIL 11/22/24
FGA	2 2 times (vs. DET, 11/29/24)	2 2 times (vs. DET, 11/29/24)
3FGM	--	--
3FGA	1 3 times (@ MEM, 12/1/24)	1 3 times (@ MEM, 12/1/24)
FTM	1 at MIL 11/22/24	1 at MIL 11/22/24
FTA	1 at MIL 11/22/24	1 at MIL 11/22/24
OREB	--	--
DREB	--	--
TREB	--	--
ASTS	1 at MEM 12/1/24	1 at MEM 12/1/24
STLS	--	--
BLKS	--	--
MINS	3 vs. DET 11/29/24	3 vs. DET 11/29/24



#26 Ben Sheppard

Guard • 6-6 • 200lbs • 16/7/01 • Belmont/

1 Year Pro

	GP	GS	PPG	RPG	APG	SPG	BPG	MPG	FG%	3FG%	FT%
2024-25	13	5	5.8	2.2	1.3	0.38	0.31	20.9	.424	.404	.000
Career	70	6	4.7	1.7	1.0	0.54	0.09	15.5	.400	.335	.885
	POINTS				REB	AST	BLK	STL			
	10+	20+	30+	10+	10+	3+	3+	DBL-DBL	TPL-DBL		
2024-25	1	1	--	--	--	--	--	--	--	--	--
Career	7	1	--	--	--	--	1	--	--	--	--

RECENT GAMES

OPPONENT	W/L	MIN	FG-A	3P-A	FT-A	OR	DR	TR	A	PF	ST	TO	BS	PTS
12/3 at TOR	L													
12/1 at MEM	L													
11/29 vs. DET	L													
11/27 vs. POR	W													
11/25 vs. NOP	W													

▮ Set new career highs with 20 points and six 3-pointers in 33 minutes off the bench at New Orleans, 11/1.

▮ Selected by the Pacers with the 26th overall pick in the 2023 NBA Draft, Sheppard appeared in 57 games (one start) during his rookie season and averaged 4.4 points and 1.6 rebounds over 14.3 minutes per game...Sheppard became a regular member of the rotation over the second half of the season, and averaged 6.0 points and 1.9 rebounds per game after the All-Star break...Reached double figures in scoring six times...Set a season high with 15 points as he shot 5-for-5 from 3-point range in 12 minutes off the bench in the win over Dallas, 2/25. His five 3-pointers without a miss fell one shy of the Pacers franchise and rookie records...Finished with six points, including his first NBA field goal at Boston, 11/1...Finished with 12 points and a season-high seven rebounds in 22 minutes off the bench in the road win at Dallas, 3/5...Reached double figures in scoring for the first time with 10 points, grabbed five rebounds and made a key defensive stop in the closing seconds to help secure the road win at Toronto, 2/14...Made five regular season starts while on assignment with the Mad Ants and averaged 20.4 points, 6.4 rebounds and 3.6 assists per game...Averaged 16.2 points, 6.4 rebounds and 3.6 assists per game over five starts during the G League Showcase games and helped the Mad Ants earn a spot in the G League Winter Showcase championship game.

	2024-25 HIGHS	CAREER HIGHS
PTS	20 at NOP 11/1/24	20 at NOP 11/1/24
FGM	7 at NOP 11/1/24	7 at NOP 11/1/24
FGA	12 at NOP 11/1/24	12 2 times (@ NOP, 11/1/24)
3FGM	6 at NOP 11/1/24	6 at NOP 11/1/24
3FGA	11 at NOP 11/1/24	11 at NOP 11/1/24
FTM	--	2 10 times (@ BKN, 4/3/24)
FTA	--	4 at MIN 12/16/23
OREB	2 vs. BOS 10/30/24	2 4 times (vs. BOS, 10/30/24)
DREB	4 2 times (vs. MIA, 11/15/24)	6 2 times (@ DAL, 3/5/24)
TREB	6 vs. BOS 10/30/24	7 at DAL 3/5/24
ASTS	4 vs. MIA 11/15/24	4 3 times (vs. MIA, 11/15/24)
STLS	2 vs. MIA 11/15/24	3 at NYK 2/1/24
BLKS	1 4 times (vs. MIA, 11/17/24)	1 6 times (vs. MIA, 11/17/24)
MINS	33 at NOP 11/1/24	33 at NOP 11/1/24



#43 Pascal Siakam

Forward • 6-8 • 245lbs • 2/4/94 • New Mexico State/Cameroon

8 Years Pro

	GP	GS	PPG	RPG	APG	SPG	BPG	MPG	FG%	3FG%	FT%
2024-25	22	22	20.4	6.4	3.8	0.91	0.23	34.2	.532	.412	.792
Career	573	479	17.8	6.6	3.6	0.91	0.59	31.1	.497	.334	.767
	POINTS				REB	AST	BLK	STL			
	10+	20+	30+	10+	10+	3+	3+	DBL-DBL	TPL-DBL		
2024-25	22	12	--	2	--	--	2	2	--	--	--
Career	449	250	66	107	15	22	39	114	6		

RECENT GAMES

OPPONENT	W/L	MIN	FG-A	3P-A	FT-A	OR	DR	TR	A	PF	ST	TO	BS	PTS
12/3 at TOR	L	35:47	4-13	2-5	3-5	4	2	6	1	6	3	2	0	13
12/1 at MEM	L	30:04	7-15	1-5	2-2	1	1	2	6	3	0	3	1	17
11/29 vs. DET	L	34:39	9-19	1-6	2-2	2	7	9	2	2	1	1	0	21
11/27 vs. POR	W	38:12	12-20	2-5	3-4	2	5	7	4	5	2	1	2	29
11/25 vs. NOP	W	36:56	6-13	1-4	1-1	2	5	7	7	2	0	2	0	14

▮ Posted his first double-double of the season with 29 points and 11 rebounds, and sank the game-winning 3-pointer with 7.3 seconds remaining in the overtime win over Boston, 10/30.

The Pacers acquired the two-time All-NBA performer in Siakam on Jan. 17 as Indiana completed a trade with Toronto in exchange for Bruce Brown, Kira Lewis Jr., Jordan Nwora and three future first-round draft picks...Siakam made 41 starts for Indiana after the trade and led the team with 21.3 points and 7.8 rebounds per game...Shot 53.6 percent from the field during the regular season, which ranked 24th in the NBA...Posted his highest scoring total as a Pacer with 36 points on 16-for-29 shooting to go with 12 rebounds against the Lakers, 3/24...Followed that effort with 31 points during the road win over the Clippers, 3/25...Posted the sixth triple-double of his NBA career and his first as a Pacer as he posted team highs with 26 points, 13 rebounds and 10 assists in the win over Philadelphia, 1/25...Made 39 starts for the Raptors this season prior to the trade and averaged 22.2 points, 6.3 rebounds and 4.9 assists per game while shooting 52.2 percent from the field.....Siakam spent eight seasons with the Raptors and averaged 17.4 points, 6.5 rebounds and 3.6 assists over 510 career appearances. He finished his Toronto tenure ranked fifth in Raptors franchise history in points scored (8,875), third in rebounds (3,324), fifth in assists (1,846), 10th in steals (468), ninth in blocks (317), eighth in 3-pointers made (527), fifth in free throws made (1,622), fifth in minutes and fifth in games played.

	2024-25 HIGHS	CAREER HIGHS
PTS	29 2 times (vs. POR, 11/27/24)	52 at NYK 12/21/22
FGM	12 vs. POR 11/27/24	17 4 times (@ NYK, 12/21/22)
FGA	20 3 times (vs. POR, 11/27/24)	29 2 times (@ LAL, 3/24/24)
3FGM	6 vs. BOS 10/30/24	6 4 times (vs. BOS, 10/30/24)
3FGA	8 vs. BOS 10/30/24	11 2 times (@ SAS, 1/26/20)
FTM	6 3 times (vs. WAS, 11/24/24)	16 at NYK 12/21/22
FTA	8 2 times (@ MIL, 11/22/24)	18 at NYK 12/21/22
OREB	6 at TOR 11/18/24	7 2 times (vs. MIA, 2/1/22)
DREB	7 3 times (vs. DET, 11/29/24)	15 2 times (@ PHI, 12/19/22)
TREB	11 vs. BOS 10/30/24	19 2 times (vs. LAC, 12/31/21)
ASTS	9 at DET 10/23/24	13 2 times (vs. PHI, 10/26/22)
STLS	3 2 times (@ TOR, 12/3/24)	5 2 times (@ MIA, 1/17/22)
BLKS	2 vs. POR 11/27/24	4 5 times (@ MIA, 1/29/22)
MINS	40 vs. PHI 10/27/24	57 at MIA 1/29/22



#1 Obi Toppin

Forward • 6-9 • 210lbs • 4/3/98 • Dayton/

4 Years Pro

	GP	GS	PPG	RPG	APG	SPG	BPG	MPG	FG%	3FG%	FT%
2024-25	21	0	9.6	3.6	1.6	0.52	0.38	19.8	.540	.318	.857
Career	304	43	8.0	3.3	1.1	0.40	0.37	16.8	.522	.349	.774
	POINTS				REB	AST	BLK	STL			
	10+	20+	30+		10+	10+	3+	3+	DBL-DBL	TPL-DBL	
2024-25	9	1	--	--	--	--	--	--	--	--	--
Career	100	15	4	5	--	4	2	4	--	--	--

RECENT GAMES

OPPONENT	W/L	MIN	FG-A	3P-A	FT-A	OR	DR	TR	A	PF	ST	TO	BS	PTS
12/3 at TOR	L	14:25	6-10	2-4	1-1	2	7	9	1	4	0	1	1	15
12/1 at MEM	L	22:05	7-10	1-4	1-2	0	8	8	1	2	1	2	0	16
11/29 vs. DET	L	25:17	1-5	0-2	3-3	0	3	3	2	2	0	1	0	5
11/27 vs. POR	W	15:39	2-3	2-2	0-0	0	5	5	2	0	0	0	0	6
11/25 vs. NOP	W	15:50	3-8	1-4	0-0	0	2	2	2	0	0	0	0	7

▮ Finished with a season-high 21 points in the team's first Emirates Cup game against Miami, 11/15.

▮ Acquired from the Knicks in a trade July 7, 2023, Toppin was the only Pacers player and one of 17 NBA players during the 2023-24 regular season to appear in all 82 games...He averaged career highs with 10.3 points, 3.9 rebounds and 1.6 assists per game...Ranked 12th in the NBA in field goal percentage at 57.3 percent for the season, and ranked second among all reserves as he shot 57.3 percent off the bench.

	2024-25 HIGHS	CAREER HIGHS
PTS	21 vs. MIA 11/15/24	42 vs. TOR 4/10/22
FGM	8 2 times (@ TOR, 11/18/24)	16 vs. TOR 4/10/22
FGA	15 vs. BOS 10/30/24	28 vs. TOR 4/10/22
3FGM	3 3 times (@ TOR, 11/18/24)	6 2 times (vs. TOR, 4/10/22)
3FGA	8 at TOR 11/18/24	14 vs. TOR 4/10/22
FTM	6 vs. PHI 10/27/24	9 vs. CLE 4/2/22
FTA	7 vs. PHI 10/27/24	9 vs. CLE 4/2/22
OREB	3 vs. BOS 10/30/24	6 vs. PHX 1/26/24
DREB	8 at MEM 12/1/24	11 at CHI 12/28/23
TREB	9 at TOR 12/3/24	12 at CHI 12/28/23
ASTS	5 at TOR 11/18/24	6 5 times (@ CLE, 4/12/24)
STLS	2 3 times (@ MIL, 11/22/24)	4 at MIN 11/7/22
BLKS	2 at ORL 11/13/24	4 at MIA 12/2/23
MINS	33 vs. BOS 10/30/24	45 at TOR 1/2/22



#33 Myles Turner

Center • 6-11 • 250lbs • 24/3/96 • Texas/USA

9 Years Pro

	GP	GS	PPG	RPG	APG	SPG	BPG	MPG	FG%	3FG%	FT%
2024-25	20	20	15.8	7.4	1.5	0.80	2.00	32.5	.473	.400	.714
Career	590	557	13.9	6.8	1.2	0.68	2.22	28.7	.501	.357	.769
	POINTS				REB	AST	BLK	STL			
	10+	20+	30+		10+	10+	3+	3+	DBL-DBL	TPL-DBL	
2024-25	18	4	2	4	--	5	1	3	--	--	--
Career	429	118	13	123	--	226	22	110	--	--	--

RECENT GAMES

OPPONENT	W/L	MIN	FG-A	3P-A	FT-A	OR	DR	TR	A	PF	ST	TO	BS	PTS
12/3 at TOR	L	38:28	5-9	4-6	2-2	1	6	7	2	1	0	3	3	16
12/1 at MEM	L	31:17	3-11	2-8	4-4	1	5	6	2	3	0	2	1	12
11/29 vs. DET	L	27:48	3-8	1-3	2-2	1	9	10	2	3	0	2	1	9
11/27 vs. POR	W	38:08	7-17	1-7	0-0	6	2	8	1	3	1	3	5	15
11/25 vs. NOP	W	28:27	7-11	2-6	1-3	3	6	9	1	5	1	3	1	17

▮ Posted his first double-double of the season and set season highs with 30 points, 11 rebounds and five 3-pointers in the win at Dallas, 11/4.

▮ Set a season high with 34 points to go with nine rebounds and two blocks in the win over Miami, 11/17.

Turner turned in one of the most consistent and complete campaigns of his nine-year NBA career as he averaged 17.1 points, 6.9 rebounds, 1.3 assists and 1.9 blocks per game over 77 starts...Ranked ninth in the NBA in blocked shots during the regular season, and has now finished in the NBA's top 10 in blocked shots in seven of the last eight years...Posted a career high with 28 games with 20 or more points while the Pacers posted a 19-9 record in those contests...Topped 30+ points twice with a season-high 33-point effort in the win over Dallas, 2/25. He shot 10-for-15 from the field and tied his career high with 11 free throws on 12 attempts from the foul line in the win over the Mavericks...He scored 23 points and shot 9-for-9 from the field in the win at New York, 2/10. He posted the sixth game in franchise history for an individual player to attempt at least nine shots from the field without a miss (Domantas Sabonis, 12-2; Goga Bitadze, 9-9; Dale Davis, 9-9; Vern Fleming, 9-9; Sabonis, 9-9).

	2024-25 HIGHS	CAREER HIGHS
PTS	34 vs. MIA 11/17/24	40 2 times (vs. BOS, 2/23/23)
FGM	14 vs. MIA 11/17/24	15 at WAS 10/22/21
FGA	23 vs. MIA 11/17/24	23 vs. MIA 11/17/24
3FGM	5 3 times (vs. MIA, 11/17/24)	8 vs. BOS 2/23/23
3FGA	8 5 times (@ MEM, 12/1/24)	11 at MIL 3/7/19
FTM	5 2 times (vs. NYK, 11/10/24)	11 4 times (vs. DAL, 2/25/24)
FTA	8 vs. PHI 10/27/24	16 vs. TOR 1/25/21
OREB	6 vs. POR 11/27/24	7 3 times (vs. DEN, 3/4/21)
DREB	10 at DAL 11/4/24	15 vs. NOP 3/24/16
TREB	11 at DAL 11/4/24	17 2 times (@ MIL, 3/7/19)
ASTS	4 at DET 10/23/24	6 2 times (vs. CHI, 12/6/17)
STLS	4 vs. PHI 10/27/24	6 at UTA 1/20/20
BLKS	5 2 times (vs. POR, 11/27/24)	8 3 times (vs. HOU, 1/6/21)
MINS	40 vs. MIA 11/17/24	47 at CLE 4/2/17



#5 Jarace Walker

Forward • 6-8 • 235lbs • 4/9/03 • Houston/

1 Year Pro

	GP	GS	PPG	RPG	APG	SPG	BPG	MPG	FG%	3FG%	FT%
2024-25	22	1	5.4	3.5	1.5	1.32	0.36	18.1	.408	.385	.621
Career	55	1	4.3	2.5	1.3	0.80	0.35	13.4	.409	.393	.684
	POINTS				REB	AST	BLK	STL			
	10+	20+	30+		10+	10+	3+	3+	DBL-DBL	TPL-DBL	
2024-25	4	--	--	--	--	--	--	3	--	--	--
Career	7	--	--	--	--	--	1	5	--	--	--

RECENT GAMES

OPPONENT	W/L	MIN	FG-A	3P-A	FT-A	OR	DR	TR	A	PF	ST	TO	BS	PTS
12/3 at TOR	L	25:35	0-5	0-1	0-0	0	2	2	2	3	0	3	0	0
12/1 at MEM	L	24:34	2-2	1-1	4-6	0	7	7	0	2	2	0	1	9
11/29 vs. DET	L	30:51	3-5	2-4	2-2	1	2	3	4	2	5	1	0	10
11/27 vs. POR	W	9:44	1-1	0-0	0-1	0	0	0	0	1	0	0	0	2
11/25 vs. NOP	W	18:23	1-5	0-4	0-0	0	2	2	0	1	0	1	0	2

☐ Topped his previous career high as he finished with 17 points as he shot 7-for-7 from the field and 3-for-3 from 3-point range to go with six rebounds in the win over Orlando, 11/6.

Selected eighth overall in the 2023 NBA Draft, Walker was acquired by the Pacers in a draft-night trade...Waker appeared in 33 games off the bench and averaged 3.6 points, 1.9 rebounds and 1.2 assists over 10.3 minutes per game...Shot 40.9 percent from the field, 40.0 percent from 3-point range and 88.9 percent from the free throw line...Finished with three games with 10 or more points...Scored a season-high 15 points on 6-for-13 shooting and 3-for-8 from 3-point range in 20 minutes off the bench in the win at Sacramento, 1/18...Finished with 10 points and a season-high nine rebounds in 18 minutes off the bench at Phoenix, 1/21...Provided a lift off the bench on both ends of the court as he finished with eight points, four rebounds and a season-high seven assists in 29 minutes in the road win over the Clippers, 3/25...Scored his first NBA points and finished with eight points and three assists at Boston, 11/1...Made 13 starts while on assignment with the Mad Ants and averaged 21.0 points, 5.9 rebounds, 4.4 assists and 1.1 steals per game while shooting 46.0 percent from the field...Averaged 24.0 points, 5.5 rebounds, 3.3 assists and 1.2 steals per game over six starts during the G League Showcase games and helped the Mad Ants earn a spot in the G League Winter Showcase championship game.

	2024-25 HIGHS	CAREER HIGHS
PTS	17 vs. ORL 11/6/24	17 vs. ORL 11/6/24
FGM	7 vs. ORL 11/6/24	7 vs. ORL 11/6/24
FGA	9 vs. NYK 11/10/24	13 at SAC 1/18/24
3FGM	3 2 times (vs. MIA, 11/15/24)	3 3 times (vs. MIA, 11/15/24)
3FGA	7 vs. NYK 11/10/24	8 at SAC 1/18/24
FTM	5 at HOU 11/20/24	5 at HOU 11/20/24
FTA	6 2 times (@ MEM, 12/1/24)	6 2 times (@ MEM, 12/1/24)
OREB	2 at MIL 11/22/24	3 at PHX 1/21/24
DREB	7 at MEM 12/1/24	7 2 times (@ MEM, 12/1/24)
TREB	7 3 times (@ MEM, 12/1/24)	9 at PHX 1/21/24
ASTS	4 3 times (vs. DET, 11/29/24)	7 at LAC 3/25/24
STLS	5 vs. DET 11/29/24	5 vs. DET 11/29/24
BLKS	1 8 times (@ MEM, 12/1/24)	3 at NOP 3/1/24
MINs	31 vs. DET 11/29/24	31 vs. DET 11/29/24



#13 James Wiseman

Center • 7-0 • 250lbs • 31/3/01 • Memphis/USA

3 Years Pro

	GP	GS	PPG	RPG	APG	SPG	BPG	MPG	FG%	3FG%	FT%
2024-25	1	0	6.0	1.0	0.0	0.00	0.00	4.6	.500	.000	1.000
Career	148	55	9.1	5.6	0.7	0.20	0.69	18.9	.560	.262	.683
	POINTS				REB	AST	BLK	STL			
	10+	20+	30+		10+	10+	3+	3+	DBL-DBL	TPL-DBL	
2024-25	--	--	--	--	--	--	--	--	--	--	--
Career	65	9	1	20	--	--	8	--	18	--	--

RECENT GAMES

OPPONENT	W/L	MIN	FG-A	3P-A	FT-A	OR	DR	TR	A	PF	ST	TO	BS	PTS
12/3 at TOR	L										Inactive - Injury			
12/1 at MEM	L										Inactive - Injury			
11/29 vs. DET	L										Inactive - Injury			
11/27 vs. POR	W										Inactive - Injury			
11/25 vs. NOP	W										Inactive - Injury			

☐ Scored six points and grabbed a rebound in five minutes off the bench before exiting with a left Achilles injury in the season opener at Detroit, 10/23.

☐ Appeared in 63 games and made six starts for the Pistons during the 2023-24 regular season and averaged 7.1 points and 5.3 rebounds over 17.3 minutes per game...Shot a team-high 61.3 percent from the field and 70.6 percent from the foul line...Scored in double figures 18 times with three games with 20 or more...Pulled down 10 or more rebounds eight times with seven double-doubles...Finished with a season-high 24 points to go with nine rebounds against the Celtics, 3/22...Ended the regular season with two consecutive double-doubles, including 10 points and 10 rebounds in a win over the Mavericks, 4/12...Posted 21 points and a career-high 17 rebounds against San Antonio in the regular season finale, 4/14.

	2024-25 HIGHS	CAREER HIGHS
PTS	6 at DET 10/23/24	30 at BKN 12/21/22
FGM	2 at DET 10/23/24	12 at BKN 12/21/22
FGA	4 at DET 10/23/24	17 at SAS 4/14/24
3FGM	--	3 2 times (vs. MIN, 1/27/21)
3FGA	1 at DET 10/23/24	4 at MIL 12/25/20
FTM	2 at DET 10/23/24	7 at MIN 3/27/24
FTA	2 at DET 10/23/24	8 4 times (@ MIN, 3/27/24)
OREB	--	6 2 times (@ SAS, 4/14/24)
DREB	1 at DET 10/23/24	11 at SAS 4/14/24
TREB	1 at DET 10/23/24	17 at SAS 4/14/24
ASTS	--	5 at MIL 12/16/23
STLS	--	2 2 times (@ SAS, 4/14/24)
BLKS	--	4 vs. CHI 3/29/21
MINs	5 at DET 10/23/24	40 at SAS 4/14/24

NO.	PLAYER	POS.	HT.	WT.	BIRTHDATE	PRIOR TO NBA/HOME COUNTRY	NBA EXP.
3	Moses Brown	C	7-2	255	10/13/1999	UCLA/	5
8	Enrique Freeman*	F	6-7	215	07/29/2000	Akron/	R
12	Johnny Furphy	G/F	6-7	190	12/07/2004	Kansas/Australia	R
0	Tyrese Haliburton	G	6-5	190	02/29/2000	Iowa State/USA	4
22	Isaiah Jackson	F/C	6-10	225	01/10/2002	Kentucky/USA	2
29	Quenton Jackson*	G	6-5	175	09/15/1998	Texas A&M/	2
16	James Johnson	F	6-7	230	02/20/1987	Wake Forest/	15
00	Benedict Mathurin	G/F	6-6	210	06/19/2002	Arizona/Canada	2
9	T.J. McConnell	G	6-2	190	03/25/1992	Arizona/USA	9
2	Andrew Nembhard	G	6-4	200	01/16/2000	Gonzaga/Canada	2
23	Aaron Nesmith	F	6-6	215	10/16/1999	Vanderbilt/	4
4	Tristen Newton*	G	6-5	190	04/26/2001	Connecticut/	R
26	Ben Sheppard	G	6-6	200	07/16/2001	Belmont/	1
43	Pascal Siakam	F	6-8	245	04/02/1994	New Mexico State/Cameroon	8
1	Obi Toppin	F	6-9	210	03/04/1998	Dayton/	4
33	Myles Turner	C	6-11	250	03/24/1996	Texas/USA	9
5	Jarace Walker	F	6-8	235	09/04/2003	Houston/	1
13	James Wiseman	C	7-0	250	03/31/2001	Memphis/USA	3

* Two-way contract

STAFF

HEAD COACH: Rick Carlisle, Virginia

ASSISTANT COACHES: Lloyd Pierce, Santa Clara; Mike Weiner, Florida; Jenny Boucek, Virginia; Jim Boylen, Maine

ASSISTANT COACHES/PLAYER DEVELOPMENT: Maurice Baker, Oklahoma State; Jannero Pargo, Arkansas; Isaac Jacob, Cal-State Northridge

VIDEO COORDINATOR: Martin Tombe, San Diego

ASSISTANT VIDEO COORDINATOR: Joel Okafor, Indiana Wesleyan

BASKETBALL DEVELOPMENT COORDINATOR: Luke Stephens, Indiana Wesleyan

COACHING ANALYTICS COORDINATOR: Lauren James, Taylor

SENIOR DIRECTOR OF MEDICAL OPERATIONS/HEAD ATHLETIC TRAINER: Josh Corbeil, Boston University

ASSOCIATE HEAD ATHLETIC TRAINER/PHYSICAL THERAPIST: Carl Eaton, Lock Haven

DIRECTOR OF PERFORMANCE AND SPORTS SCIENCE: Phil Anloague, Cleveland State

ASSISTANT SPORTS PERFORMANCE COACHES: Andy Martin, IUPUI; Jason Manikowski, Wisconsin-Oshkosh; Erik Huddleston, Ball State

STAFF PHYSICAL THERAPIST/ASSISTANT ATHLETIC TRAINER: Patrick Gilbert, Northeastern

DIRECTOR OF TEAM OPERATIONS: Zach Eagle, Indiana

EQUIPMENT MANAGER: Cole Petraits, IUPUI

MASSAGE THERAPISTS: Victoria Pelton, Ithaca; Stephanie Weston, Louisiana

TEAM NUTRITION MANAGER: Jolie Watson, Purdue

PRONUNCIATION GUIDE

Benedict Mathurin (MATH-er-in); **Andrew Nembhard** (NIM-hard); **Aaron Nesmith** (NEE-smith); **Pascal Siakam** (pass-CAL see-AHK-am); **Obi Toppin** (OH-bee TOP-in); **Jarace Walker** (JARE-iss)

HOW THE PACERS WERE BUILT

FREE AGENTS

- 2024**
- Moses Brown (Signed as a free agent, 11/20/2024)
 - Quenton Jackson (Signed to a two-way contract, 3/4/24)
 - James Johnson (Signed as a free agent, 7/25/2024)
 - James Wiseman (Signed as a free agent, 7/5/2024)
- 2019**
- T.J. McConnell (Signed as a free agent, 7/29/19)

OBTAINED VIA TRADE

- 2024**
- Johnny Furphy (From San Antonio, 7/6/2024)
 - Pascal Siakam (From Toronto, 1/17/24)
- 2023**
- Obi Toppin (From New York, 7/7/23)
 - Jarace Walker (From Washington, 6/22/2023)
- 2022**
- Tyrese Haliburton (via trade from Sacramento, 2/8/22)
 - Aaron Nesmith (From Boston, 7/9/22)
- 2021**
- Isaiah Jackson (As part of a five-team trade, 8/6/21)

OBTAINED VIA DRAFT

- 2024**
- Enrique Freeman (Selected by Indiana 50th overall in 2024)
 - Tristen Newton (Selected by Indiana 49th overall in 2024)
- 2023**
- Ben Sheppard (Selected by Indiana 26th overall in 2023)
- 2022**
- Benedict Mathurin (Selected by Indiana 6th overall in 2022)
 - Andrew Nembhard (Selected by Indiana 31st overall in 2022)
- 2015**
- Myles Turner (Selected by Indiana 11th overall in 2015)

NUMERICAL ROSTER

- | | |
|-----------------------------|----------------------------|
| 00 Benedict Mathurin | 0 Tyrese Haliburton |
| 1 Obi Toppin | 2 Andrew Nembhard |
| 3 Moses Brown | 4 Tristen Newton |
| 5 Jarace Walker | 8 Enrique Freeman |
| 9 T.J. McConnell | 12 Johnny Furphy |
| 13 James Wiseman | 16 James Johnson |
| 22 Isaiah Jackson | 23 Aaron Nesmith |
| 26 Ben Sheppard | 29 Quenton Jackson |
| 33 Myles Turner | 43 Pascal Siakam |