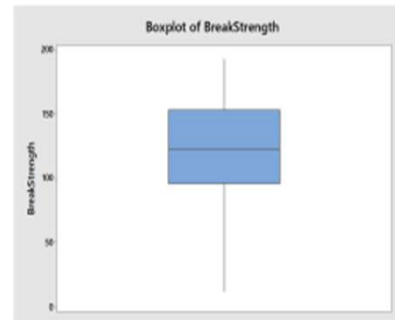
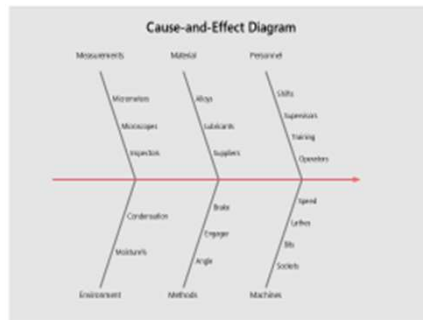
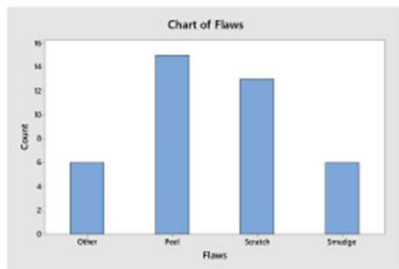
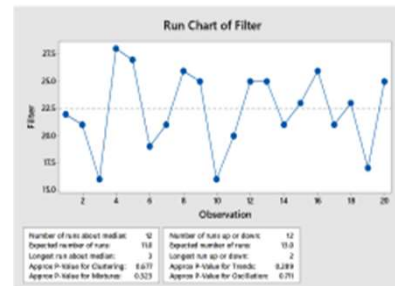
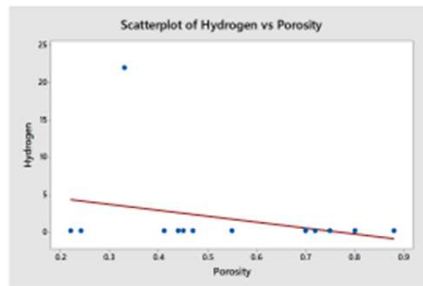
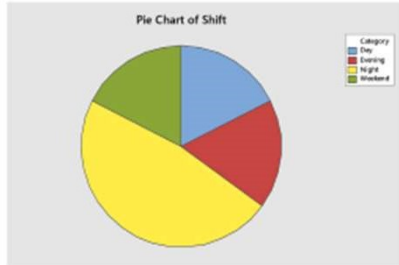
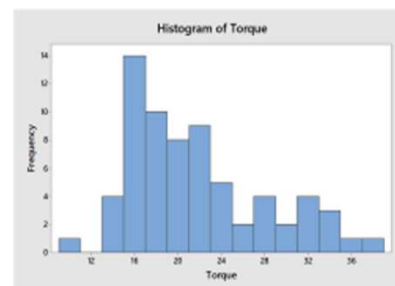
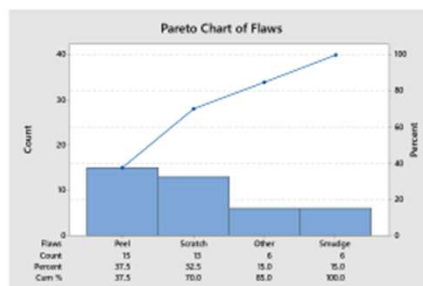




DATA VISUALIZATION USING MINITAB



RUN CHART RADONTEST.MTW ***				
	C1	C2	C3	C4
	Filter	Membrane	Open Cup	Badge
1	26	30	36	21
2	21	33	34	23
3	16	26	33	27
4	28	46	29	29
5	27	25	30	24
6	19	32	36	26
7	21	33	28	27
8	26	22	34	26
9	25	30	34	24
10	16	26	33	25
11	20	37	33	31



Data Modeling

A data model refers to the logical inter-relationships and data flow between different data elements involved in the information world. It also documents the way data is stored and retrieved. Data models facilitate communication business and technical development by accurately representing the requirements of the information system and by designing the responses needed for those requirement.

IPE-314
QUALITY MANAGEMENT
SESSIONAL

Submitted To
Ast. prof. Tanmoy Das

Submitted By
Name: Jakir Hassan
Roll: 201636030