


Quick setup — if you've done this kind of thing before

or 

HTTPS

SSH


https://github.com/jalandra/dynamic\_programming.git



We recommend every repository include a [README](#), [LICENSE](#), and [.gitignore](#).


...or create a new repository on the command line

```
echo "# dynamic_programming" >> README.md
git init
git add README.md
git commit -m "first commit"
git remote add origin https://github.com/jalandra/dynamic_programming.git
git push -u origin master
```



...or push an existing repository from the command line

```
git remote add origin https://github.com/jalandra/dynamic_programming.git
git push -u origin master
```



...or import code from another repository

You can initialize this repository with code from a Subversion, Mercurial, or TFS project.

[Import code](#)

<> Code

 Issues 0

 Pull requests 0

 Wiki

 Pulse

 Graphs

 Settings

 **ProTip!** Use the URL for this page when adding GitHub as a remote.