

Michele Speidel
4/16/2023
Module 8.2 Assignment
Build a Webpage Exercise, Part 6

CSD340-3090_2235_DD
Web Development with HTML and CSS
Instructor Cristy Cross

Subject: Michele Speidel Module 8 Assignment 2
Document: speidel-340-3090-assignment-2-building-a-web-page-exercise-part-6
zip file: module-8
GitHub Repository: <https://github.com/jamdmmsfreese/csd-340-3090>
GitHub Landing Page Website: <https://jamdmmsfreese.github.io/csd-340-3090/>

W3C HTML Validator

Nu Html Checker

This tool is an ongoing experiment in better HTML checking, and its behavior remains subject to change

Showing results for contents of text-input area

Checker Input

Show ☒ source ☐ outline ☐ image report

Check by ☐ css

```
<!-- Michele Speidel -->
<!-- Assignment 8.2 -->
<!-- April 16, 2023 -->
<!-- Dr Cristy Cross -->
<!DOCTYPE html>
<html lang="en">
<head>
  <meta charset="UTF-8">
  <meta http-equiv="X-UA-Compatible" content="IE=edge">
  <meta name="viewport" content="width=device-width, initial-scale=1.0">
  <meta name="author" content="Michele Speidel">
  <meta name="assignment" content="Assignment 8.2 Build a Web Page - Part 6">
  <meta name="description" content="demonstration of HTML and CSS functionality Part 6">
  <meta name="keywords" content="Cashew Chicken, Fettuccine Alfredo, Pepperoni Pizza, Palacinky, Turkey Wild Rice Soup, Favorite, Food,
  Back to the Future, Lion King, Mamma Mia, National Treasure, Steel Magnolias, Movies, Characters">
```


Use the Message Filtering button below to hide/show particular messages, and to see total counts of errors and warnings.

Document checking completed. No errors or warnings to show.

Source

```
1. <!-- Michele Speidel -->
```

W3C CSS Validator



The W3C CSS Validation Service

W3C CSS Validator results for TextArea (CSS level 3 + SVG)


Jump to: Validated CSS

W3C CSS Validator results for TextArea (CSS level 3 + SVG)


Congratulations! No Error Found.

This document validates as CSS level 3 + SVG !

To show your readers that you've taken the care to create an interoperable Web page, you may display this icon on any page that validates. Here is the XHTML you could use to add this icon to your Web page:




```
<p>
<a href="http://jigsaw.w3.org/css-validator/check/referen">
  
</a>
</p>
```



```
<p>
<a href="http://jigsaw.w3.org/css-validator/check/referen">
  
</a>
</p>
```

(close the img tag with > instead of /> if using HTML <= 4.01)



Interested in "developing" your developer skills? In W3C's hands-on Professional Certificate Program, learn how to code the right way by creating Web sites and apps that use

Assignment 8.2 Web Page

←

→

↻

File | C:/Users/Michele/csd/340-309O/module-8/speidel_Mod8_2.html

🔍

🔗














☆

⚙️

📄

👤

⋮



»

Assignment 8.2: Build a Web Page - Part 6

Home

About

Contact

Top 5 Favorite Movies

Movie Name	Two Characters
Back to the Future	<ul style="list-style-type: none">MartyDoc
The Lion King	<ul style="list-style-type: none">SimbaNala
Mamma Mia The Movie	<ul style="list-style-type: none">SophieDonna
National Treasure	<ul style="list-style-type: none">BenjaminAbigail
Steel Magnolias	<ul style="list-style-type: none">ShelbyM'Lynn

Top 5 Favorite Foods

- Pancerson Pizza
- Fettuccine Alfredo
- Cashew Chicken
- Turkey and Wild Rice Soup
- Pineapple

Copyright 2023 - Speidel

Back to Landing Page

HTML Code

```
<!-- Michele Speidel -->
<!-- Assignment 8.2 -->
<!-- April 16, 2023 -->
<!-- Dr Cristy Cross -->
<!DOCTYPE html>
<html lang="en">
<head>
  <meta charset="UTF-8">
  <meta http-equiv="X-UA-Compatible" content="IE=edge">
  <meta name="viewport" content="width=device-width, initial-scale=1.0">
  <meta name="author" content="Michele Speidel">
  <meta name="assignment" content="Assignment 8.2 Build a Web Page - Part 6">
  <meta name="description" content="demonstration of HTML and CSS functionality Part 6">
  <meta name="keywords" content="Cashew Chicken, Fettuccine Alfredo, Pepperoni Pizza, Palacinky, Turkey Wild Rice Soup,
Favorite, Food,
      Back to the Future, Lion King, Mamma Mia, National Treasure, Steel Magnolias, Movies, Characters">
  <meta name="robots" content="nofollow">
  <meta name="pragma" content="no-cache">
  <title>CSD 340-3090 Web Development with HTML and CSS</title>
  <link href="speidel_Mod8_2.css" rel="stylesheet" type="text/css">
  <!-- start of css class style -->
  <style>
    footer {
      float: right;
      padding-right: 10px;
      font-style: italic;
      font-weight: 400;
      color:darkcyan;
    }
  </style>
  <!-- end of css class style -->
</head>
<header>
  <h1>Assignment 8.2: Build a Web Page - Part 6</h1>
</header>
<div id="navbar">
  <a href="#">Home</a>
  <a href="#">About</a>
  <a href="#">Contact</a>
</div>
<div id="container">
  <!-- start favorite movies -->
  <div id="movies">
    <div class="card">
```

```
<div class="card-title">
```

```
  Top 5 Favorite Movies
```

```
</div>
```

```
<!-- start fill table with favorite movies and characters -->
```

```
<div class="card-content">
```

```
  <table>
```

```
    <tr>
```

```
      <th>Movie Name</th>
```

```
      <th>Two Characters</th>
```

```
    </tr>
```

```
    <tr>
```

```
      <td>Back to the Future</td>
```

```
      <td>
```

```
        <ul>
```

```
          <li>Marty</li>
```

```
          <li>Doc</li>
```

```
        </ul>
```

```
      </td>
```

```
    </tr>
```

```
    <tr>
```

```
      <td>The Lion King</td>
```

```
      <td>
```

```
        <ul>
```

```
          <li>Simba</li>
```

```
          <li>Nala</li>
```

```
        </ul>
```

```
      </td>
```

```
    </tr>
```

```
    <tr>
```

```
      <td>Mamma Mia The Movie</td>
```

```
      <td>
```

```
        <ul>
```

```
          <li>Sophie</li>
```

```
          <li>Donna</li>
```

```
        </ul>
```

```
      </td>
```

```
    </tr>
```

```
  </table>
```

```

        <td>National Treasure</td>
        <td>
            <ul>
                <li>Bejamin</li>
                <li>Abigail</li>
            </ul>
        </td>
    </tr>

    <tr>
        <td>Steel Magnolias</td>
        <td>
            <ul>
                <li>Shelby</li>
                <li>M'Lynn</li>
            </ul>
        </td>
    </tr>
</table>
</div>

<!-- end fill table with favorite movies and characters -->

</div>
</div>

<!-- end favorite movies -->

<br>
<br>

<!-- start favorite foods -->
<div class="card">

    <div class="card-title">
        Top 5 Favorite Foods
    </div>

    <div class="card-content">
        <ol>
            <li><a href="https://www.tasteofhome.com/recipes/best-ever-pepperoni-pizza/" target="_blank">Pepperoni Pizza</a></li>
            <li><a href="https://www.allrecipes.com/article/how-to-make-alfredo-sauce/" target="_blank">Fettuccine Alfredo</a></li>
            <li><a href="https://thewoksoflife.com/cashew-chicken/" target="_blank">Cashew Chicken</a></li>
            <li><a href="https://www.tasteofhome.com/recipes/turkey-and-wild-rice-soup/" target="_blank">Turkey and Wild Rice
Soup</a></li>
            <li><a href="http://www.czechcookbook.com/crepes-palacinky/" target="_blank">Palacinky</a></li>
        </ol>
    </div>

```

```

</div>

</div>
<!-- end favorite foods -->

</div>
<footer>
  <p>Copywrite 2023 - Speidel</p>
  <a href="../index.html">Back to Landing Page</a>
</footer>
</html>

<!-- references -->

<!-- Best-Ever Pepperoni Pizza. (2022). Taste of Home; RDA Enthusiast Brands, LLC. Retrieved April 7, 2023, from
https://www.tasteofhome.com/recipes/best-ever-pepperoni-pizza/ -->

<!-- Bill. (2023). Cashew Chicken. The Woks of Life A Culinary Genealogy; An Elite Cafemedia Food Publisher. Retrieved April 7,
2023, from
https://thewoksoflife.com/cashew-chicken/ -->

<!-- Crepes – Palacinky. (2013). Czech Cookbook. Retrieve April 7, 2023, from
http://www.czechcookbook.com/crepes-palacinky/ -->

<!-- CSS Tutorial; CSS Website Layout. (2023). W3Schools. Retrieved April 8, 2023, from
https://www.w3schools.com/css/css_website_layout.asp -->

<!-- Duckett, Jon. (2022). HTML & CSS; design and build websites. John Wiley & Sons, Inc. -->

<!-- Greaves, Vanessa. (2020). How to Make Alfredo Sauce. Allrecipes as part of the Dotdash Meredith Publishing Family.
Retrieved April 7, 2023, from
https://www.allrecipes.com/article/how-to-make-alfredo-sauce/ -->

<!-- HTML Tutorial; HTML Tables. (2023). W3Schools. Retrieved April 15, 2023, from
https://www.w3schools.com/html/html_tables.asp -->

<!-- Turkey and Wild Rice Soup. (2023). Taste of Home; RDA Enthusiast Brands, LLC. Retrieved April 7, 2023, from
https://www.tasteofhome.com/recipes/turkey-and-wild-rice-soup/ -->

```

CSS Code

```
html {  
  font-family: Arial, Helvetica, sans-serif, serif;  
}  
  
header {  
  background-color:cadetblue;  
  color:white;  
  padding: 20px;  
  text-align: center;  
}  
  
h1 {  
  font-weight: 400;  
}  
  
#navbar {  
  overflow: hidden;  
  background-color:darkslategray;  
  border-bottom: solid cadetblue 15px;  
}  
  
#navbar a {  
  float: left;  
  display: block;  
  color:lightgrey;  
  text-align: center;  
  padding: 14px 16px;  
  text-decoration: none;  
}  
  
#navbar a:hover {  
  background-color: white;  
  color:peru;  
}  
  
#container {  
  margin: 2% 5% 100px 5%;  
  padding: 10px;  
}  
  
#movies {  
  border-collapse: collapse;  
  width: 100%;
```

```
margin-bottom: 30px;
}

#movies th {
padding-top: 12px;
padding-bottom: 12px;
text-align: left;
background-color:cadetblue;
}

#movies td {
border: 1px solid #ddd;
padding: 8px;
}

table {
width: 100%;
}

.card {
box-shadow: 0 4px 8px 0 rgba(0, 0, 0, 0.2);
transition: 0.3s;
width: 50%;
}

.card :hover {
box-shadow: 0 8px 16px 0 rgba(0, 0, 0, 0.2);
}

.card-title {
text-align: center;
font-size: 2em;
color:darkslategray;
font-weight: 400;
}

.card-content {
padding: 2PX 16PX;
}

.card-content a{
color:darkslategray
}
```



```
footer {  
  background-color:cadetblue;  
  position: fixed;  
  left: 0;  
  bottom: 0;  
  width: 100%;  
}  
  
footer p{  
  color: white;  
}  
  
footer a{  
  color: white;  
  font-weight: 400;  
  float: right;  
  padding: 10px;  
  font-style: italic;  
  text-decoration: none;  
}  
  
footer a:hover {  
  text-decoration: underline;  
  color:peru;  
}
```

Additional References:

HTML Markup Validation Service . (2013). W3C. Retrieved March 31, 2023, from https://validator.w3.org/#validate_by_input

CSS Markup Validation Services. (2009). W3C. Retrieved March 31, 2023, from https://jigsaw.w3.org/css-validator/#validate_by_input