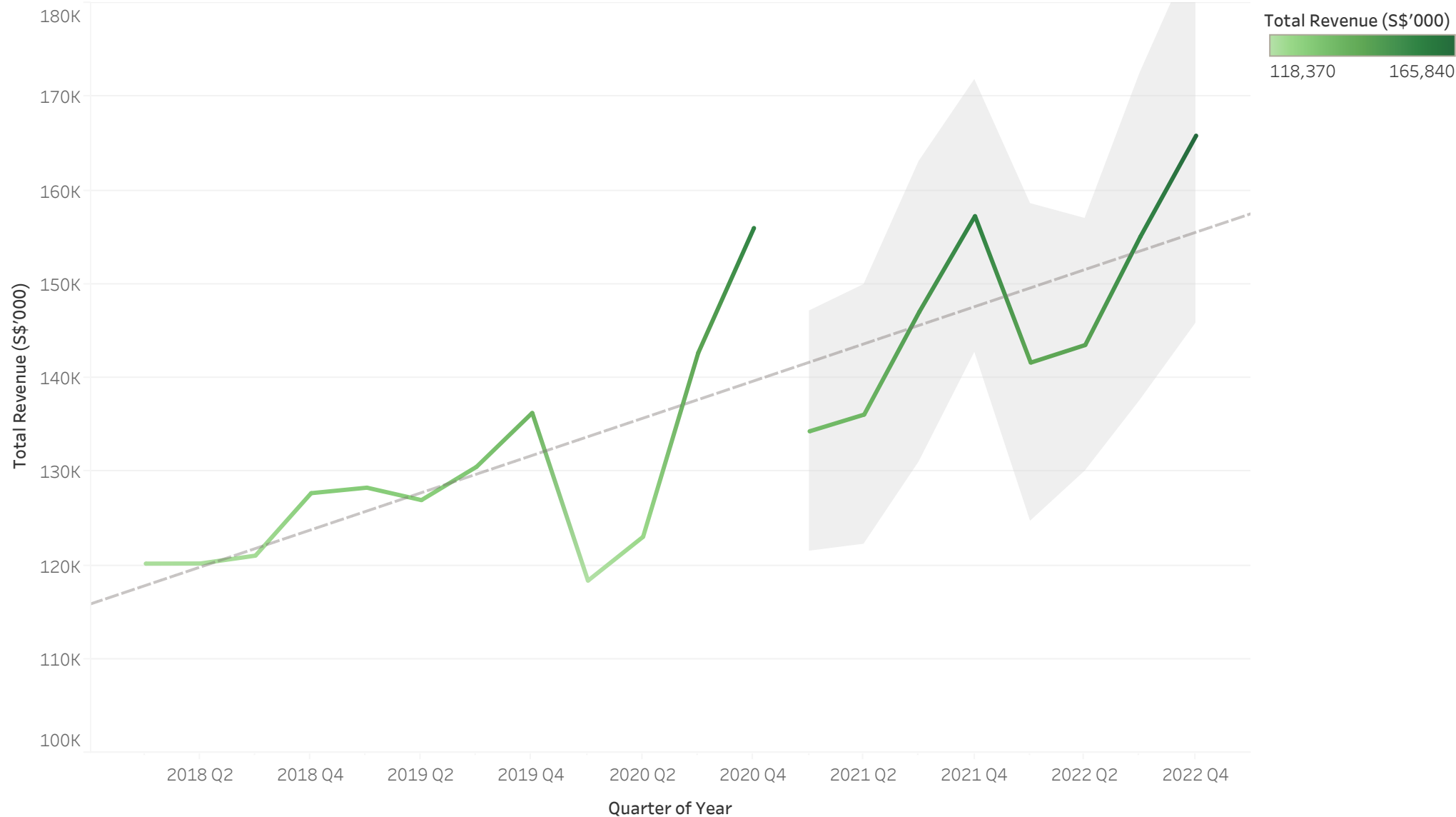


Revenue QoQ of Total Revenue



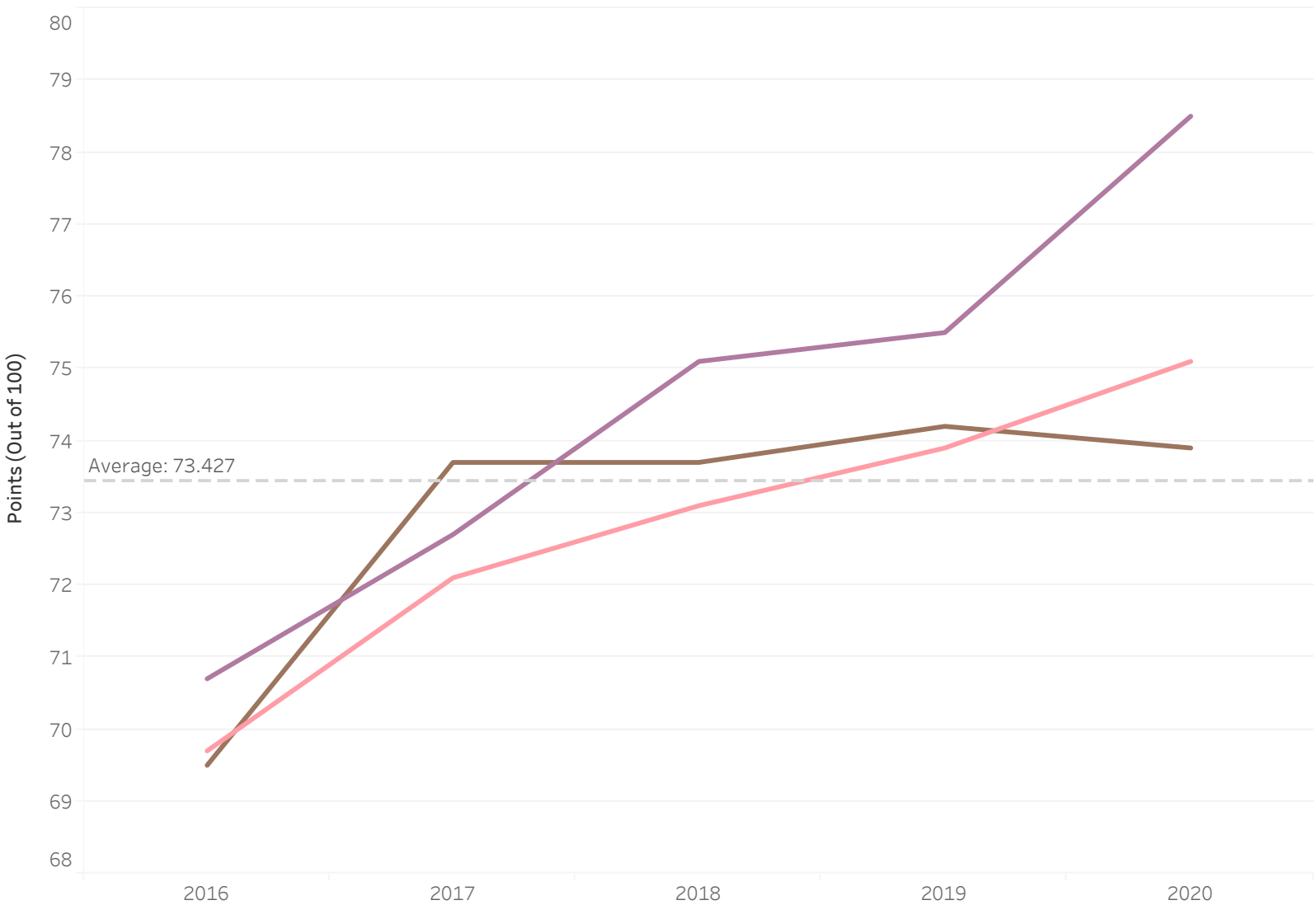
The trend of sum of Total Revenue (S\$'000) (actual & forecast) for Year Quarter. Colour shows sum of Total Revenue (S\$'000) (actual & forecast). Details are shown for Forecast indicator. The view is filtered on Year Quarter, which ranges from 2018 Q1 to 2020 Q4.

Customer Satisfaction Index

Year

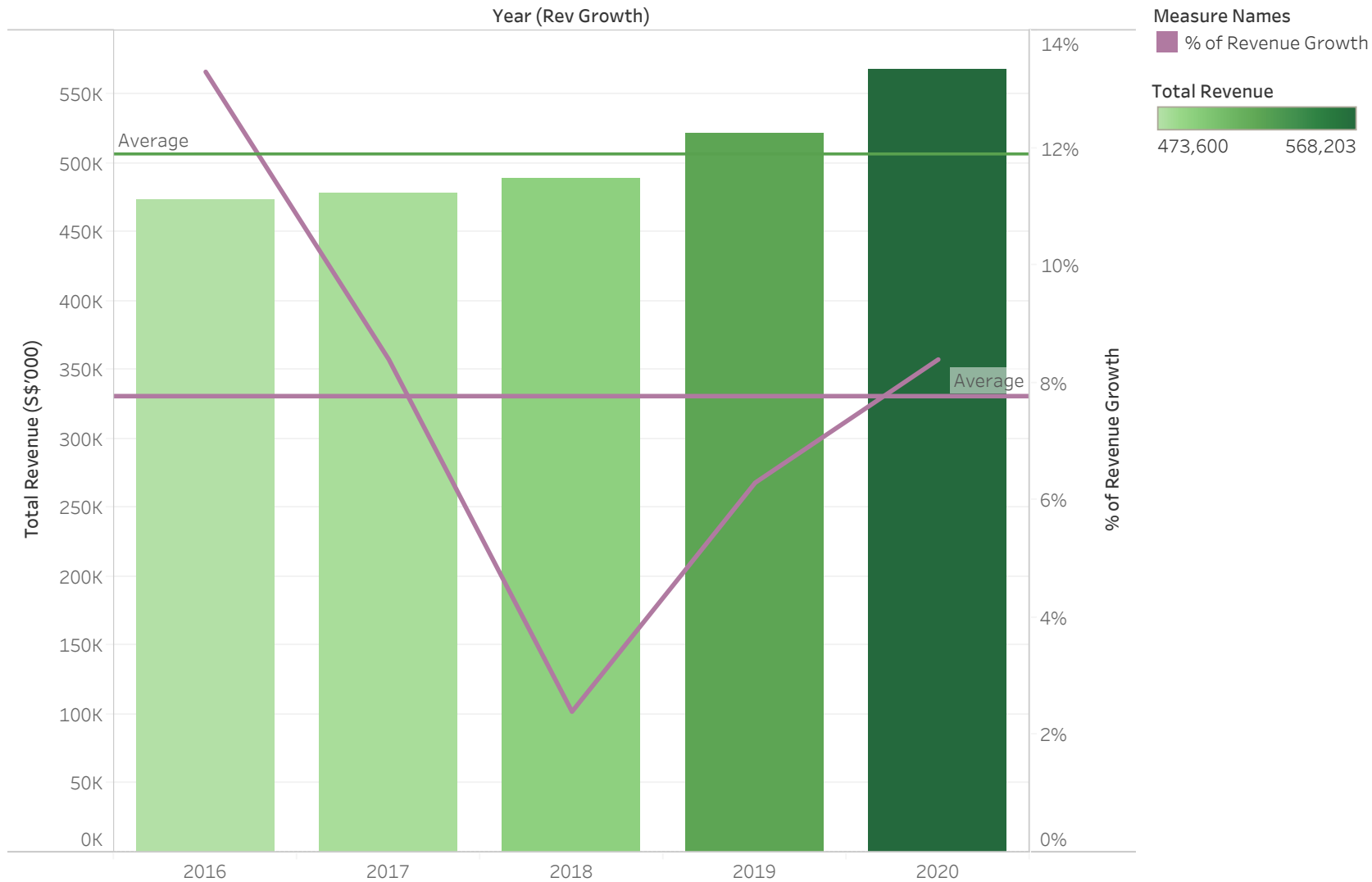
Measure Names

- Raffles Medical
- Mount Elizabeth
- Thomson Medical



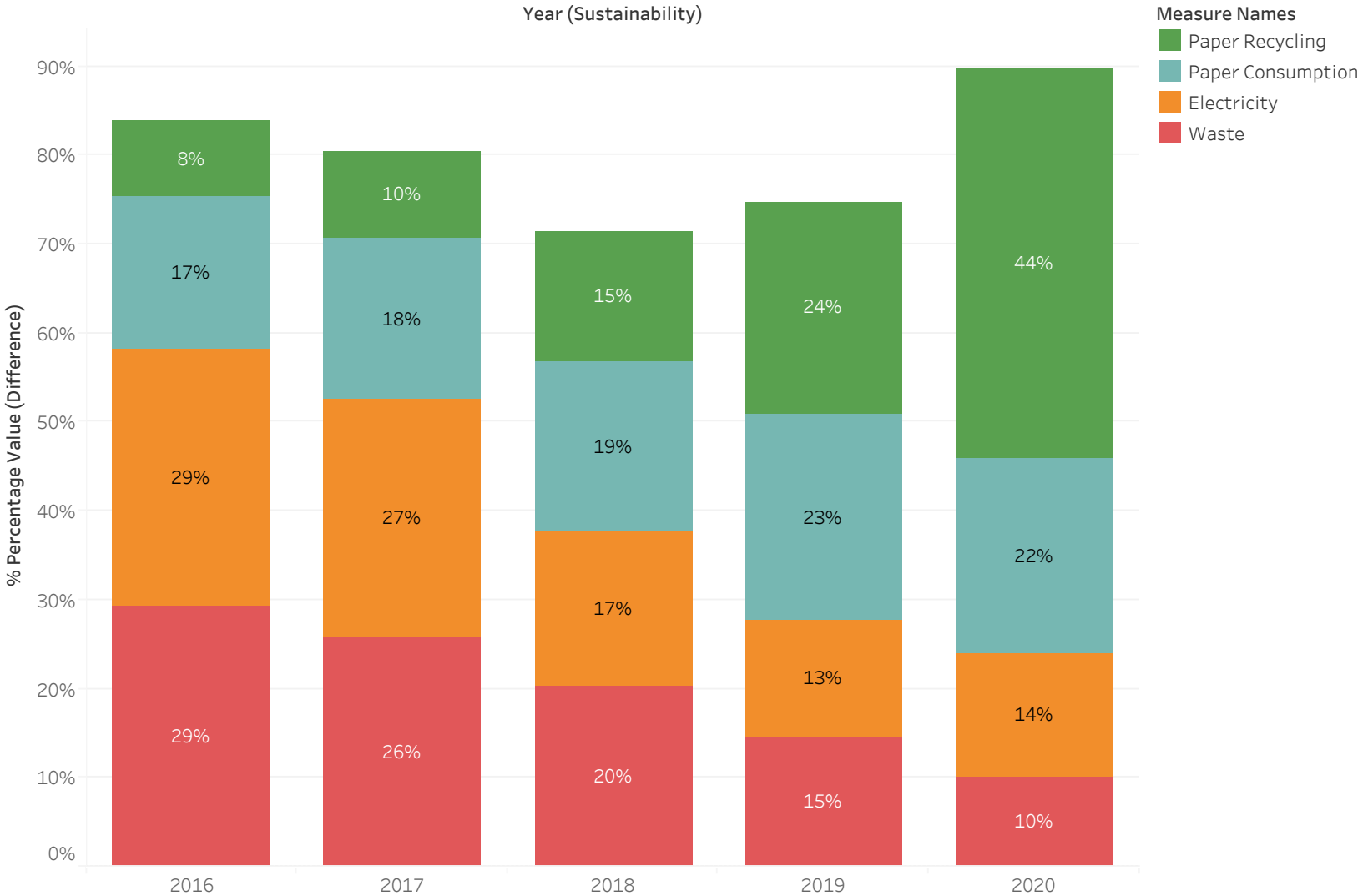
The trends of Raffles Medical,Mount ElizabethandThomson Medical for Year Year. Colour shows details about Raffles Medical,Mount ElizabethandThomson Medical.The data is filtered on Action (YEAR(Year (Sustainability))),Action (YEAR(Year (Employee Training))),Action (YEAR(Year (Rev Growth)))andAction (YEAR(Year (Labour Productivity))).The Action (YEAR(Year (Sustainability))) filter keeps 5 members.The Action (YEAR(Year (Employee Training))) filter keeps 5 members.The Action (YEAR(Year (Rev Growth))) filter keeps 5 members.The Action (YEAR(Year (Labour Productivity))) filter keeps 5 members.

Total Revenue VS % Revenue Growth



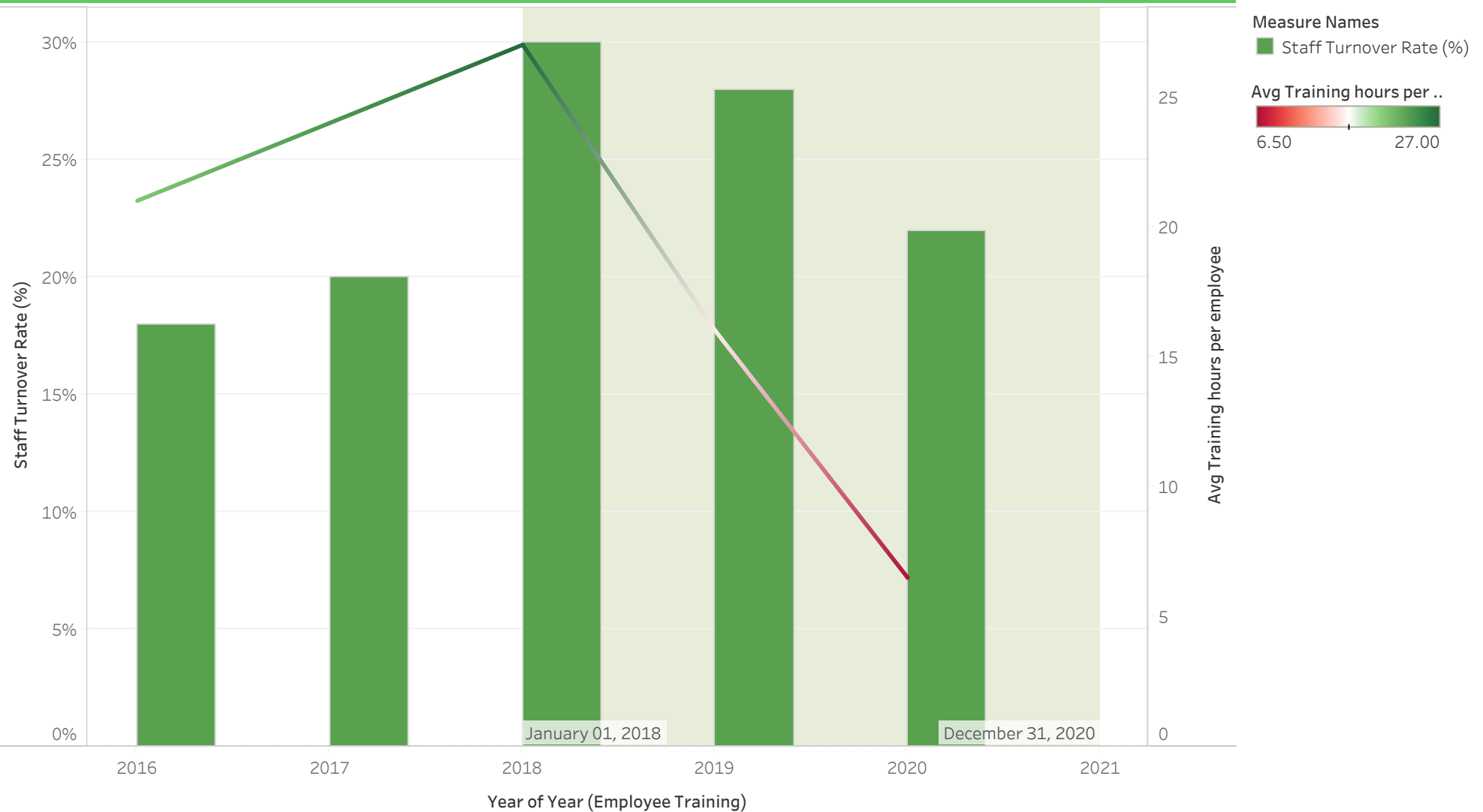
The trends of sum of Total Revenue and % of Revenue Growth for Year (Rev Growth) Year. For pane Sum of % of Revenue Growth: Colour shows details about % of Revenue Growth. For pane Sum of Total Revenue: Colour shows sum of Total Revenue. The data is filtered on Action (QUARTER(Year)), Action (YEAR(Year (Sustainability))), Action (YEAR(Year (Employee Training))), Action (YEAR(Year)) and Action (YEAR(Year (Labour Productivity))). The Action (QUARTER(Year)) filter keeps 5 members. The Action (YEAR(Year (Sustainability))) filter keeps 5 members. The Action (YEAR(Year (Employee Training))) filter keeps 5 members. The Action (YEAR(Year)) filter keeps 5 members. The Action (YEAR(Year (Labour Productivity))) filter keeps 5 members. The view is filtered on Year (Rev Growth) Year, which keeps 2016, 2017, 2018, 2019 and 2020.

YoY Total % Difference of Sustainability Savings



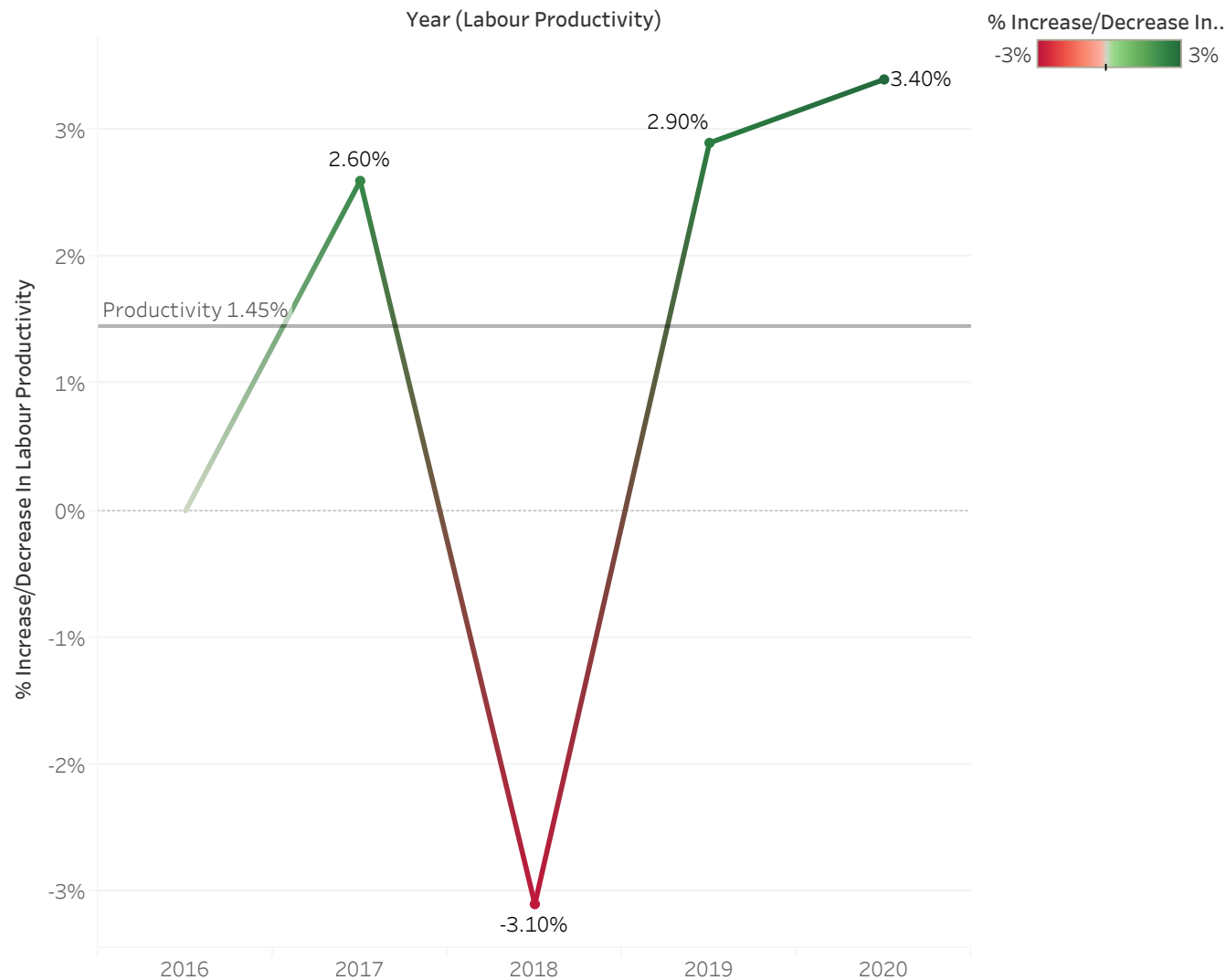
Paper Recycling,Paper Consumption,ElectricityandWaste for each Year (Sustainability) Year. Colour shows details about Paper Recycling,Paper Consumption,ElectricityandWaste. The marks are labelled by Paper Recycling,Paper Consumption,ElectricityandWaste. The data is filtered on Action (YEAR(Year (Employee Training))),Action (YEAR(Year (Rev Growth))),Action (YEAR(Year))andAction (YEAR(Year (Labour Productivity))).The Action (YEAR(Year (Employee Training))) filter keeps 5 members.The Action (YEAR(Year (Rev Growth))) filter keeps 5 members.The Action (YEAR(Year)) filter keeps 5 members.The Action (YEAR(Year (Labour Productivity))) filter keeps 5 members.The view is filtered on Year (Sustainability) Year, which keeps 2016,2017,2018,2019and2020.

Employee Training VS Turnover Rate [January 01, 2018 to December 31, 2020]



The trends of Staff Turnover Rate (%) and sum of Avg Training hours per employee for Year (Employee Training) Year. For pane Sum of Avg Training hours per employee: Colour shows sum of Avg Training hours per employee. For pane Sum of Staff Turnover Rate (%): Colour shows details about Staff Turnover Rate (%). The data is filtered on Action (YEAR(Year (Sustainability))), Action (YEAR(Year (Rev Growth))), Action (YEAR(Year)) and Action (YEAR(Year (Labour Productivity))). The Action (YEAR(Year (Sustainability))) filter keeps 5 members. The Action (YEAR(Year (Rev Growth))) filter keeps 5 members. The Action (YEAR(Year)) filter keeps 5 members. The Action (YEAR(Year (Labour Productivity))) filter keeps 5 members.

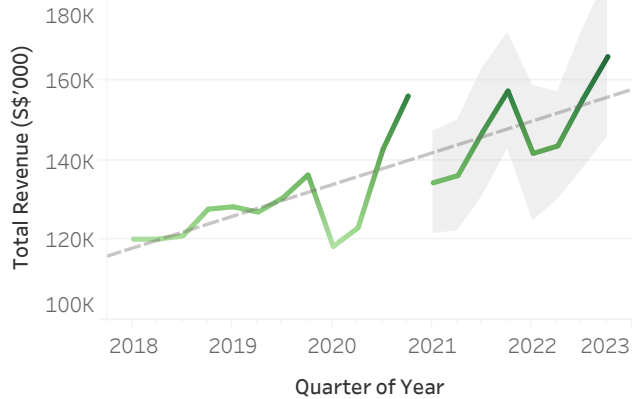
% Increase/Decrease of Labour Productivity



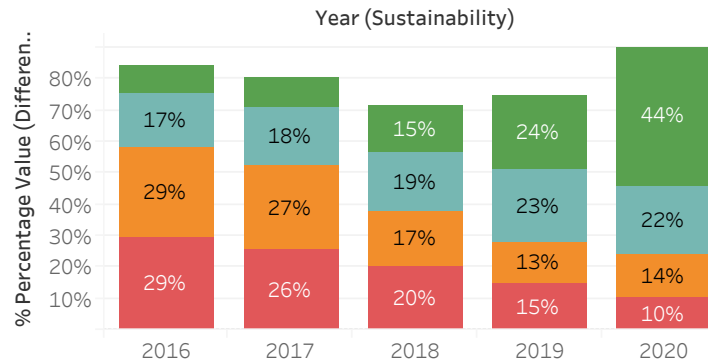
The trend of sum of % Increase/Decrease In Labour Productivity for Year (Labour Productivity) Year. Colour shows sum of % Increase/Decrease In Labour Productivity. The marks are labelled by sum of % Increase/Decrease In Labour Productivity. The data is filtered on Action (YEAR(Year (Employee Training))), Action (YEAR(Year (Sustainability))), Action (YEAR(Year (Rev Growth))) and Action (YEAR(Year)). The Action (YEAR(Year (Employee Training))) filter keeps 5 members. The Action (YEAR(Year (Sustainability))) filter keeps 5 members. The Action (YEAR(Year (Rev Growth))) filter keeps 5 members. The Action (YEAR(Year)) filter keeps 5 members.

Overview of Raffles Medical Group

Revenue QoQ of Total Revenue



YoY Total % Difference of Sustainability Savings

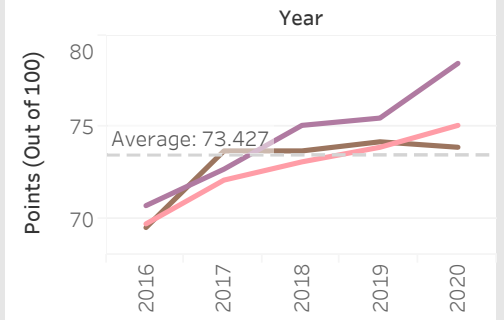


Measure ..

- Paper..
- Paper..
- Electr..
- Waste

No. of Yea..
5

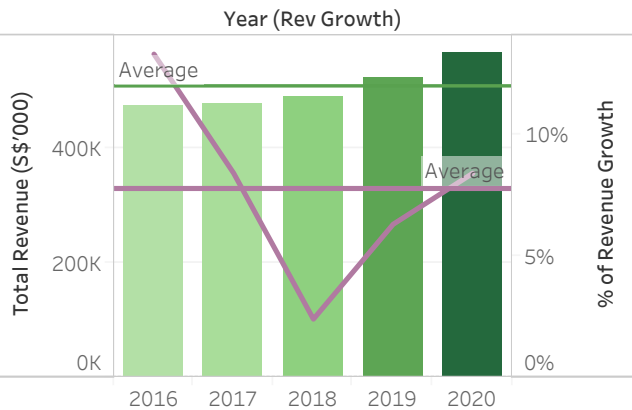
Customer Satisfaction Index



Measure Names

- Raffles Medical
- Mount Elizabeth
- Th..

Total Revenue VS % Revenue Growth



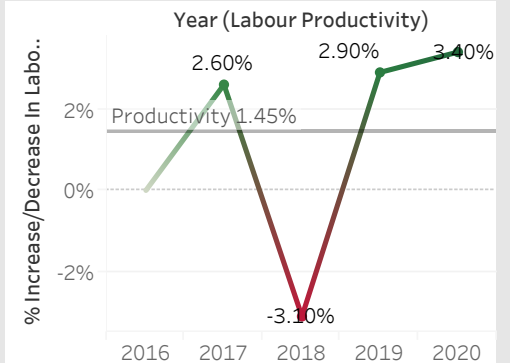
Employee Training VS Turnover Rate [January 01, 2018 to December 31, 2020]



From Date
January ..

To Date
December
31, 2020

% Increase/Decrease of Labour Productivity



Main Story Board

Cover Page

Prospective Growth of
RMG

Addressing the
overburden of work

Addressing Attrition
Rates



Overview:

Raffles Medical Group (RMG) is a leading integrated private healthcare provider in Asia, operating medical facilities in 14 cities in Singapore, China, Japan, Vietnam and Cambodia. It is the only private medical provider in Singapore that owns and operates a fully integrated healthcare organisation comprising a tertiary **hospital**, a network of **family medicine** and **dental clinics**, **insurance services**, **Japanese** and **Traditional Chinese Medicine clinics**, and a consumer healthcare division.

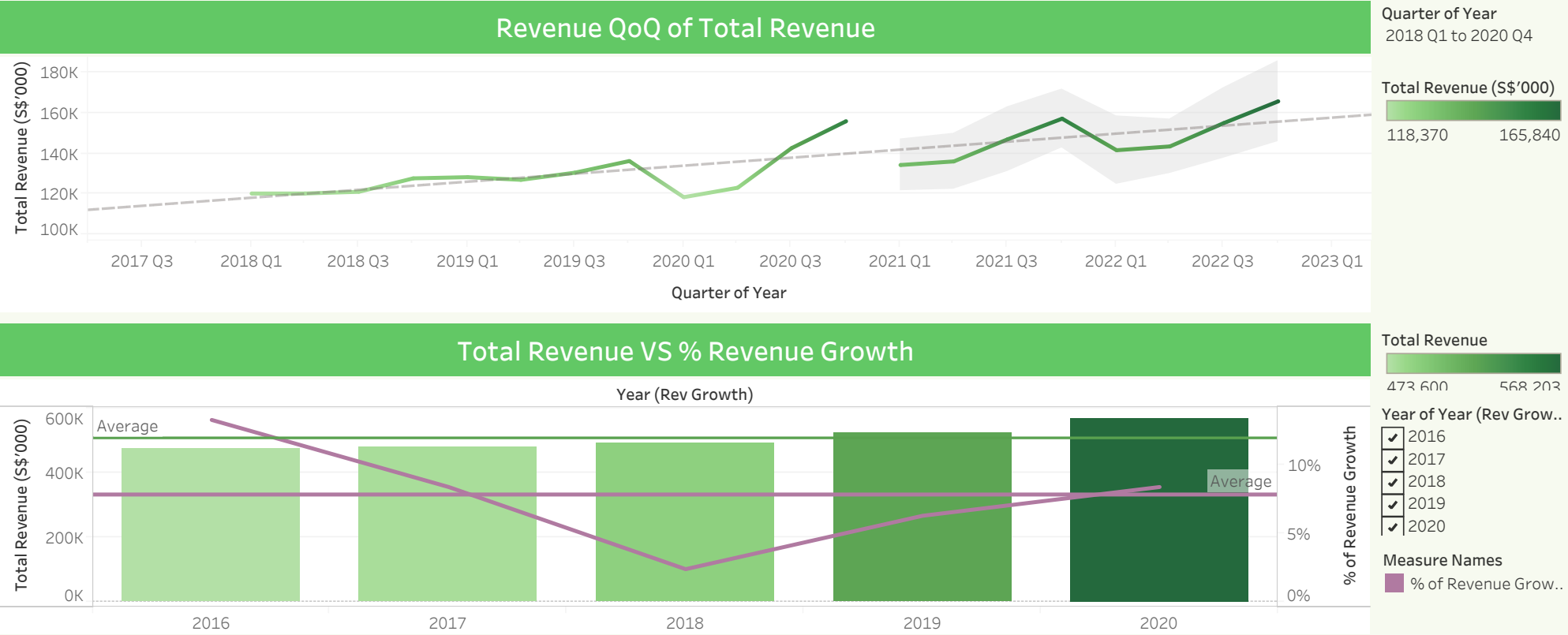
Purpose:

With Singapore approaching an ageing population coupled with the COVID-19 pandemic, the healthcare industry are facing immense pressure. This storyboard will aim to unveil the lucrative aspects of the healthcare industry and address

Main Story Board

Cover Page	Prospective Growth of RMG	Addressing the overburden of work	Addressing Attrition Rates
------------	---------------------------	-----------------------------------	----------------------------

Why should healthcare professionals or individuals considering to industry switch consider RMG?



Main Story Board

Cover Page	Prospective Growth of RMG	Addressing the overburden of work	Addressing Attrition Rates
------------	---------------------------	-----------------------------------	----------------------------



Main Story Board

Cover Page	Prospective Growth of RMG	Addressing the overburden of work	Addressing Attrition Rates
------------	---------------------------	-----------------------------------	----------------------------

