

# SUPERSTORE SALES EXCEL DASHBOARD

## SALES

\$2297200.86k



YOY GROWTH ↑36.55%

## PROFIT

\$286397.02k



YOY GROWTH ↑34.24%

## QUANTITY

#37873



YOY GROWTH ↑26.80%

## ORDERS

#9994



YOY GROWTH ↑28.02%

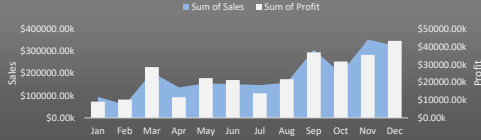
## PROFIT MARGIN

12.47%

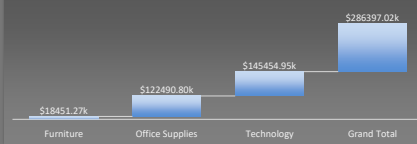


YOY GROWTH ↑5.09%

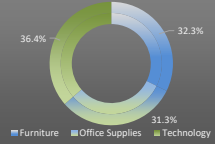
## SALES AND PROFIT ANALYSIS



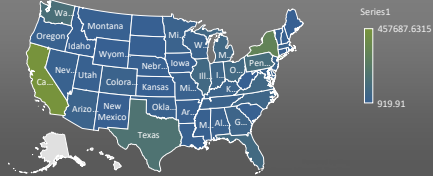
## CATEGORY WISE PROFIT




## CATEGORY BY SALES SHARE %



## STATE BY SALES



## TOP 5 SUB-CATEGORIES BY SALES



## FILTERS

Y...  
2014  
2015  
2016  
2017

Re...  
Central  
East  
South  
West

Se...  
Consu...  
Corpo...  
Home...