

TOTAL WINNER

58,79,81,119

Sum of Winner.

Total Criminal Case

7,98,709

Sum of "Criminal.

Total Number Of Votes

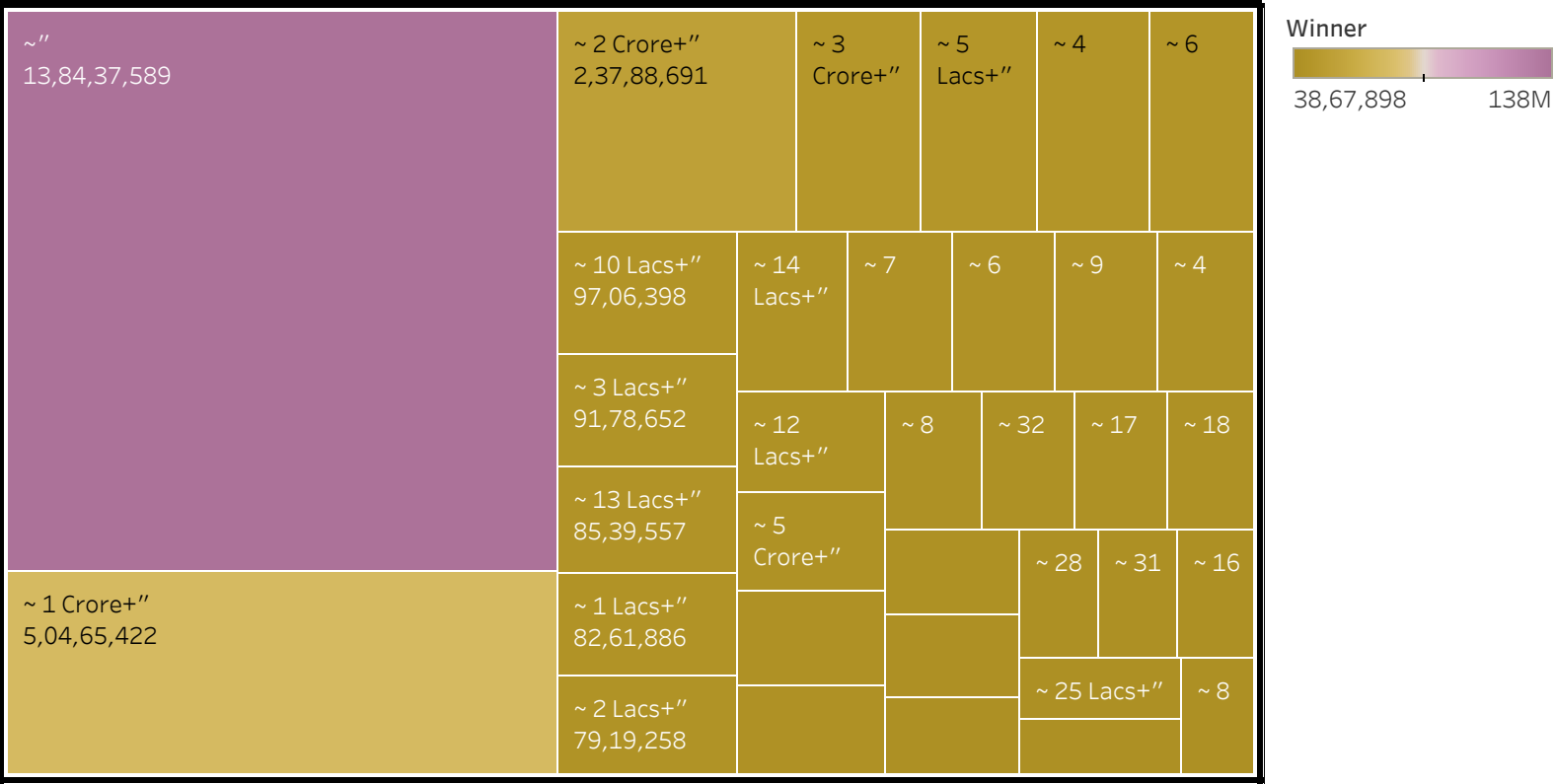
62,59,616

Sum of F16.

education																	
4M																	4M
3M																	3M
2M																	2M
1M																	1M
0M																	0M
	Null	5th Pass	8th Pass	10th Pass	12th Pass	"Post Grad..	Doct..	GEN..	Grad..	Gradu ate P..	Illite..	Liter..	Not A vaila..	Othe..	Post Grad..	SC	ST

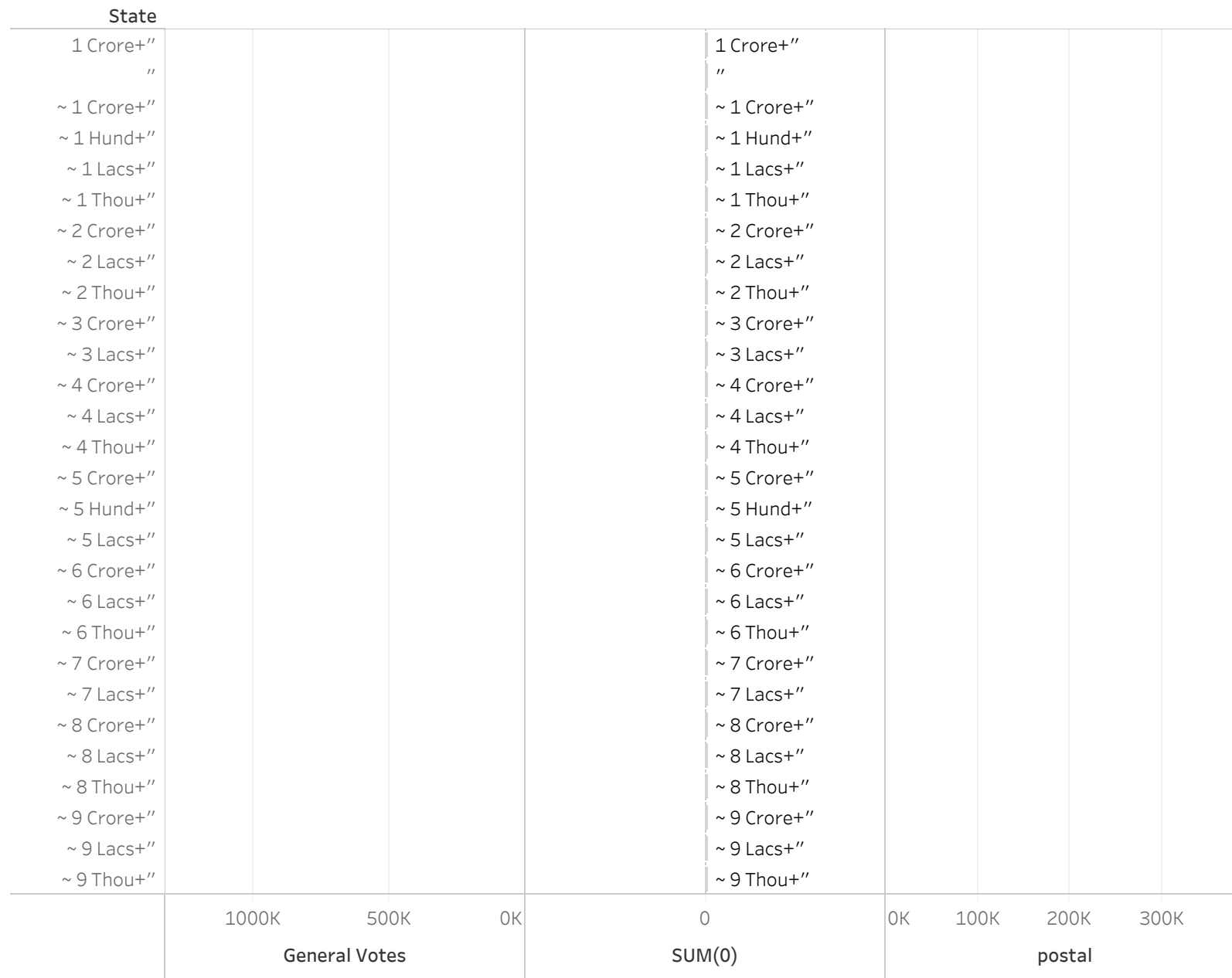
Sum of General Votes and sum of General Votes for each education.

State Wise Winner



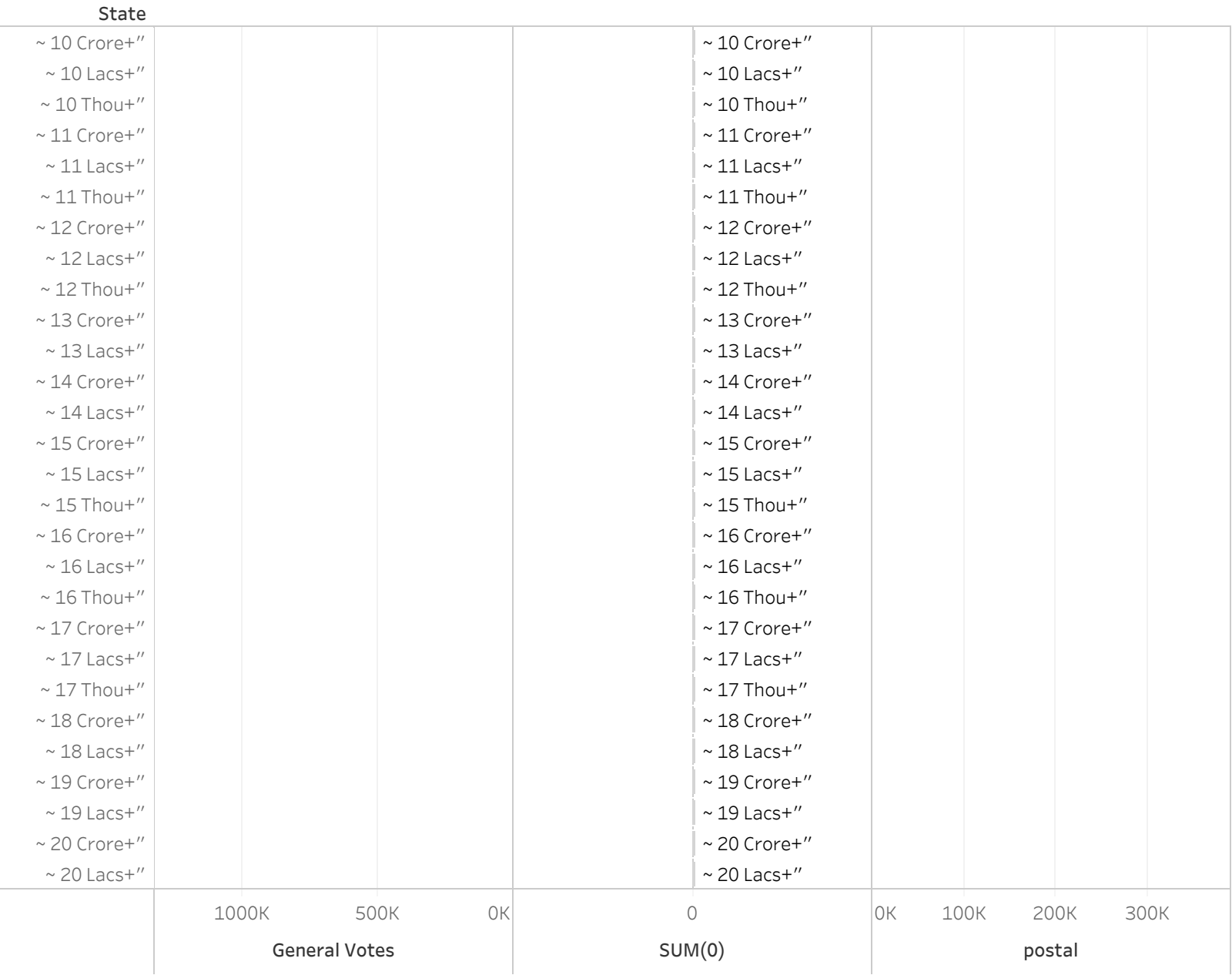
State and sum of Winner. Color shows sum of Winner. Size shows sum of Winner. The marks are labeled by State and sum of Winner. The view is filtered on State, which keeps 34 of 343 members.

State wise General Votes and Postal Votes



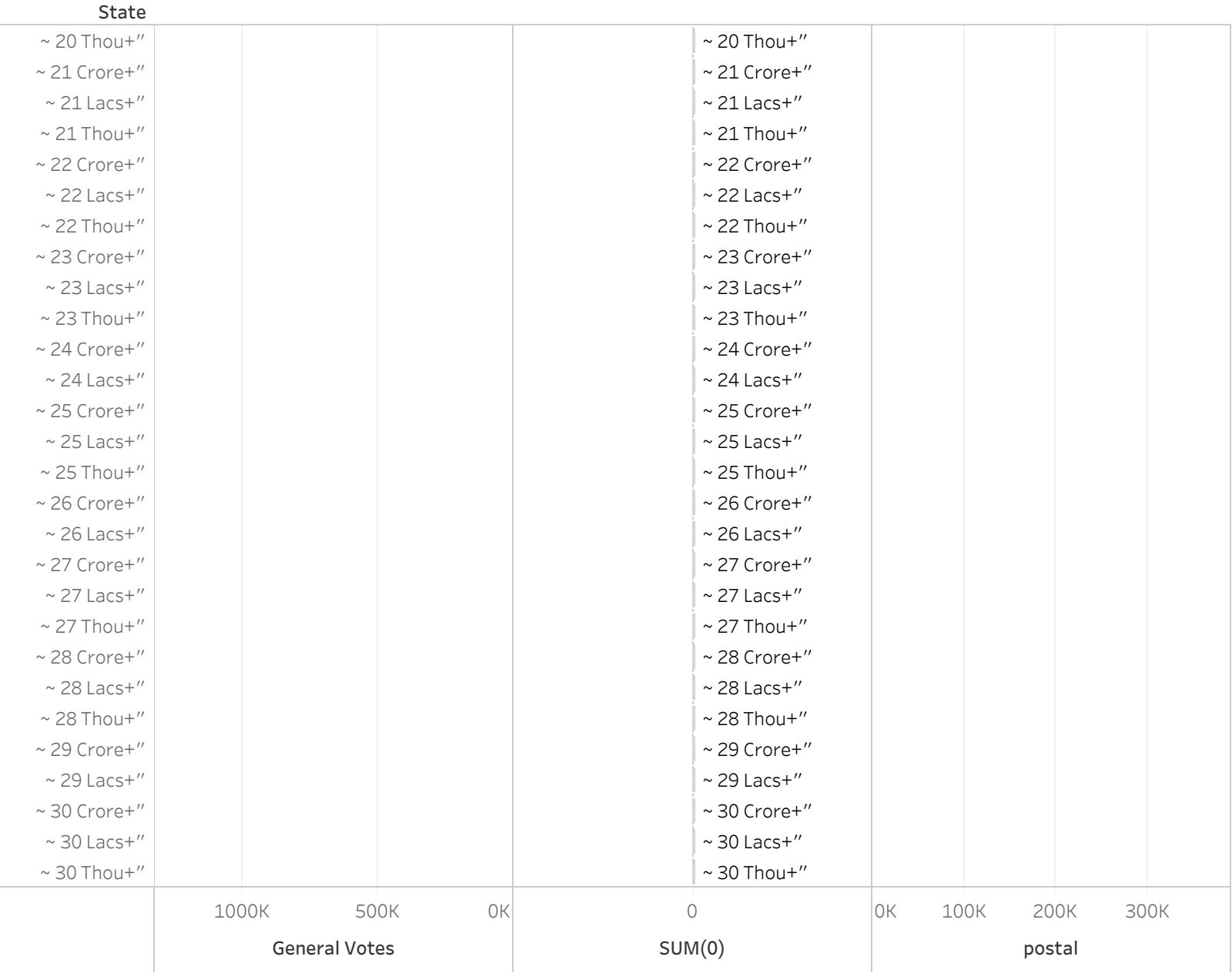
Sum of General Votes, SUM(0) and sum of postal for each State. For pane SUM(0): The marks are labeled by State.

State wise General Votes and Postal Votes



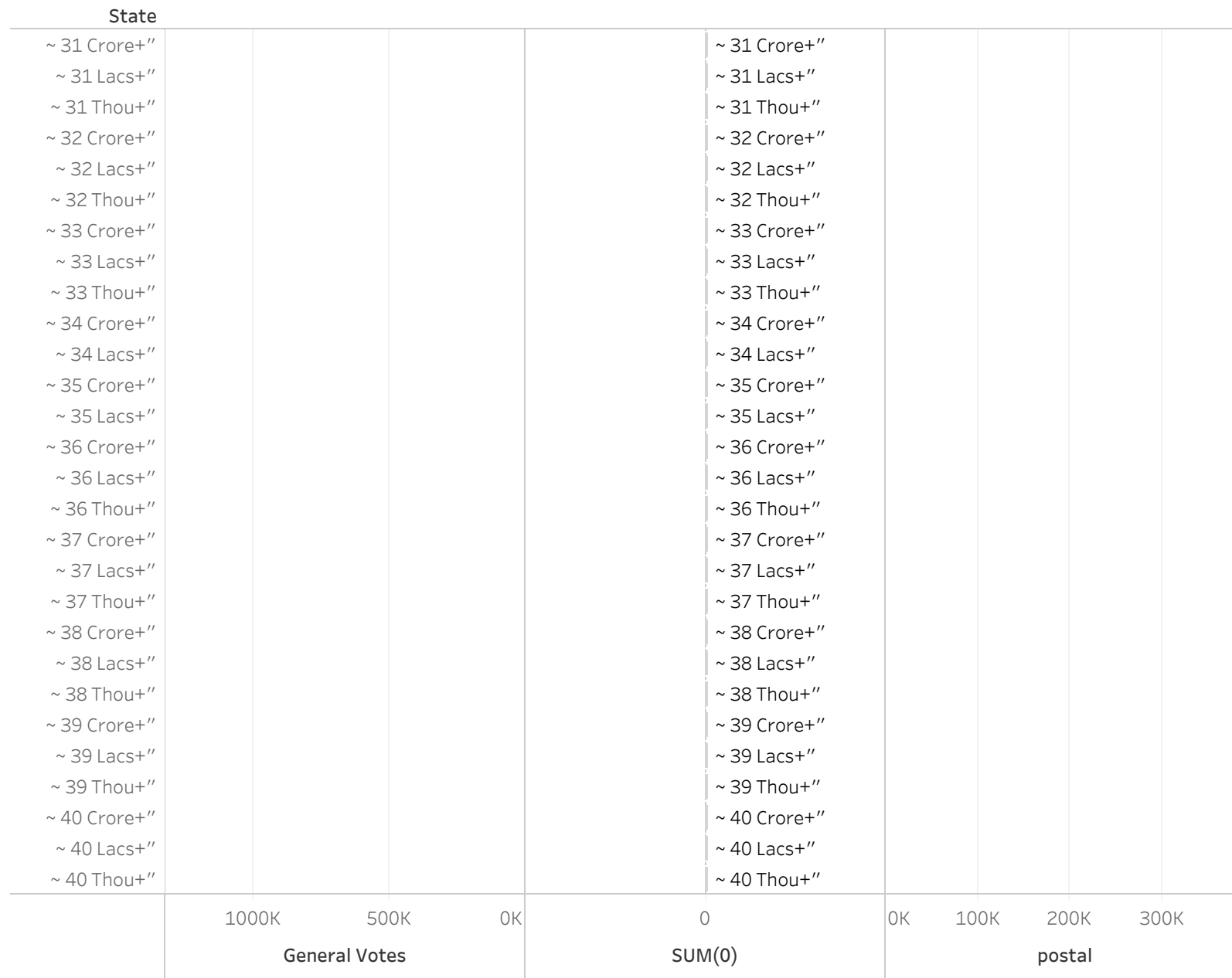
Sum of General Votes, SUM(0) and sum of postal for each State. For pane SUM(0): The marks are labeled by State.

State wise General Votes and Postal Votes



Sum of General Votes, SUM(0) and sum of postal for each State. For pane SUM(0): The marks are labeled by State.

State wise General Votes and Postal Votes



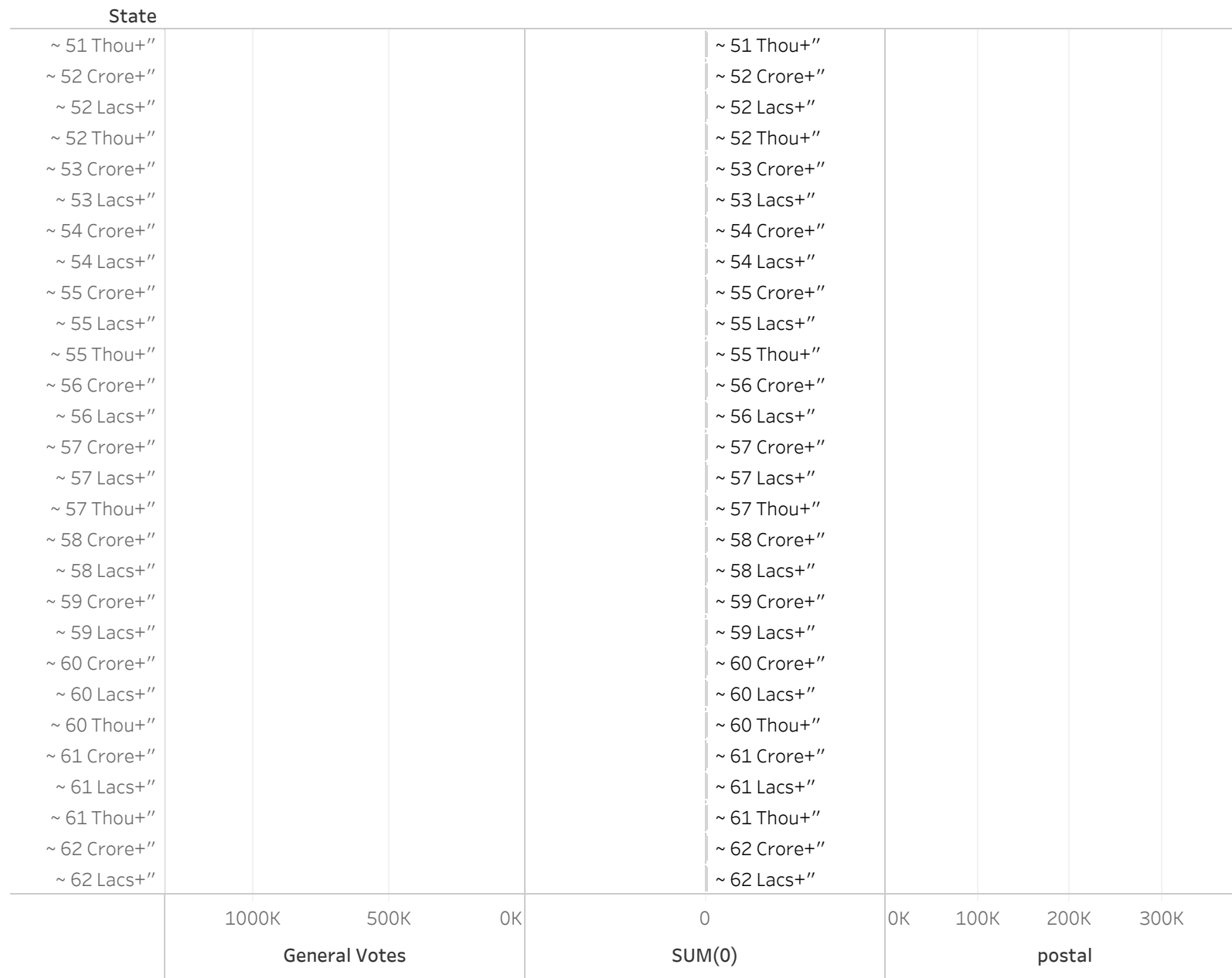
Sum of General Votes, SUM(0) and sum of postal for each State. For pane SUM(0): The marks are labeled by State.

State wise General Votes and Postal Votes

State											
~ 41 Crore+''						~ 41 Crore+''					
~ 41 Lacs+''						~ 41 Lacs+''					
~ 41 Thou+''						~ 41 Thou+''					
~ 42 Crore+''						~ 42 Crore+''					
~ 42 Lacs+''						~ 42 Lacs+''					
~ 42 Thou+''						~ 42 Thou+''					
~ 43 Crore+''						~ 43 Crore+''					
~ 43 Lacs+''						~ 43 Lacs+''					
~ 44 Crore+''						~ 44 Crore+''					
~ 44 Lacs+''						~ 44 Lacs+''					
~ 44 Thou+''						~ 44 Thou+''					
~ 45 Crore+''						~ 45 Crore+''					
~ 45 Lacs+''						~ 45 Lacs+''					
~ 45 Thou+''						~ 45 Thou+''					
~ 46 Crore+''						~ 46 Crore+''					
~ 46 Lacs+''						~ 46 Lacs+''					
~ 47 Crore+''						~ 47 Crore+''					
~ 47 Lacs+''						~ 47 Lacs+''					
~ 47 Thou+''						~ 47 Thou+''					
~ 48 Crore+''						~ 48 Crore+''					
~ 48 Lacs+''						~ 48 Lacs+''					
~ 49 Crore+''						~ 49 Crore+''					
~ 49 Lacs+''						~ 49 Lacs+''					
~ 50 Crore+''						~ 50 Crore+''					
~ 50 Lacs+''						~ 50 Lacs+''					
~ 50 Thou+''						~ 50 Thou+''					
~ 51 Crore+''						~ 51 Crore+''					
~ 51 Lacs+''						~ 51 Lacs+''					
	1000K	500K	0K		0		0K	100K	200K	300K	
	General Votes				SUM(0)		postal				

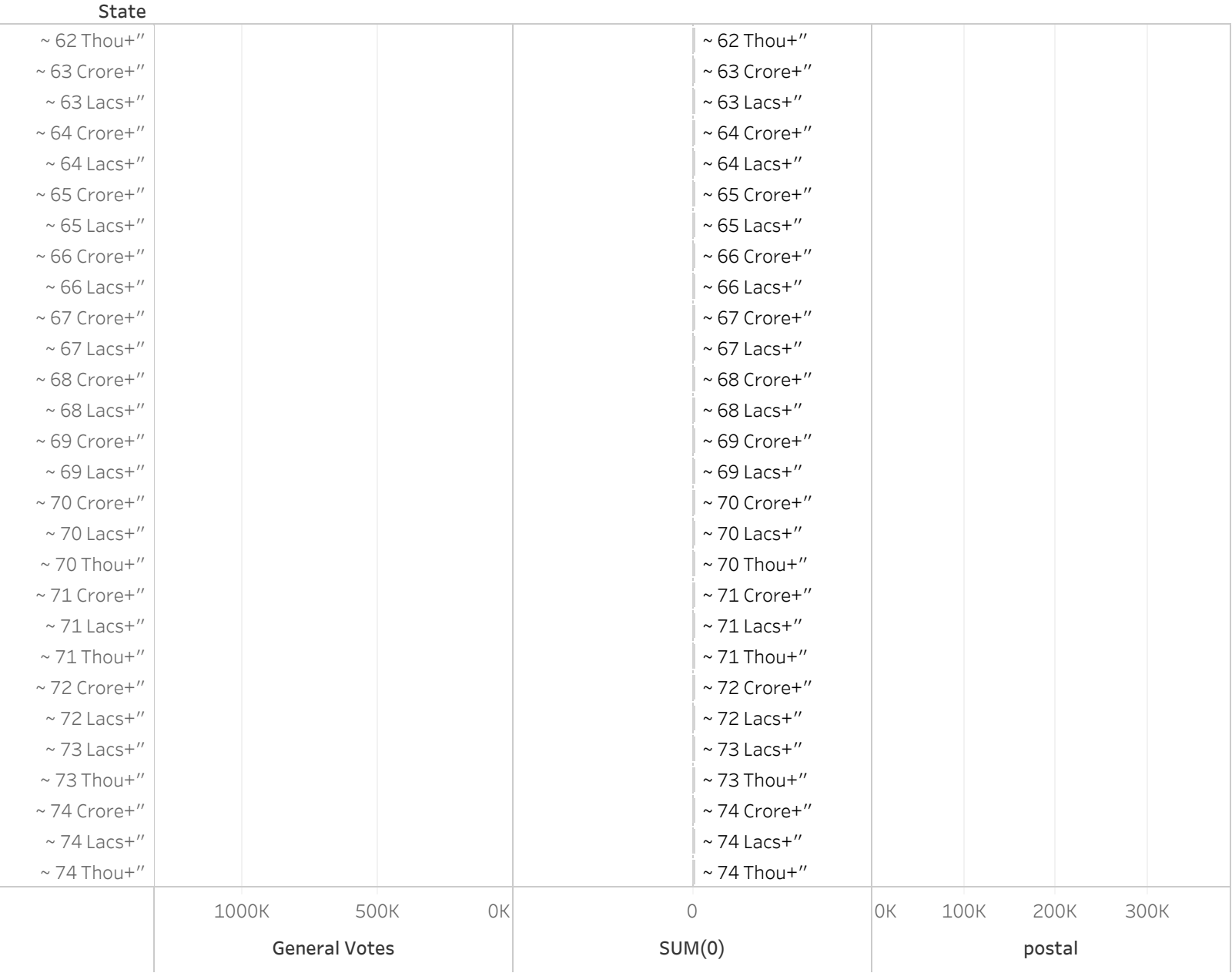
Sum of General Votes, SUM(0) and sum of postal for each State. For pane SUM(0): The marks are labeled by State.

State wise General Votes and Postal Votes



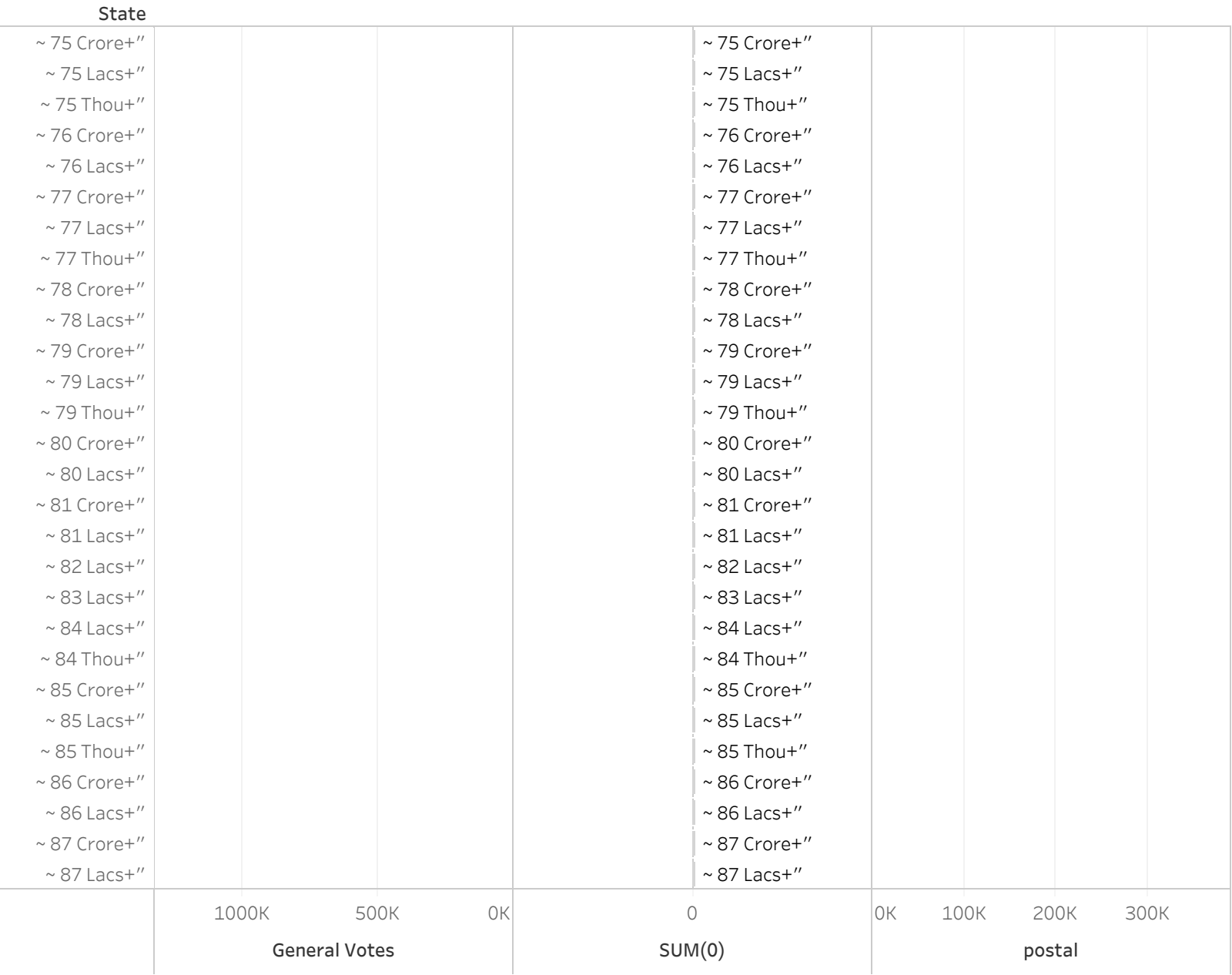
Sum of General Votes, SUM(0) and sum of postal for each State. For pane SUM(0): The marks are labeled by State.

State wise General Votes and Postal Votes



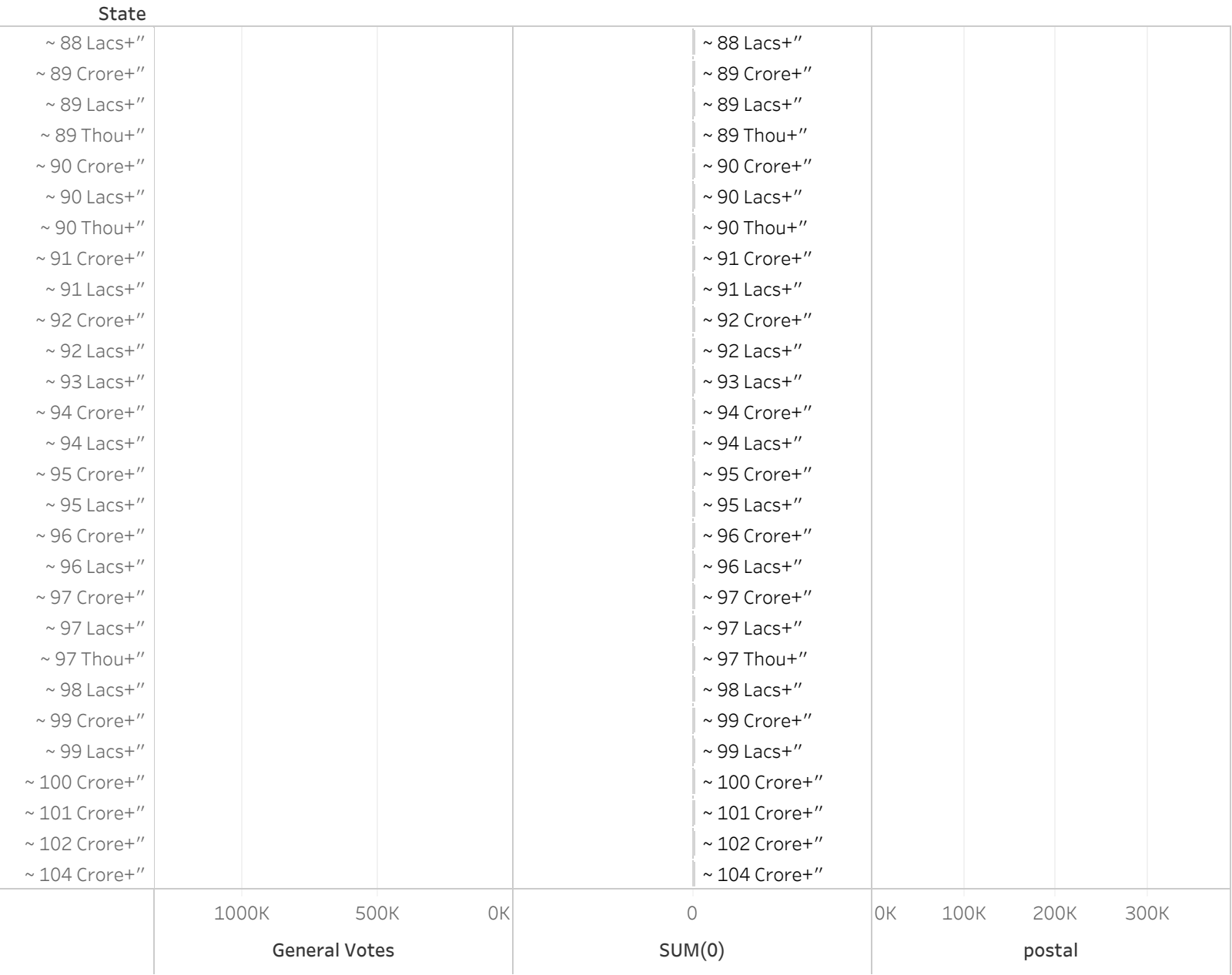
Sum of General Votes, SUM(0) and sum of postal for each State. For pane SUM(0): The marks are labeled by State.

State wise General Votes and Postal Votes



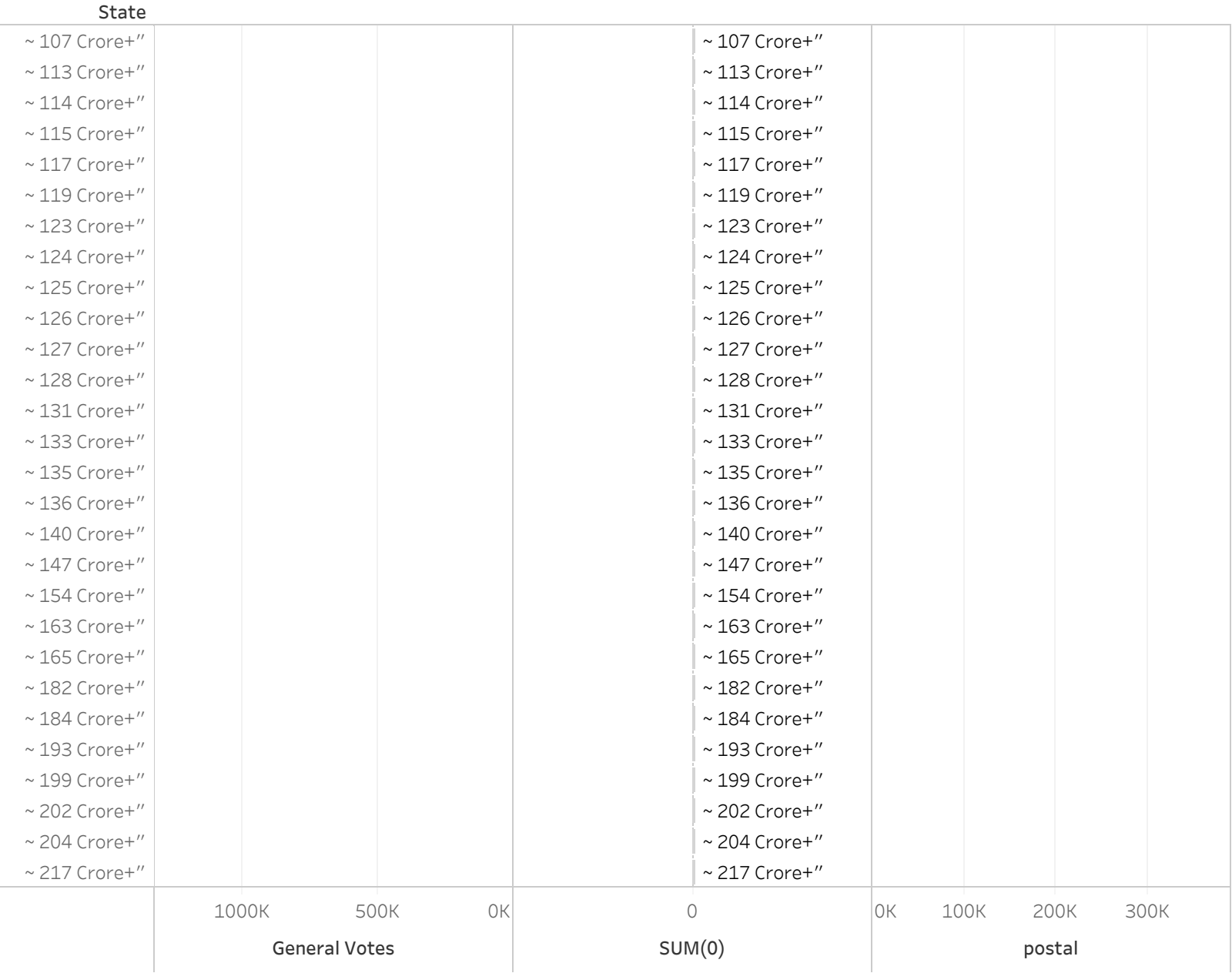
Sum of General Votes, SUM(0) and sum of postal for each State. For pane SUM(0): The marks are labeled by State.

State wise General Votes and Postal Votes



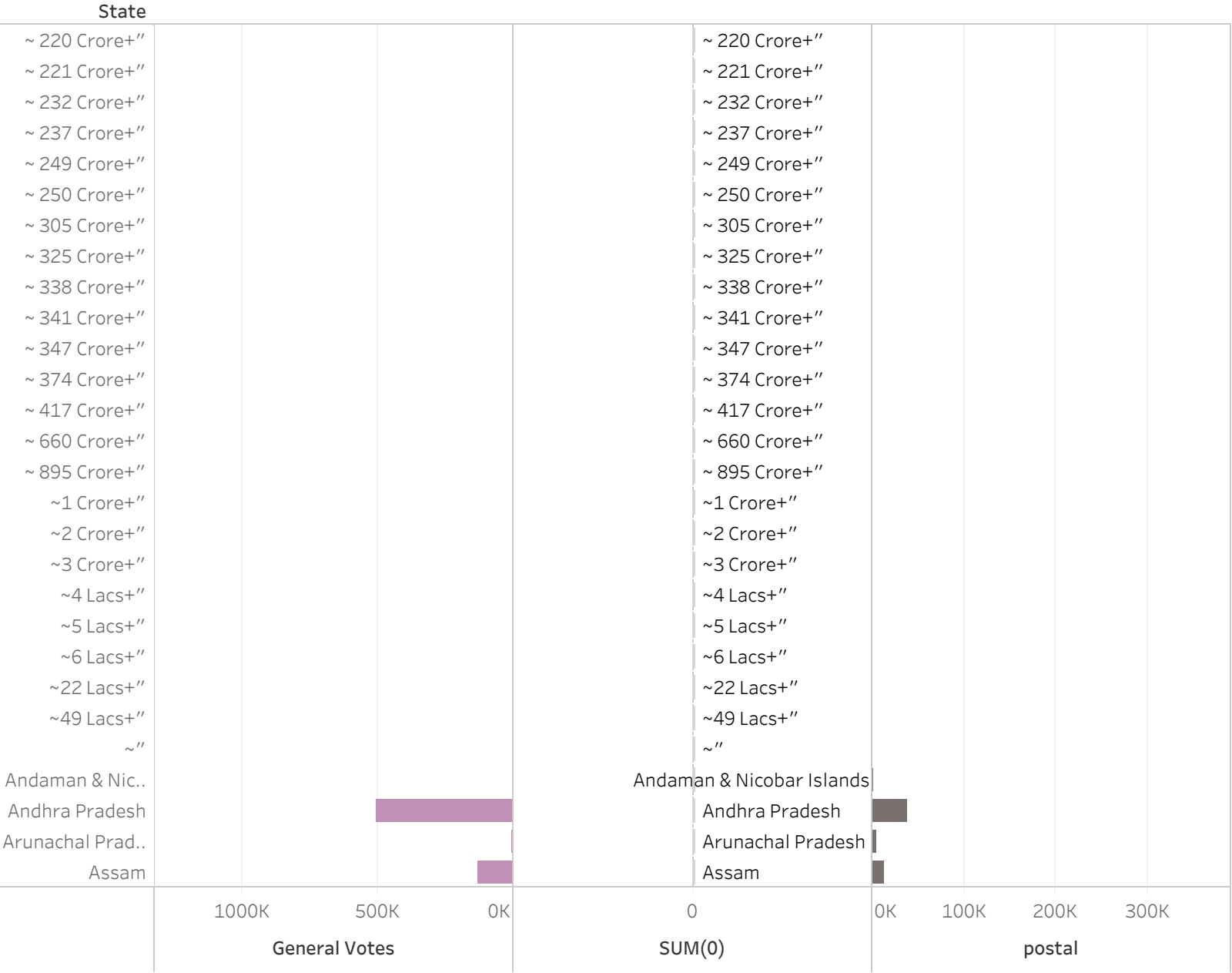
Sum of General Votes, SUM(0) and sum of postal for each State. For pane SUM(0): The marks are labeled by State.

State wise General Votes and Postal Votes



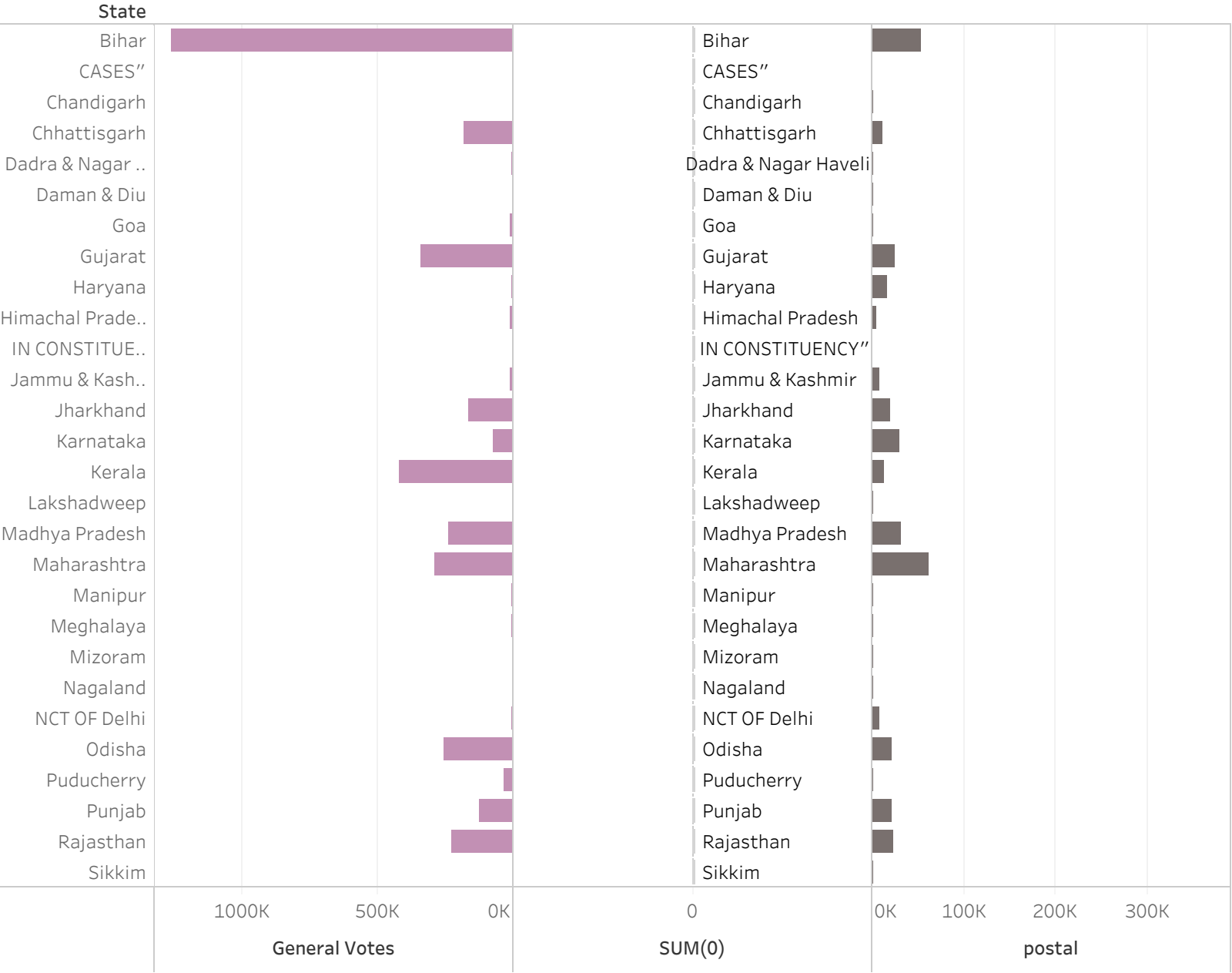
Sum of General Votes, SUM(0) and sum of postal for each State. For pane SUM(0): The marks are labeled by State.

State wise General Votes and Postal Votes



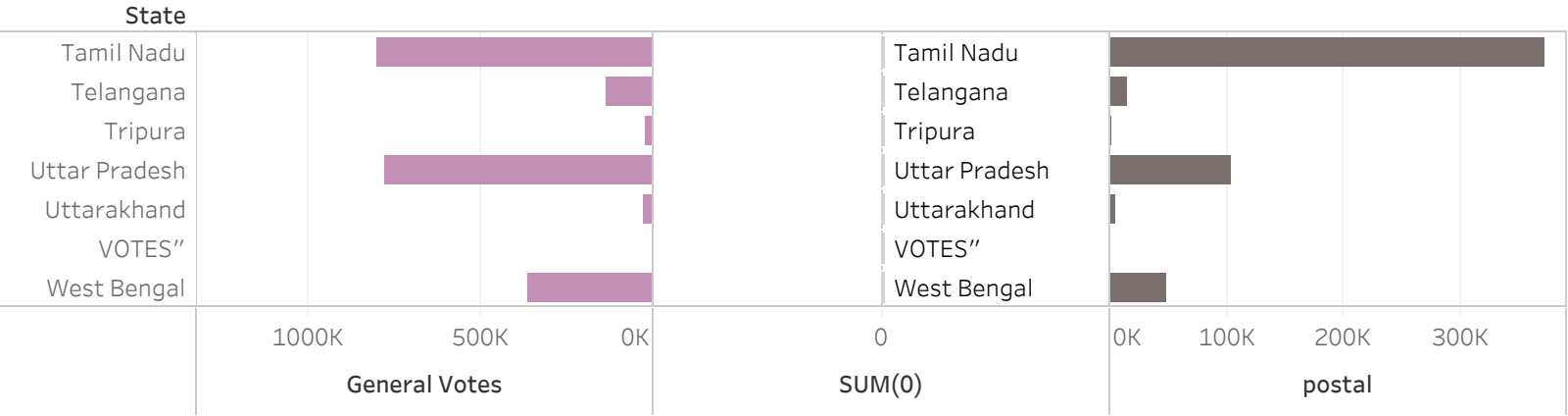
Sum of General Votes, SUM(0) and sum of postal for each State. For pane SUM(0): The marks are labeled by State.

State wise General Votes and Postal Votes



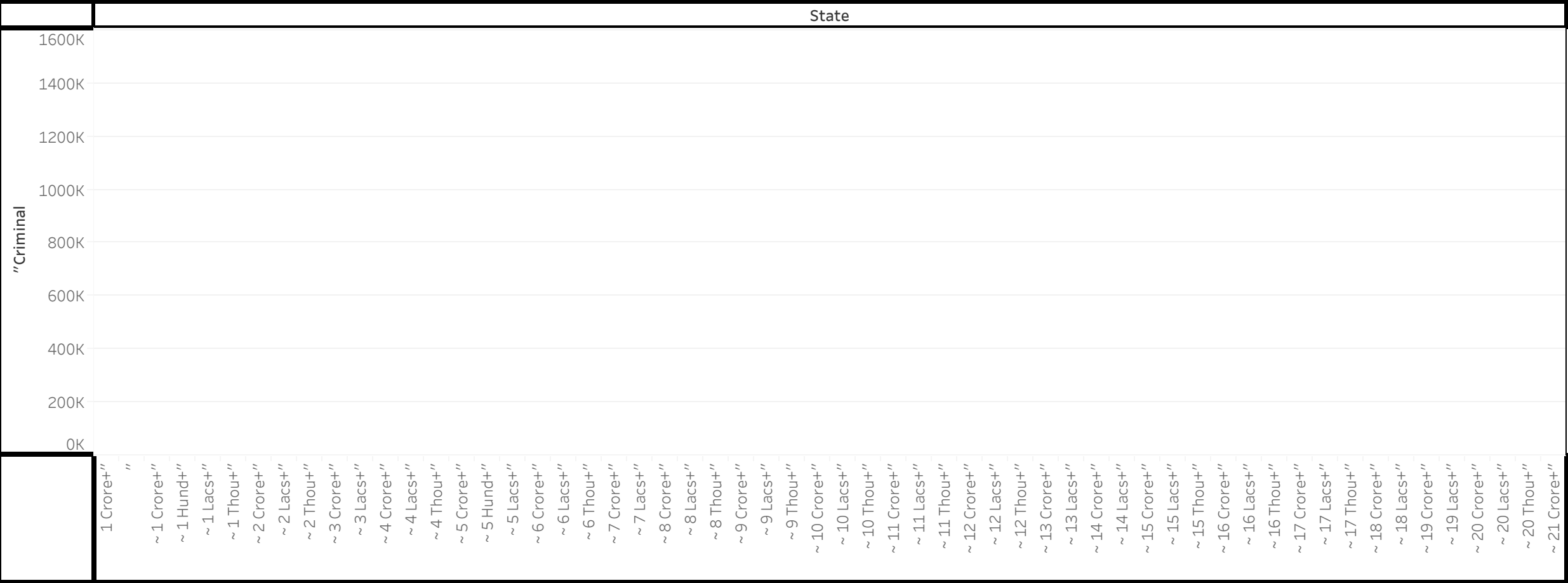
Sum of General Votes, SUM(0) and sum of postal for each State. For pane SUM(0): The marks are labeled by State.

State wise General Votes and Postal Votes



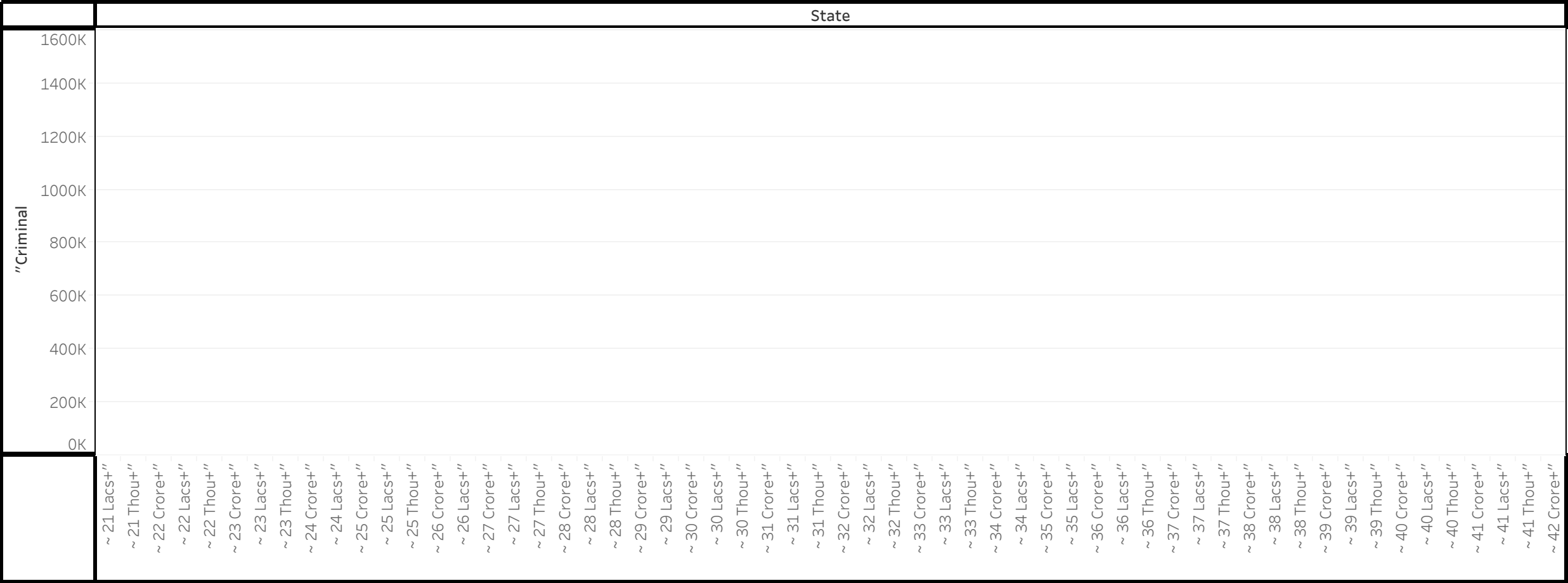
Sum of General Votes, SUM(0) and sum of postal for each State. For pane SUM(0): The marks are labeled by State.

State Wise Criminal Case



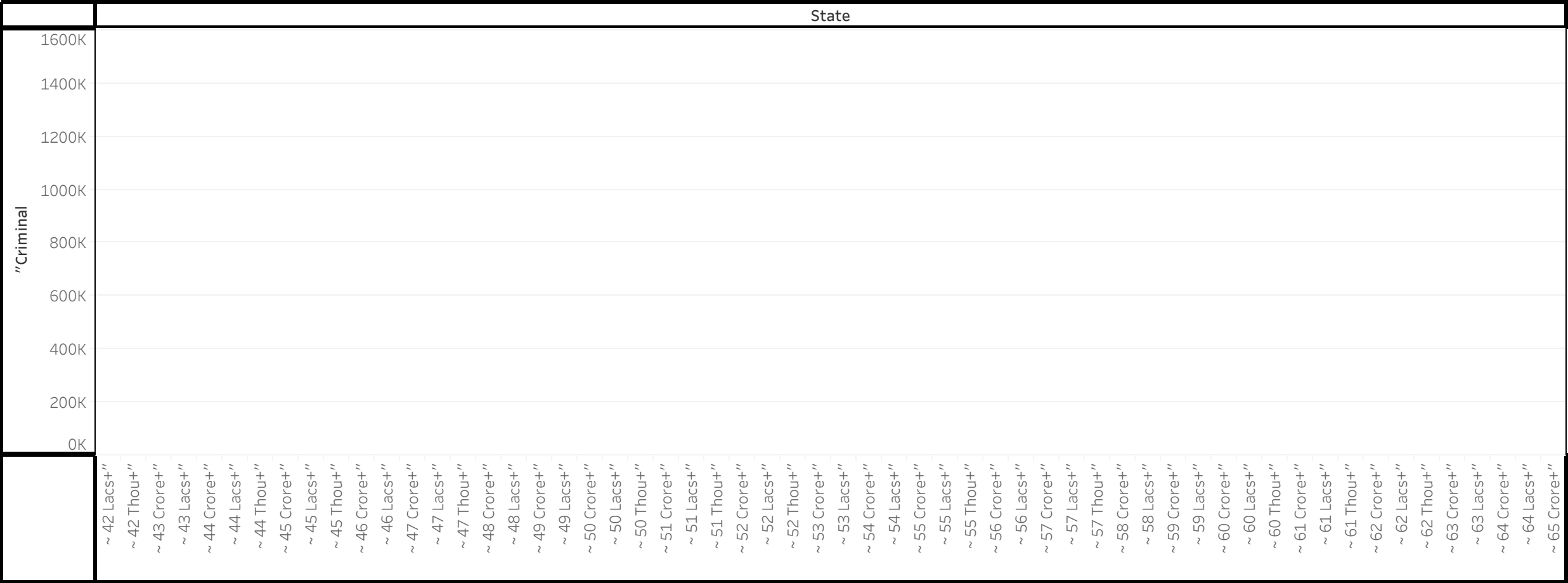
Sum of "Criminal for each State. The marks are labeled by State and sum of "Criminal.

State Wise Criminal Case



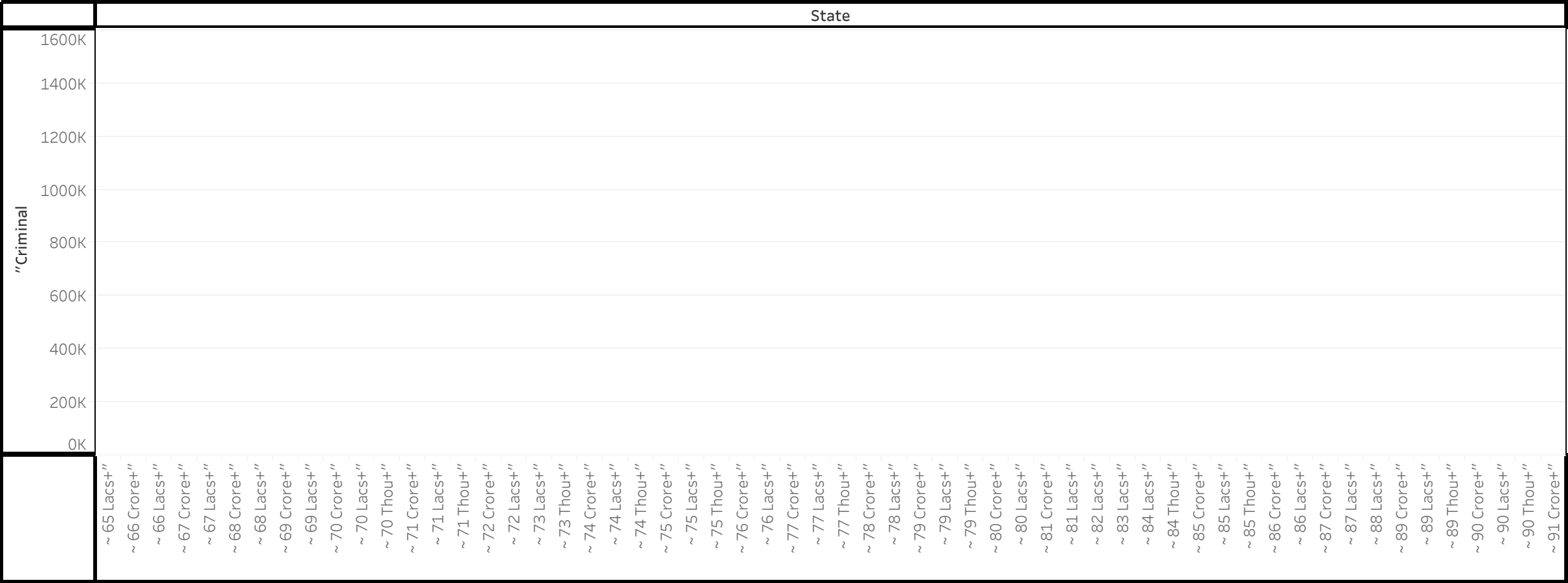
Sum of "Criminal for each State. The marks are labeled by State and sum of "Criminal.

State Wise Criminal Case



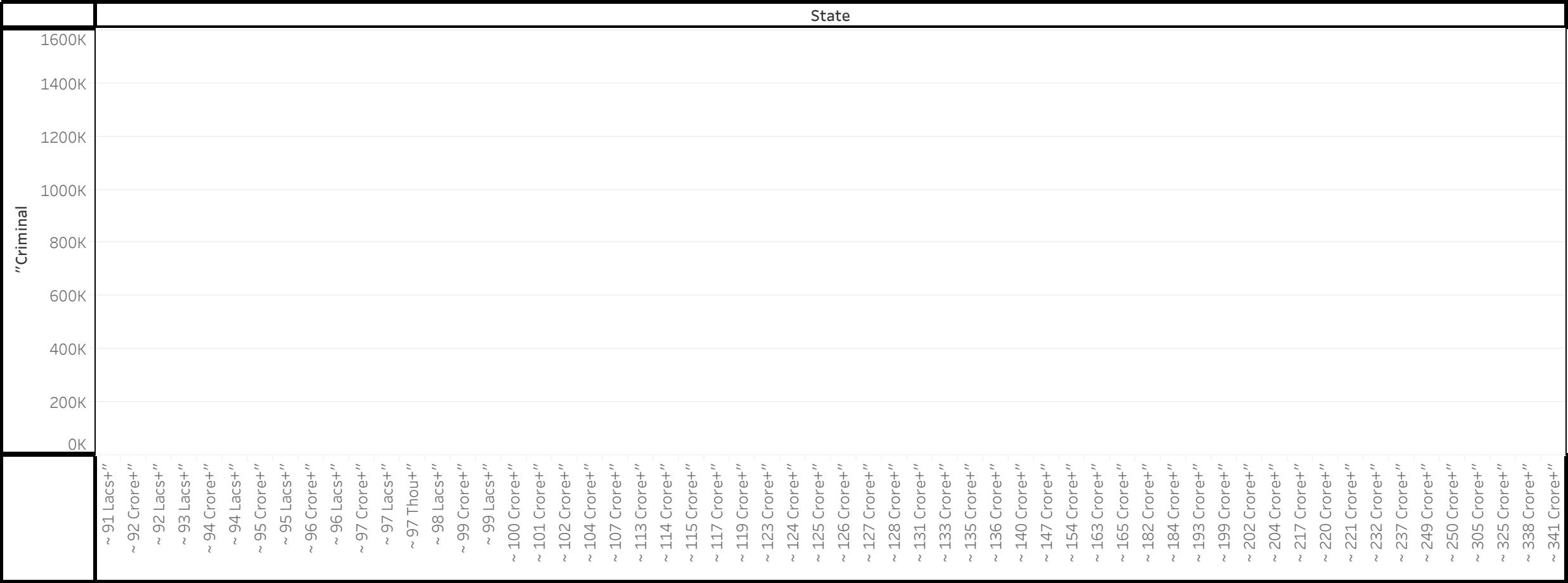
Sum of "Criminal for each State. The marks are labeled by State and sum of "Criminal.

State Wise Criminal Case



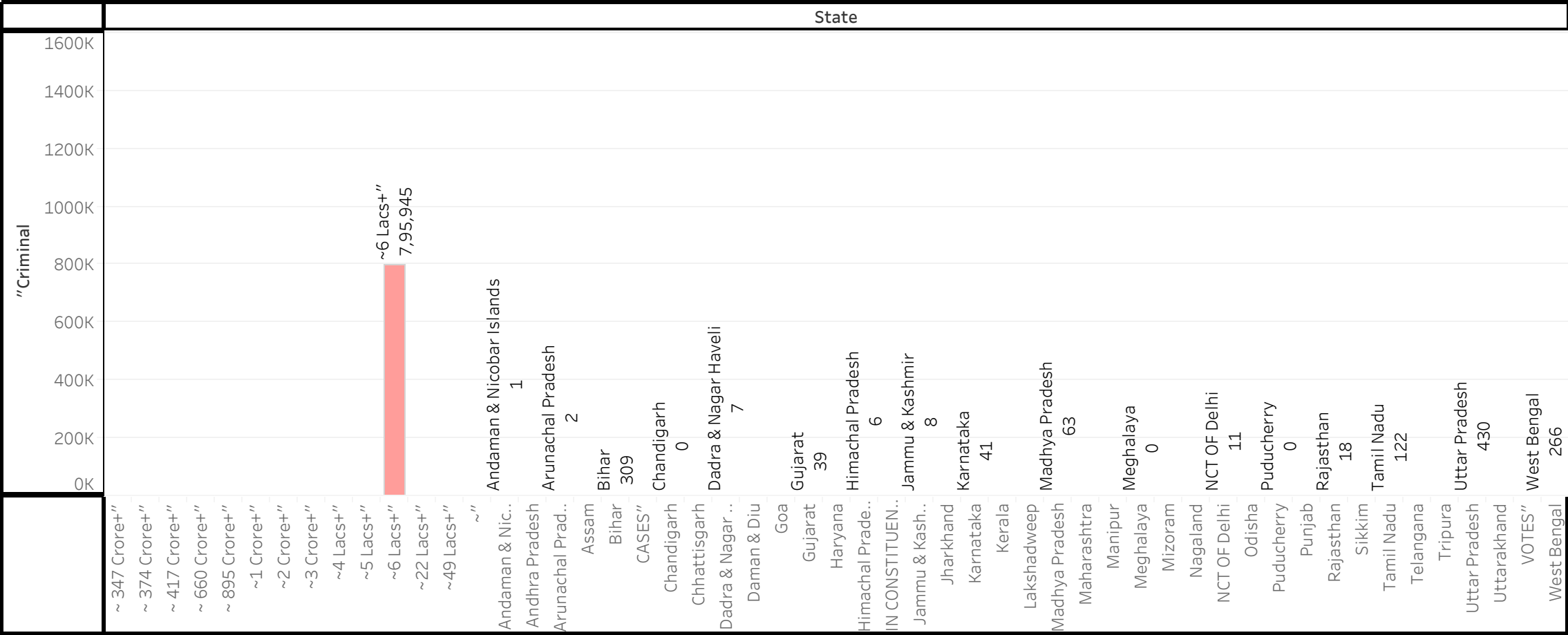
Sum of "Criminal for each State. The marks are labeled by State and sum of "Criminal.

State Wise Criminal Case



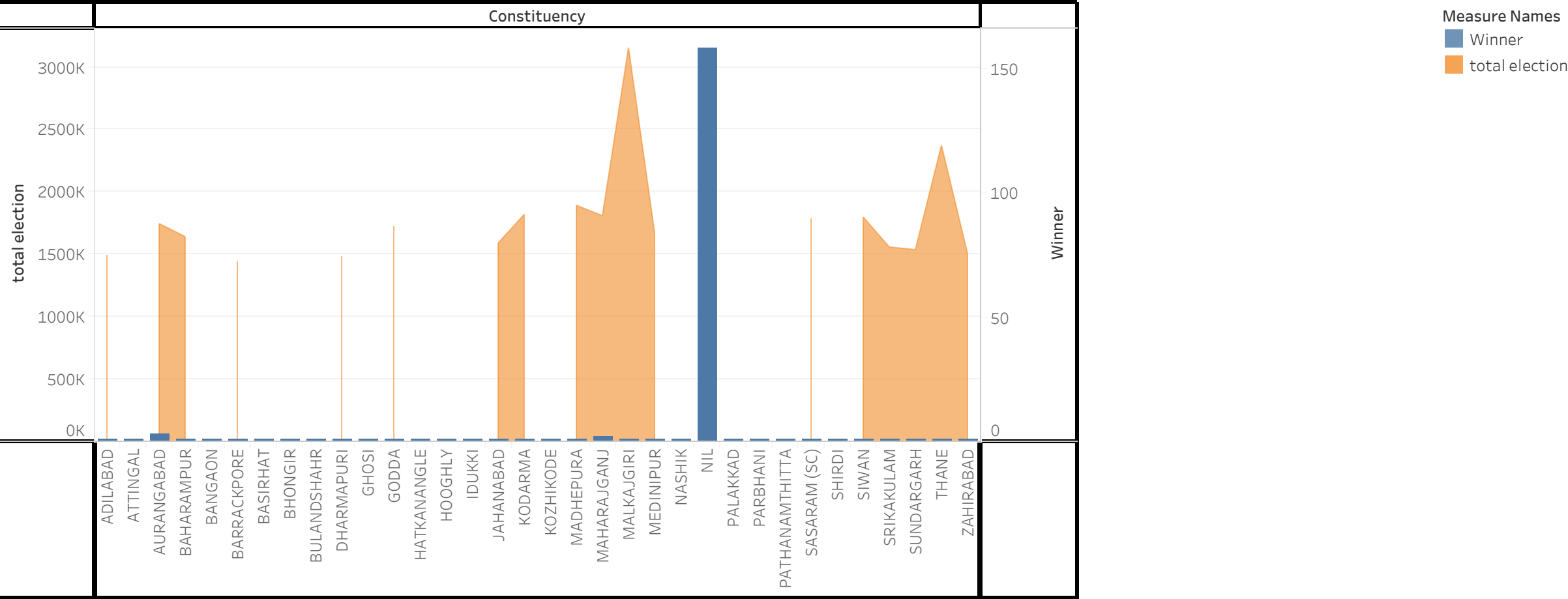
Sum of "Criminal" for each State. The marks are labeled by State and sum of "Criminal".

State Wise Criminal Case



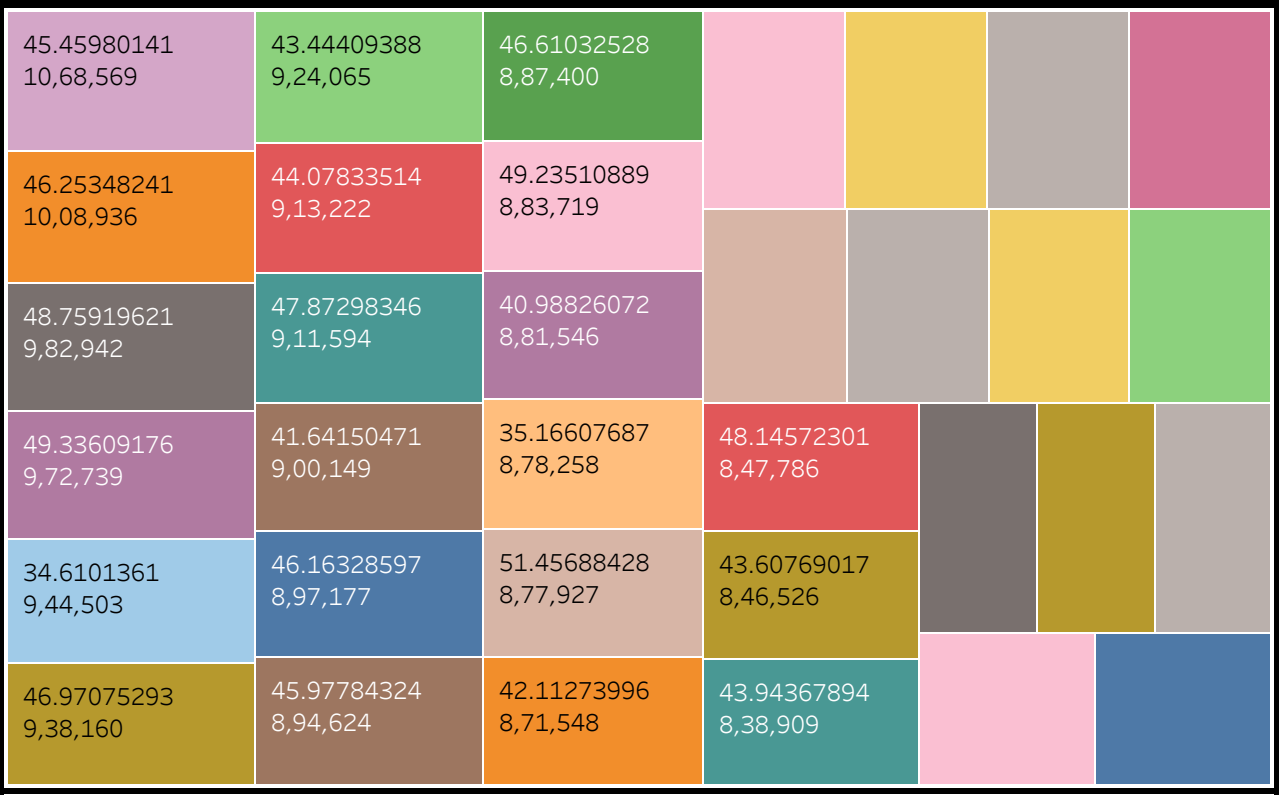
Sum of "Criminal for each State. The marks are labeled by State and sum of "Criminal.

Constituency Wise Winner and Total Winners



Total election and Winner for each Constituency. Color shows details about total election and Winner. The view is filtered on Constituency, which keeps 34 of 2,628 members.

Party Wise Winner



Party and sum of Winner. Color shows details about Party. Size shows sum of Winner. The marks are labeled by Party and sum of Winner. The view is filtered on Party, which keeps 34 of 2,431 members.

- Party
- 28.93743968
 - 34.6101361
 - 35.16607687
 - 35.67317292
 - 36.07583284
 - 36.49991314
 - 39.67831237
 - 39.91220833
 - 40.43575388
 - 40.98826072
 - 41.64150471
 - 41.91203838
 - 42.11273996
 - 43.44409388
 - 43.60769017
 - 43.77609496
 - 43.94367894
 - 44.07833514
 - 45.11652659
 - 45.41223028
 - 45.45980141
 - 45.97784324
 - 46.16328597
 - 46.25348241
 - 46.61032528
 - 46.97075293
 - 47.87298346
 - 48.14572301
 - 48.75919621
 - 48.97910202
 - 48.98764728
 - 49.23510889
 - 49.33609176

Winners by Educational and Category

catogery	education														
	Null	5th Pass	8th Pass	10th Pass	12th Pass	"Post Graduate	Doctorate	GENERAL	Graduate	Graduate Prof..	Illiterate	Literate	Not Available	Others	Post Graduate
Null	58,79,80,587														
26															
30								0							
31								0							
36															
38								0							
39															
41								0							
42								0							
44								0							
45								0							
46								0							
47								0							
48								0							
49								1							
50								0							
51								0							
52															
53								0							
54								1							
55								0							
56								0							
57								0							
58								0							
59								0							
60															
61								0							
62								0							
63								0							
64								0							
65															
66								0							
67								0							
68								1							
69								0							
70															
71								0							
72															
77															
GENERAL		2	8	34	47		17		103	70	0	1	0	14	94
SC		1	3	8	10	1	6		18	11	0	1	0	1	24
ST		1	1	2	10		0		11	14	0	0		2	14

Sum of Winner broken down by education vs. catogery.

Winners by Educational and Category

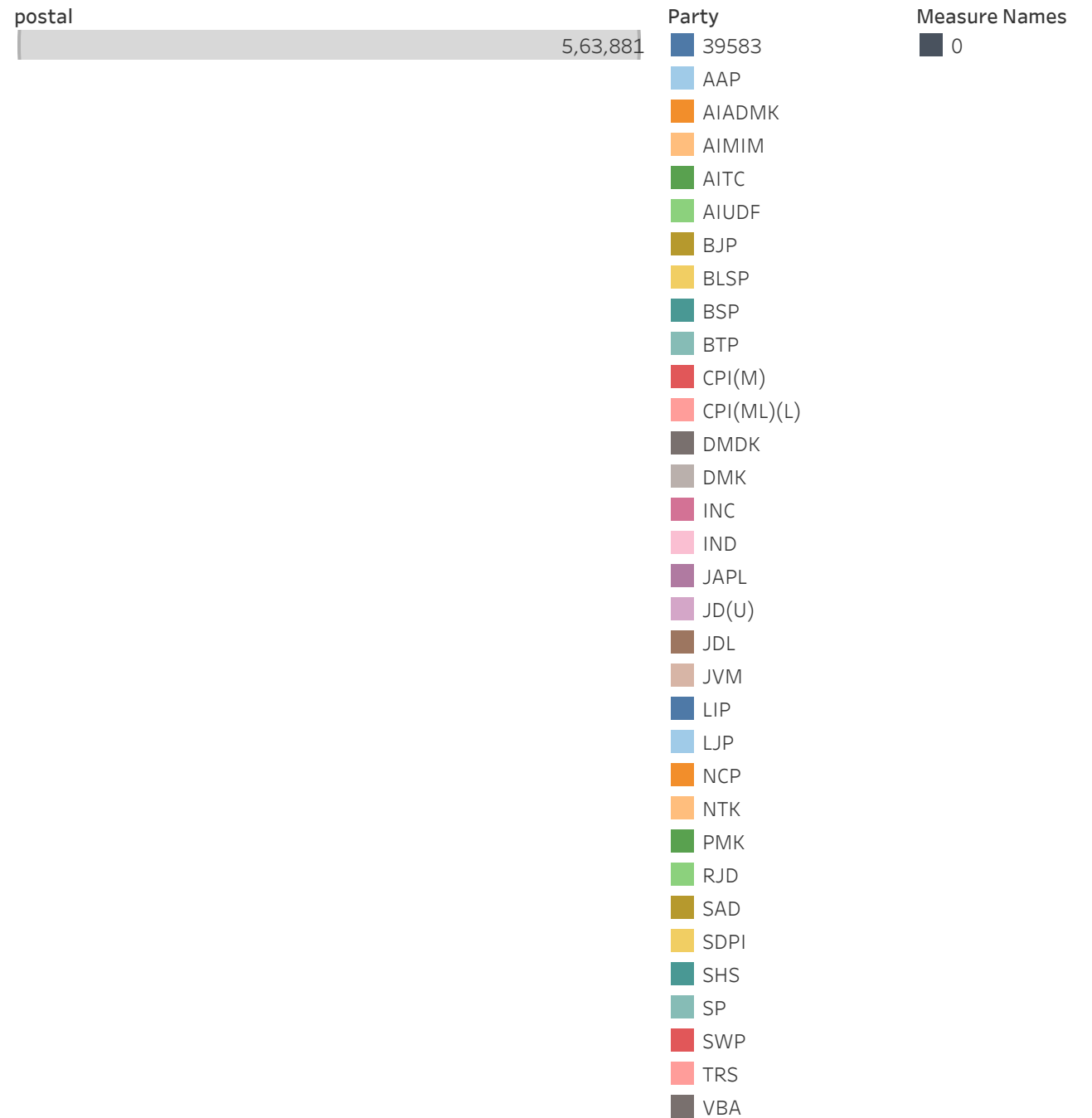
catogery	education	
	SC	ST
Null		
26		0
30		
31		
36		
38		
39		
41		
42	0	
44	0	
45		
46		
47		
48		0
49		
50		
51		
52		
53		
54	0	
55	0	
56	0	0
57		
58	0	
59	0	
60		0
61	0	
62	0	
63		
64		
65		
66		
67		
68		
69		
70		0
71		
72	0	
77		
GENERAL		
SC		
ST		

Sum of Winner broken down by education vs. catogery.

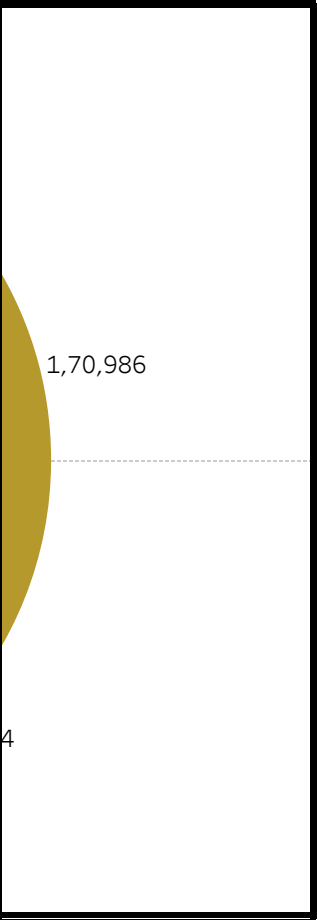
A donut chart illustrating the distribution of 150,000 votes among 18 candidates. The chart is divided into 18 segments of varying sizes and colors. The largest segment, representing 37,187 votes (24.8%), is colored olive green. The second largest segment is 29,776 votes (19.8%) in light pink. The third largest is 15,270 votes (10.2%) in magenta. The fourth largest is 17,216 votes (11.5%) in dark green. Other segments include 3,600 (2.4%), 27,867 (18.6%), 7,706 (5.1%), 496 (0.3%), 8,564 (5.7%), 11,442 (7.6%), 11,665 (7.8%), 9,687 (6.5%), 6,771 (4.5%), and 8,852 (5.9%).

Candidate	Votes	Percentage
1	37,187	24.8%
2	29,776	19.8%
3	15,270	10.2%
4	17,216	11.5%
5	3,600	2.4%
6	27,867	18.6%
7	7,706	5.1%
8	496	0.3%
9	8,564	5.7%
10	11,442	7.6%
11	11,665	7.8%
12	9,687	6.5%
13	6,771	4.5%
14	8,852	5.9%

Sum of 0 and 0. For pane Sum of 0: Color shows details about Party. Size shows sum of postal. The marks are labeled by sum of postal. For pane Sum of 0: Color shows details about 0. The view is filtered on Party, which keeps 34 of 2,431 members.



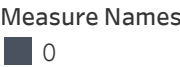
Party Wise Postal Votes



Sum of 0 and 0. For pane Sum of 0: Color shows details about Party. Size shows sum of postal.
The marks are labeled by sum of postal. For pane Sum of 0: Color shows details about 0. The view
is filtered on Party, which keeps 34 of 2,431 members.



- Party
- 39583
 - AAP
 - AIADMK
 - AIMIM
 - AITC
 - AIUDF
 - BJP
 - BLSP
 - BSP
 - BTP
 - CPI(M)
 - CPI(ML)(L)
 - DMDK
 - DMK
 - INC
 - IND
 - JAPL
 - JD(U)
 - JDL
 - JVM
 - LIP
 - LJP
 - NCP
 - NTK
 - PMK
 - RJD
 - SAD
 - SDPI
 - SHS
 - SP
 - SWP
 - TRS
 - VBA



TOTAL WINNER

58,79,81,119

Total Criminal Case

7,98,709

Total Number Of Votes

62,59,616

Measure Names

- Winner
- total election


Party

- 28.93743968
- 34.6101361
- 35.16607687
- 35.67317292
- 36.07583284
- 36.49991314
- 39.67831237
- 39.91220833
- 40.43575388
- 40.98826072
- 41.64150471
- 41.91203838
- 42.11273996
- 43.44409388
- 43.60769017
- 43.77609496
- 43.94367894
- 44.07833514
- 45.11652659
- 45.41223028
- 45.45980141
- 45.97784324
- 46.16328597
- 46.25348241
- 46.61032528
- 46.97075293
- 47.87298346
- 48.14572301
- 48.75919621
- 48.97910202
- 48.98764728

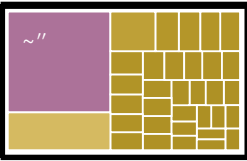
postal

5,63,881

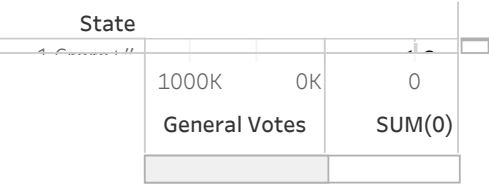
Educational and Gender wise General votes



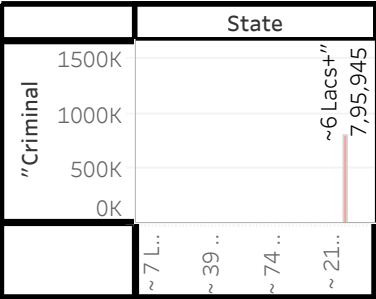
State Wise Winner



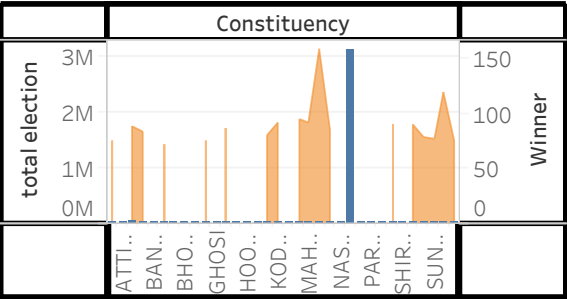
State wise General Votes and Postal Votes




State Wise Criminal Case



Constituency Wise Winner and Total Winners



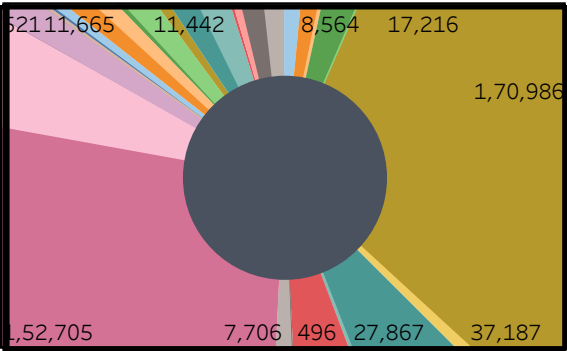
Party Wise Winner



Winners by Educational and Category

catogery	education	
	Null	5
Null	58,79,80,587	
26		
30		
31		

Party Wise Postal Votes



Story 1

Total Criminal	Total Number of Votes	Educational and Gender Wise General Votes	State Wise Winner	State Wise General Votes and Postal Votes	State Wise Criminal Case	Constituency Wise Winner and Total Wi..
----------------	-----------------------	--	-------------------	--	-----------------------------	---



58,79,81,119

Story 1

Total Criminal	Total Number of Votes	Educational and Gender Wise General Votes	State Wise Winner	State Wise General Votes and Postal Votes	State Wise Criminal Case	Constituency Wise Winner and Total Wi..
----------------	-----------------------	--	-------------------	--	-----------------------------	---



7,98,709

Story 1

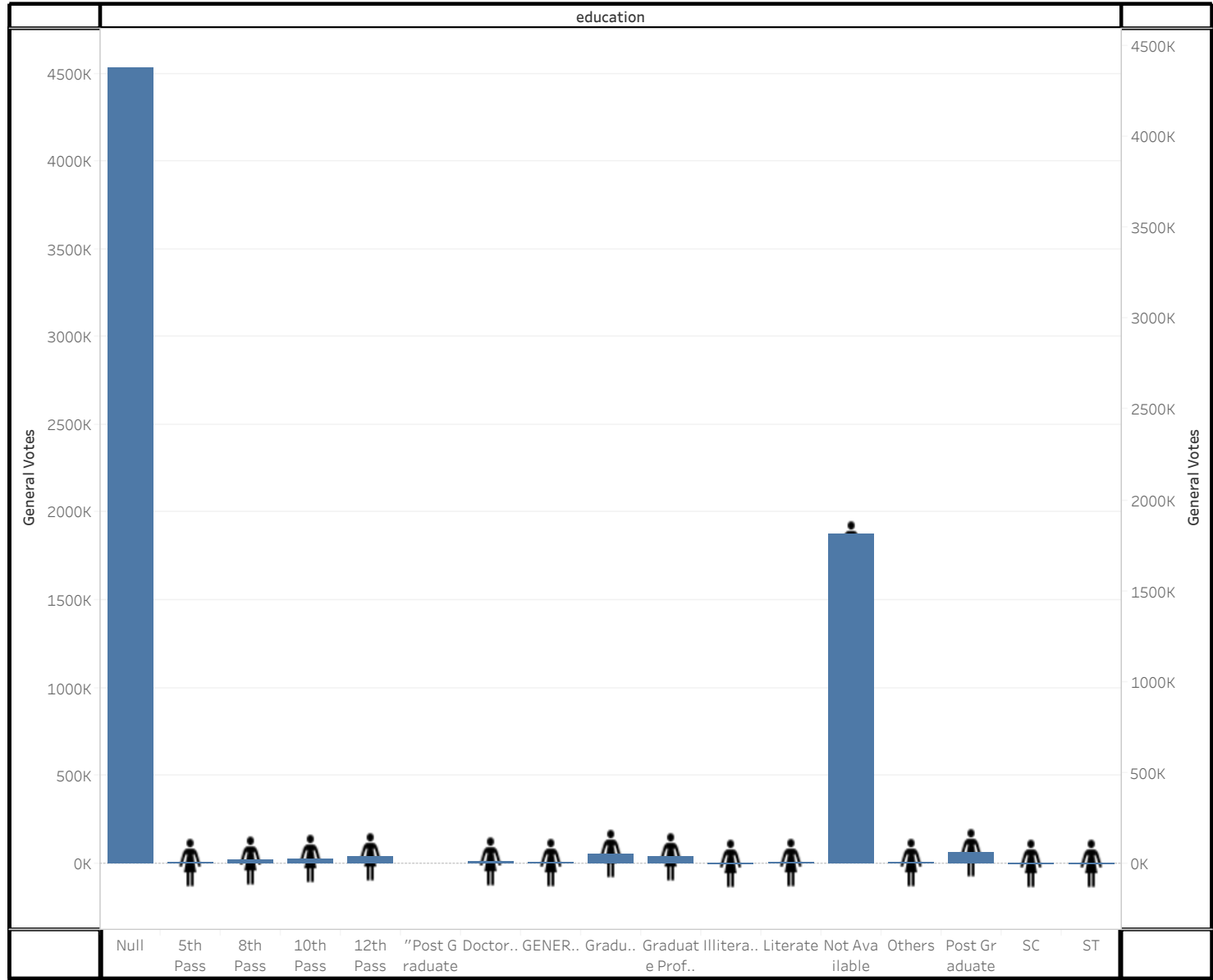
Total Criminal	Total Number of Votes	Educational and Gender Wise General Votes	State Wise Winner	State Wise General Votes and Postal Votes	State Wise Criminal Case	Constituency Wise Winner and Total Wi..
----------------	-----------------------	--	-------------------	--	-----------------------------	---



62,59,616

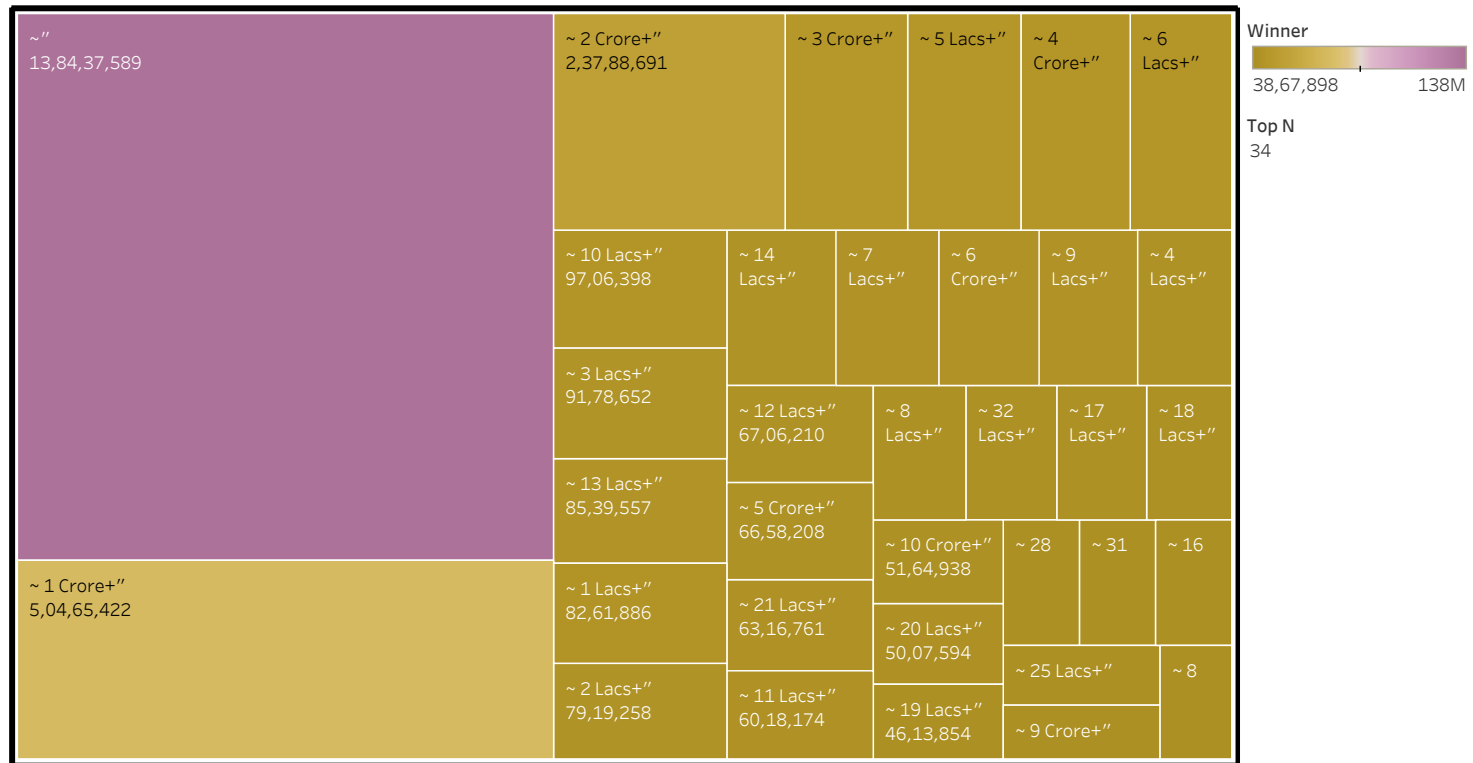
Story 1

Total Criminal	Total Number of Votes	Educational and Gender Wise General Votes	State Wise Winner	State Wise General Votes and Postal Votes	State Wise Criminal Case	Constituency Wise Winner and Total Winner
----------------	-----------------------	--	-------------------	--	-----------------------------	---



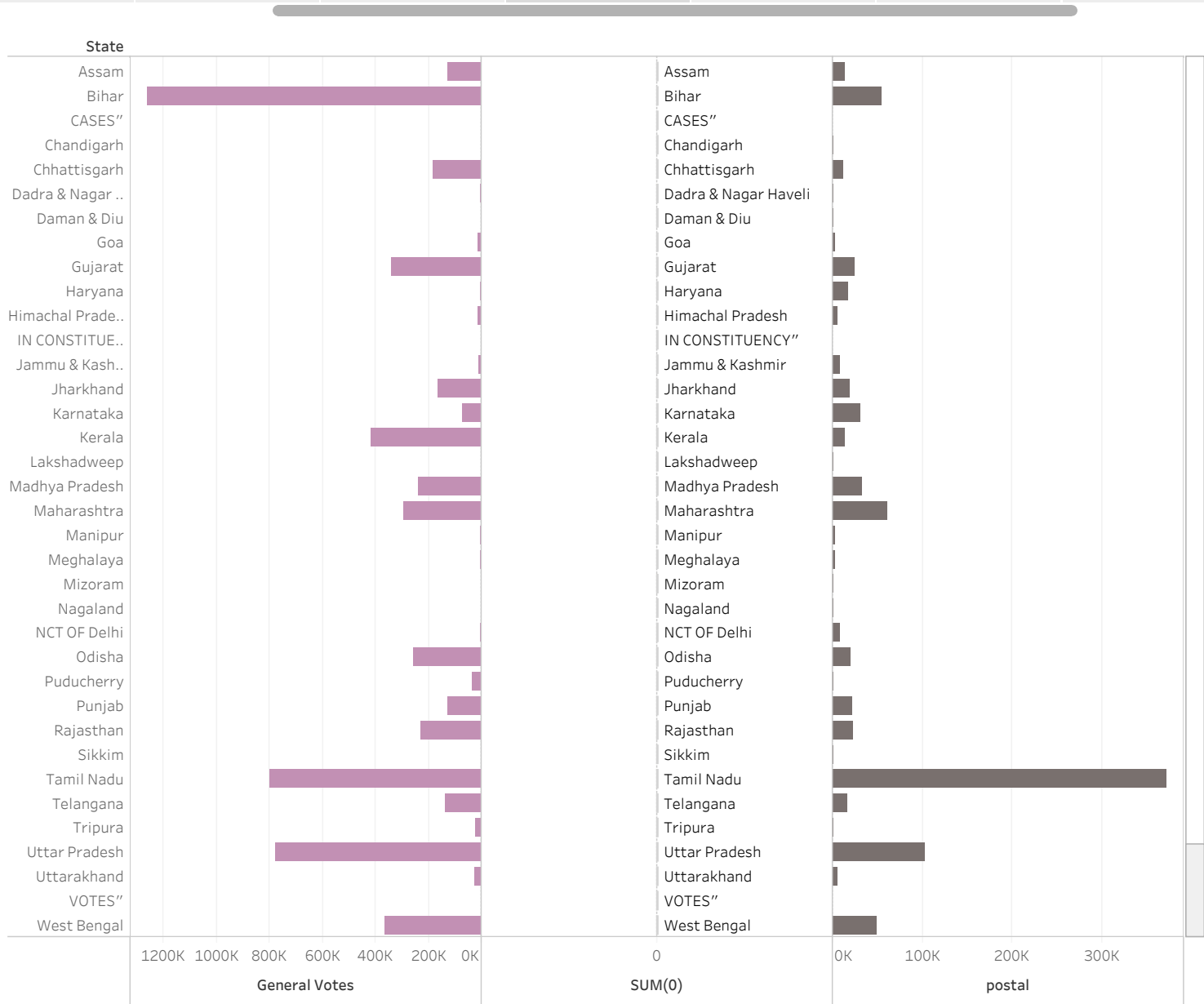
Story 1

Total Number of Votes	Educational and Gender Wise General Votes	State Wise Winner	State Wise General Votes and Postal Votes	State Wise Criminal Case	Constituency Wise Winner and Total Winner	Party Wise Winner
-----------------------	---	-------------------	---	--------------------------	---	-------------------



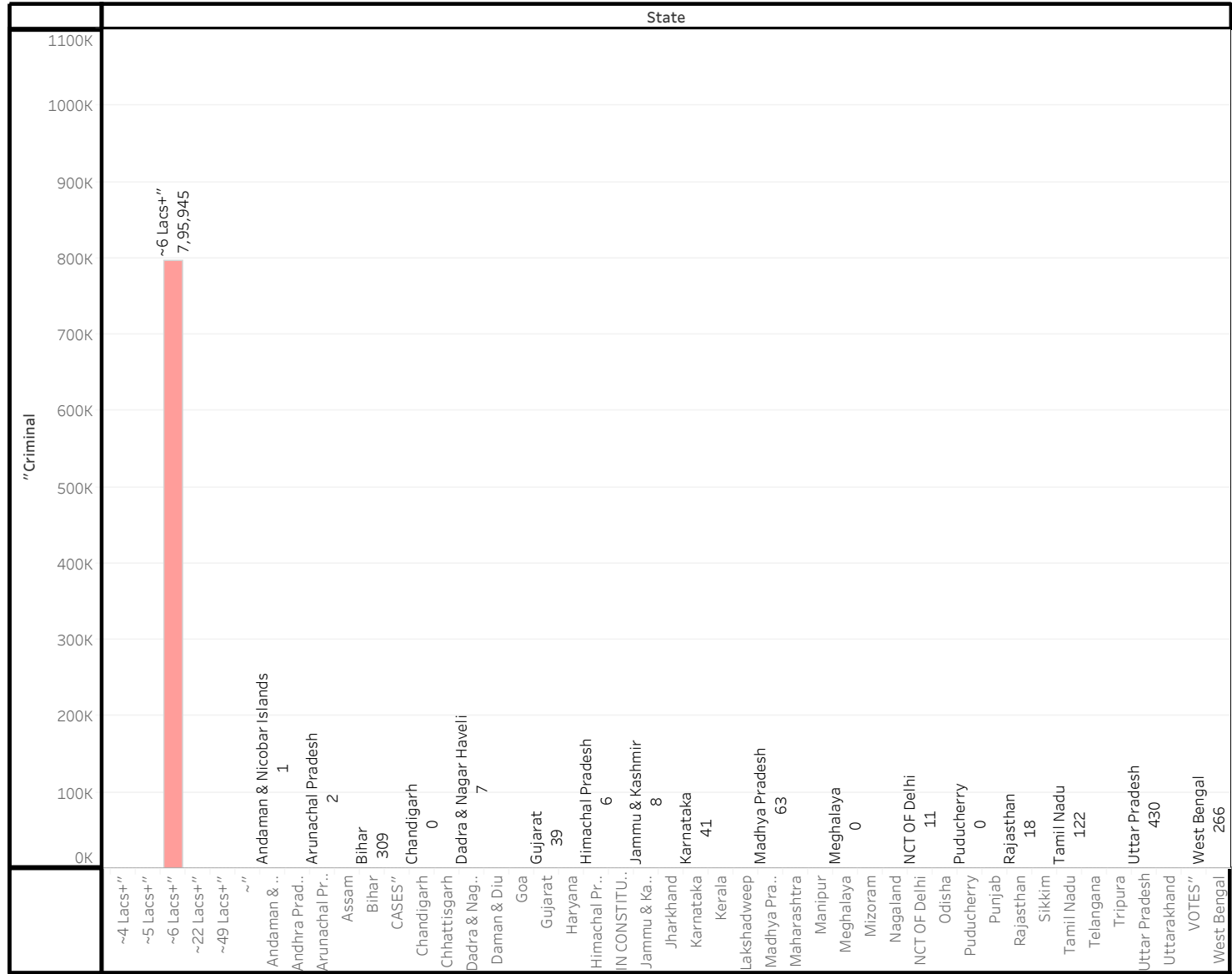
Story 1

Educational and Gender Wise General Votes	State Wise Winner	State Wise General Votes and Postal Votes	State Wise Criminal Case	Constituency Wise Winner and Total Winner	Party Wise Winner	Winners by Educational and Category
---	-------------------	---	--------------------------	---	-------------------	-------------------------------------



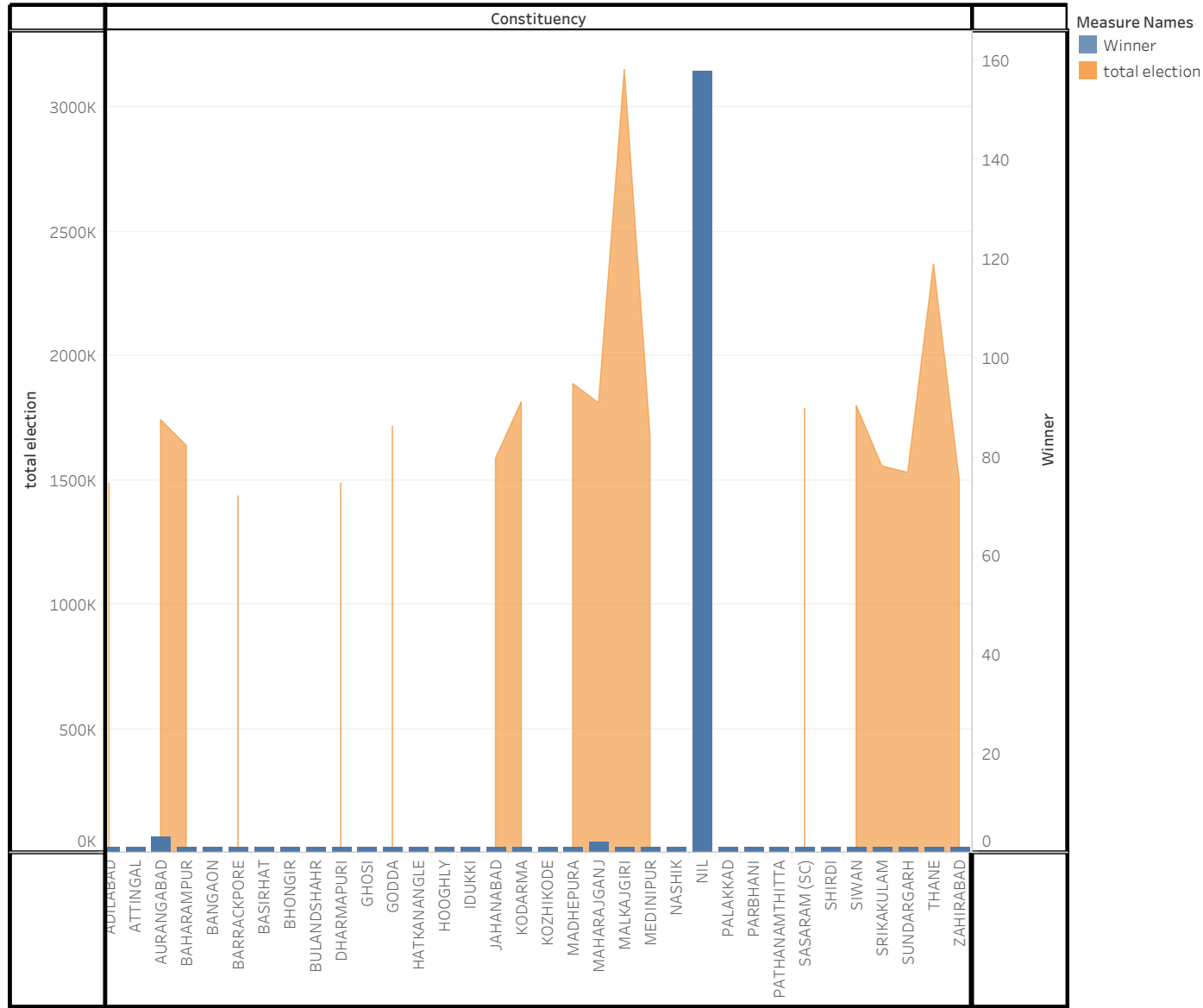
Story 1

State Wise Winner	State Wise General Votes and Postal Votes	State Wise Criminal Case	Constituency Wise Winner and Total Winner	Party Wise Winner	Winners by Educational and Category	Party Wise Postal Votes
-------------------	---	--------------------------	---	-------------------	-------------------------------------	-------------------------



Story 1

State Wise Winner	State Wise General Votes and Postal Votes	State Wise Criminal Case	Constituency Wise Winner and Total Winner	Party Wise Winner	Winners by Educational and Category	Party Wise Postal Votes
-------------------	---	--------------------------	---	-------------------	-------------------------------------	-------------------------



Story 1

State Wise Winner	State Wise General Votes and Postal Votes	State Wise Criminal Case	Constituency Wise Winner and Total Winner	Party Wise Winner	Winners by Educational and Category	Party Wise Postal Votes
-------------------	---	--------------------------	---	-------------------	-------------------------------------	-------------------------

[illegible]

Story 1

State Wise Winner	State Wise General Votes and Postal Votes	State Wise Criminal Case	Constituency Wise Winner and Total Winner	Party Wise Winner	Winners by Educational and Category	Party Wise Postal Votes
-------------------	---	--------------------------	---	-------------------	-------------------------------------	-------------------------

