

HR ANALYSIS DASHBOARD

Count Of Employee

1413

Attrition Count

229

Avg Age

37


Avg Salary

6.5K

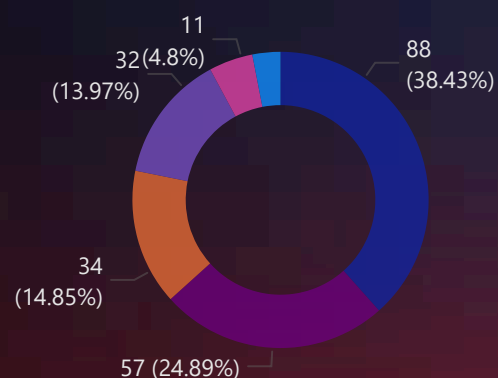
Avg Year

7.0

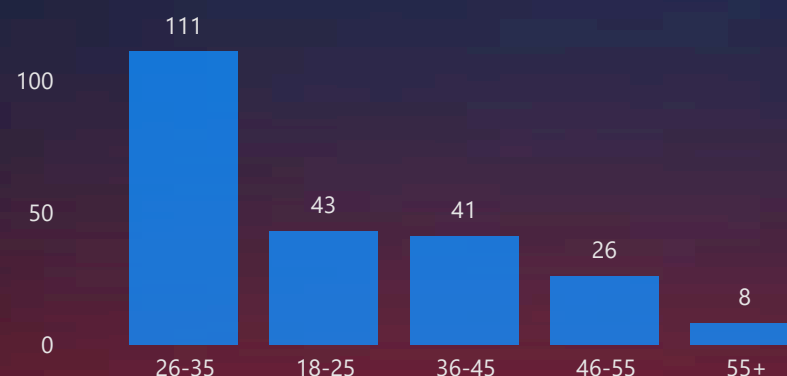
Attrition By Age



Attrition By Education



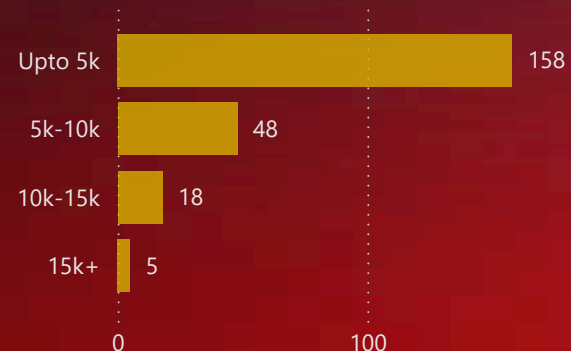
Attrition By Age



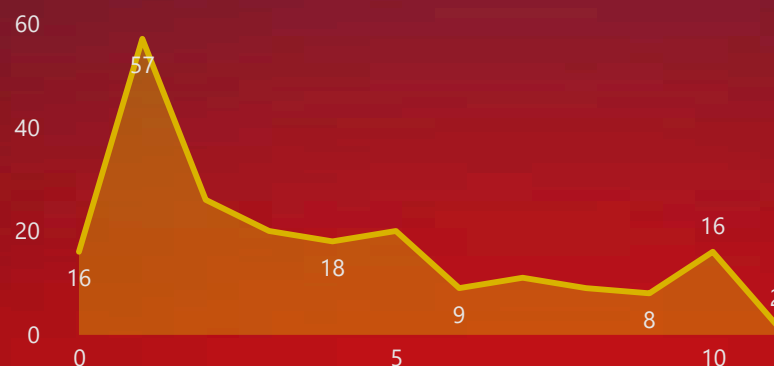
Job Satisfaction

JobRole	1	2	3	4	Total
Sales Representative	7	10	9	7	33
Sales Executive	16	9	18	12	55
Research Scientist	11	10	14	9	44
Research Director		1	1		2
Manufacturing Director	2	2	3	2	9
Manager	1	2	1	1	5
Laboratory Technician	18	8	21	13	60
Human Resources	5	2	3	2	12
Healthcare Representative	2	2	1	4	9
Total	62	46	71	50	229

Attrition At Salary Slab



Attrition At Years At Company



Attrition At Job Rate

