



AIRLINE PASSENGER SATISFACTION

129880

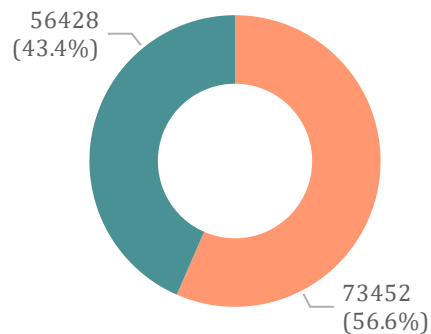
Number of Participants

39.43

Average Age of Participants

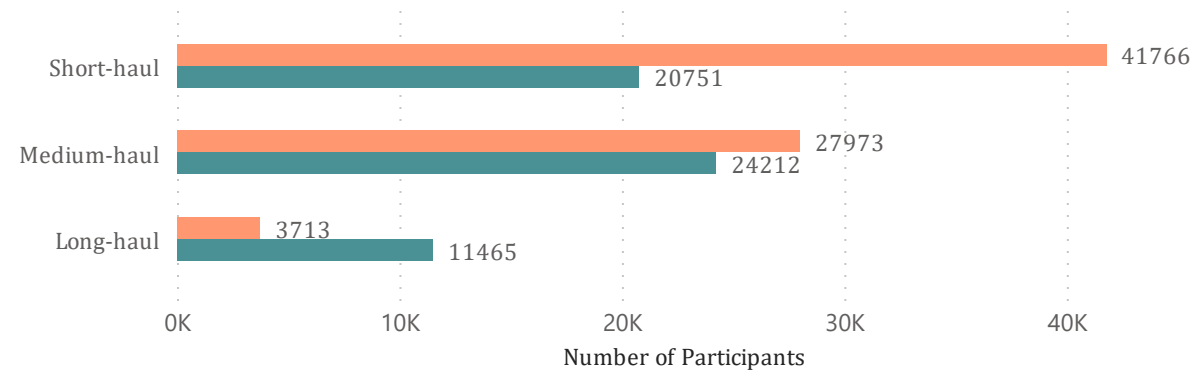
Overall Satisfaction

● Neutral or Dissatisfied ● Satisfied



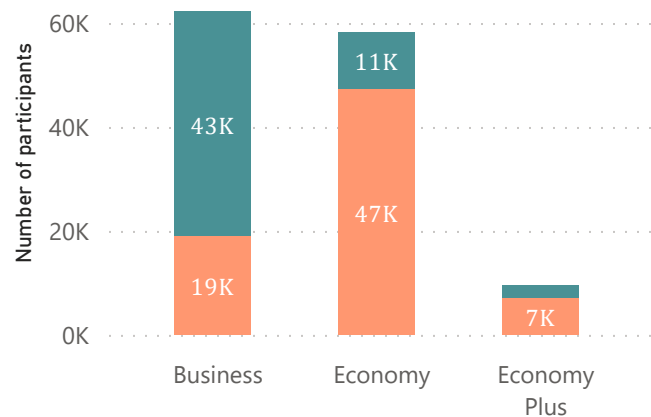
Satisfaction by Type of Flight

● Neutral or Dissatisfied ● Satisfied



Satisfaction by Class

● Neutral or Dissatisfied ● Satisfied



Average Score of Categories by Class

◆ Check-in Service ◆ Cleanliness ◆ Food and Drink ◆ In-flight Service

