

# Results

## Descriptives

Descriptives		
	nominal	ordinal
N	10	10
Missing	0	0

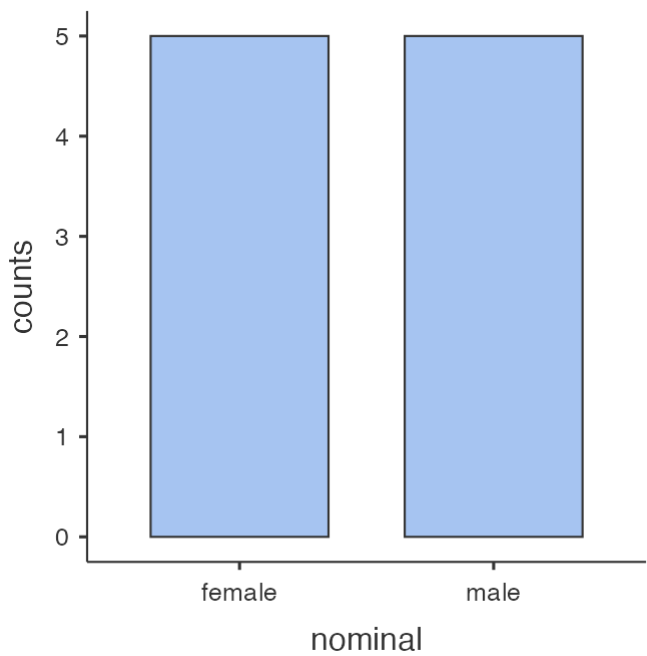
## Frequencies

Frequencies of nominal			
nominal	Counts	% of Total	Cumulative %
female	5	50.0 %	50.0 %
male	5	50.0 %	100.0 %

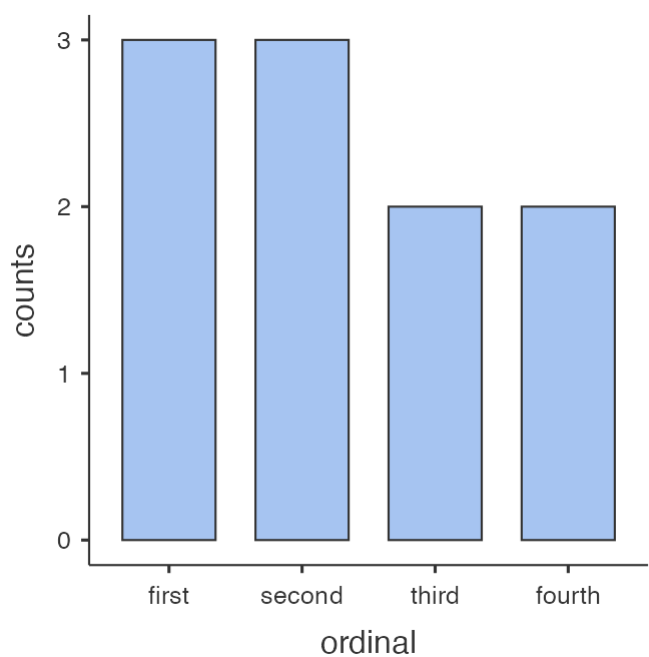
Frequencies of ordinal			
ordinal	Counts	% of Total	Cumulative %
first	3	30.0 %	30.0 %
second	3	30.0 %	60.0 %
third	2	20.0 %	80.0 %
fourth	2	20.0 %	100.0 %

## Plots

nominal



ordinal

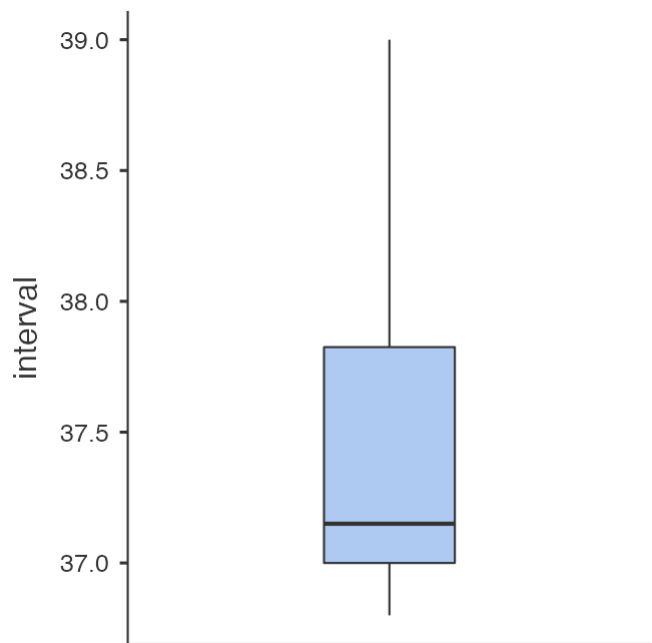
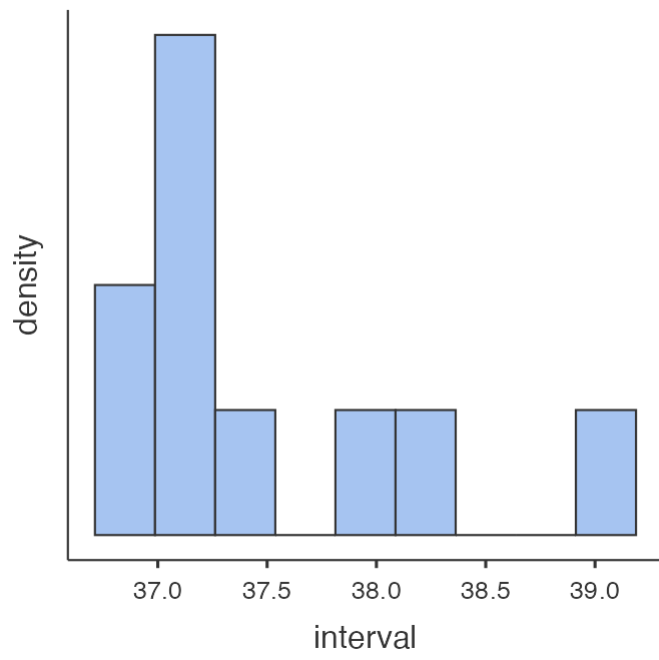


## Descriptives

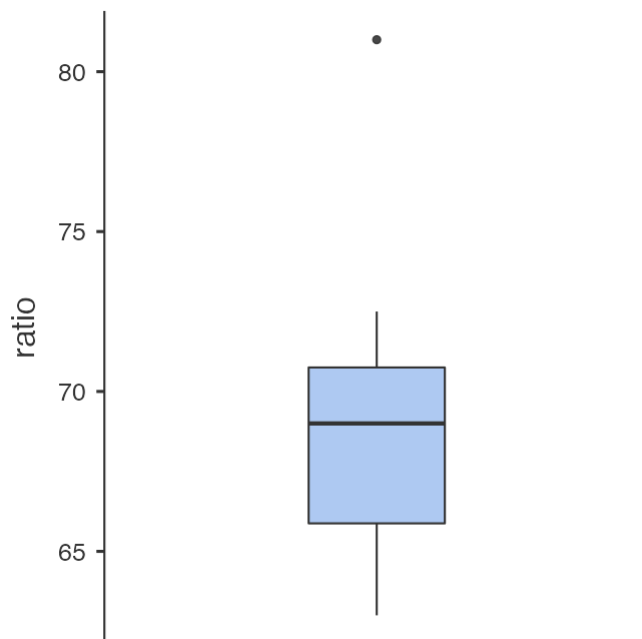
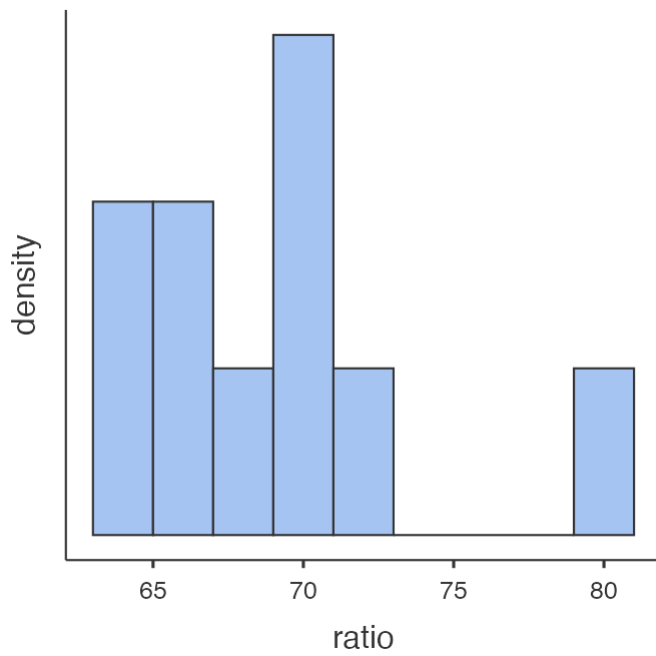
Descriptives		
	interval	ratio
N	10	10
Missing	0	0
Mean	37.4	69.2
Median	37.2	69.0
Standard deviation	0.704	5.15
IQR	0.825	4.88
Range	2.20	18.0
Minimum	36.8	63.0
Maximum	39.0	81.0
Skewness	1.44	1.27
Std. error skewness	0.687	0.687
Kurtosis	1.48	2.47
Std. error kurtosis	1.33	1.33

## Plots

interval



ratio



## References

- [1] The jamovi project (2022). *jamovi*. (Version 2.3) [Computer Software]. Retrieved from <https://www.jamovi.org>.
- [2] R Core Team (2021). *R: A Language and environment for statistical computing*. (Version 4.1) [Computer software]. Retrieved from <https://cran.r-project.org>. (R packages retrieved from MRAN snapshot 2022-01-01).