

HR ANALYTICS DASHBOARD

Employee Count

616.0

Attrition count

94

Attrition Rate

15%

Active Employee

522.0

Avg. Age

37

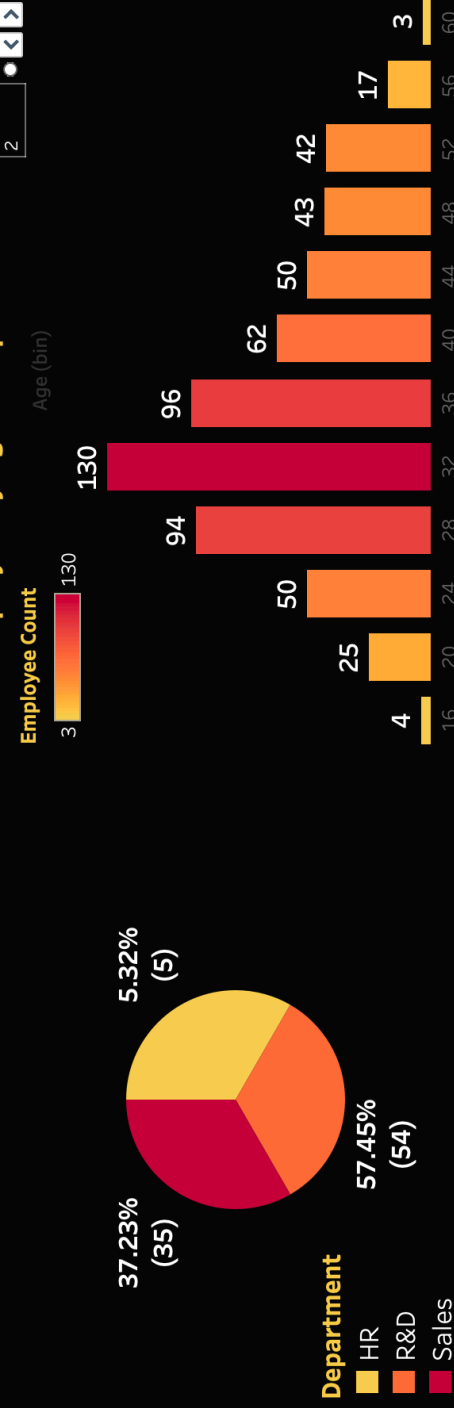
Attrition by Gender

Female 30

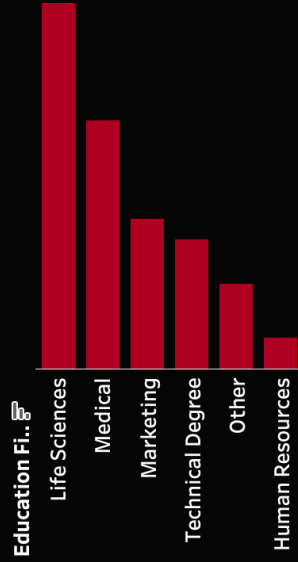
Male 64

Department Wise Attrition.

No of Employee by Age Group



Education Feild Wise Attrition

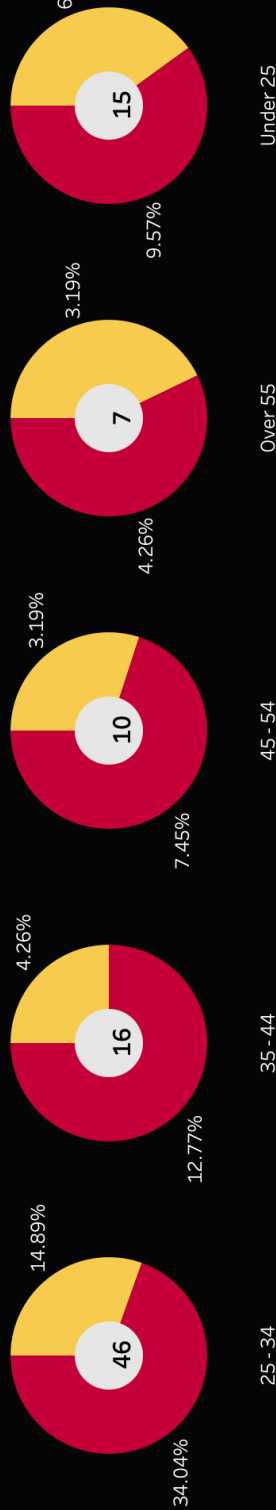


Attrition Rate by Gender for Different age Group

Gender

Female

Ma



Jobs Satisfaction Dashboard

Job Role	Job Satisfaction				Grand T..
	1	2	3	4	
Sales Executive	29	19	38	54	140
Research Scientist	23	18	34	49	124
Laboratory Technician	21	13	33	31	98
Healthcare Representat..	8	9	26	19	62
Manufacturing Director	12	9	21	16	58
Research Director	4	9	14	10	37
Manager	11	9	13	10	43
Sales Representative	8	8	11	9	36
Human Resources	3	4	8	3	18
Grand Total	119	98	198	201	616