

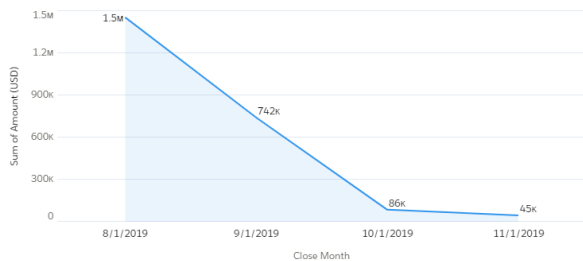
Dashboard
Sales Dashboard

As of Nov 8, 2019 7:08 PM Viewing as Austin Simpkins

Assigned

All

Yearly Revenue Progress Report

[View Report \(Yearly Revenue report\)](#)

Yearly Revenue Sum

USD 2.3M

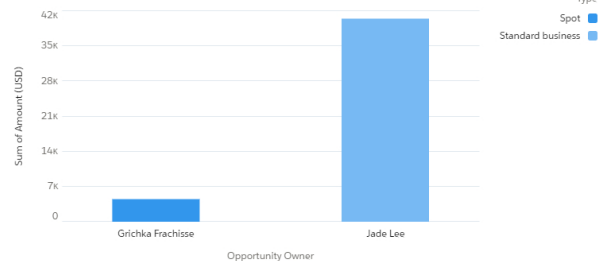
[View Report \(Yearly Revenue report\)](#)

Monthly Revenue

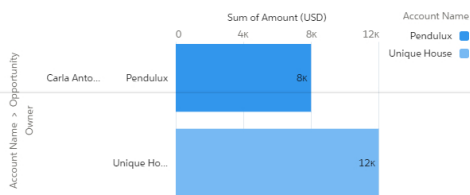
USD 45k

[View Report \(Monthly Revenue\)](#)

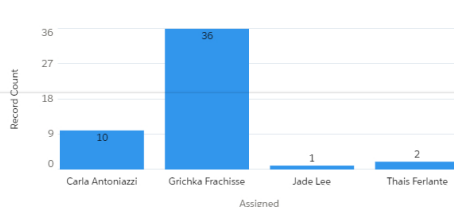
This Months Revenue

[View Report \(Monthly Revenue\)](#)

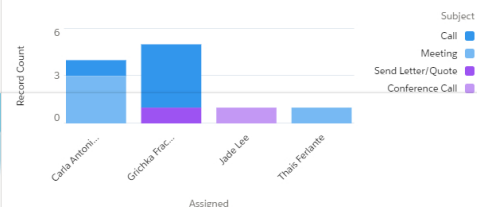
Closed Won Last Week

[View Report \(Closed Won Last Week\)](#)

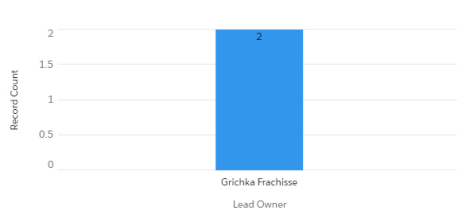
LAST WEEKS TASKS USA

[View Report \(LAST WEEKS TASKS USA\)](#)

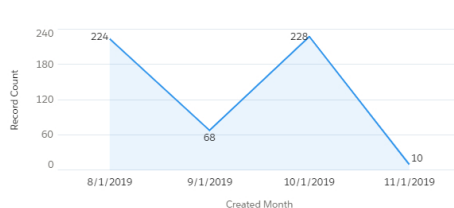
LAST WEEKS MEETINGS USA

[View Report \(LAST WEEKS EVENTS USA\)](#)

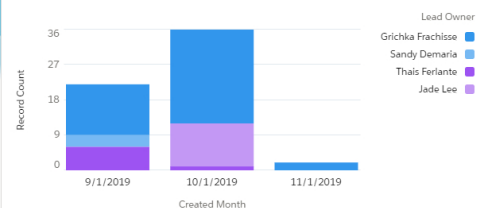
Contacted Agent Routed Leads (Last week)

[View Report \(Weekly Agent Routed Leads\)](#)

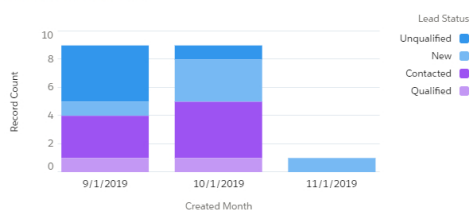
Leads Created by Month

[View Report \(Leads Created by Month\)](#)

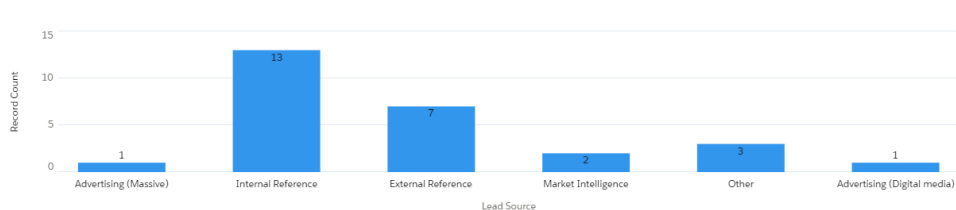
Disqualified Leads

[View Report \(Disqualified Leads\)](#)

Inbound Marketing Leads

[View Report \(Inbound Marketing Leads\)](#)

Leads Converted This Year

[View Report \(Leads Converted All Time USA\)](#)