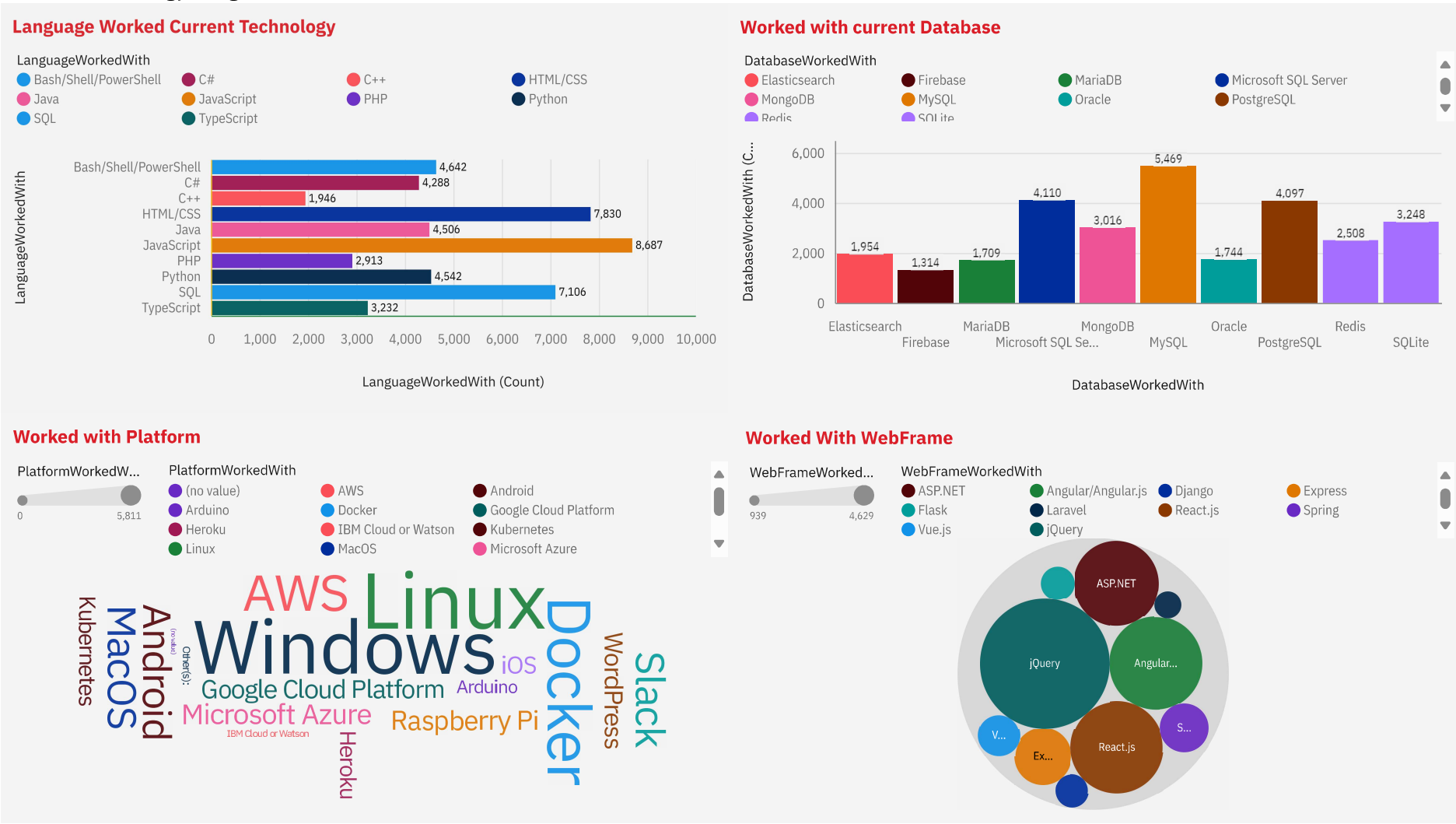
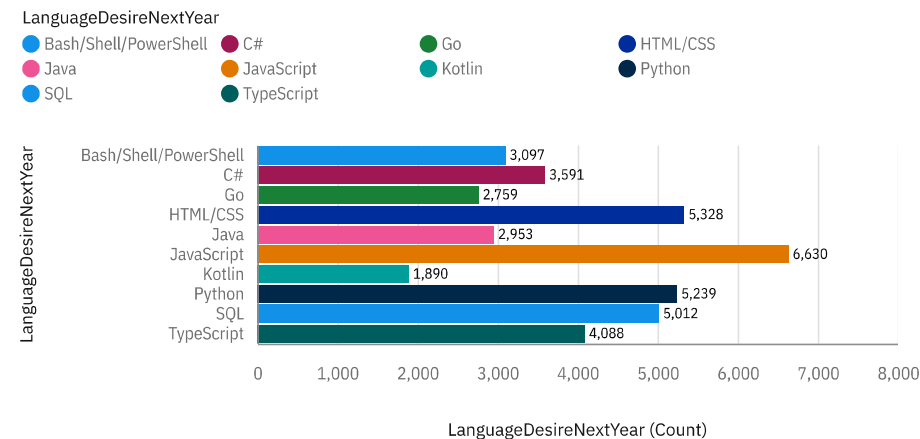


Current Technology Usage

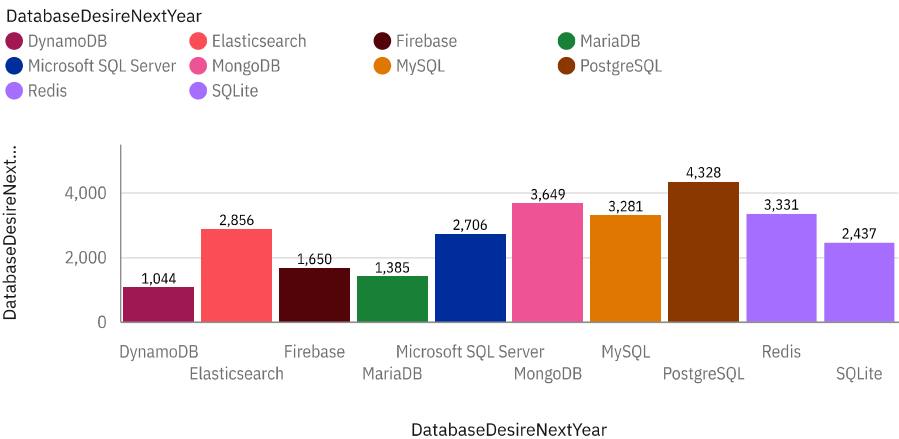


Future Technology Trend

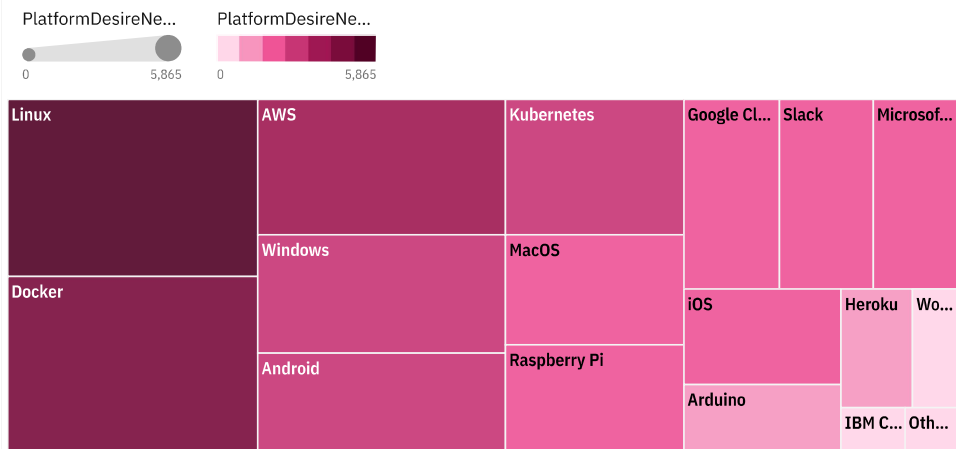
Language Desire Next Year



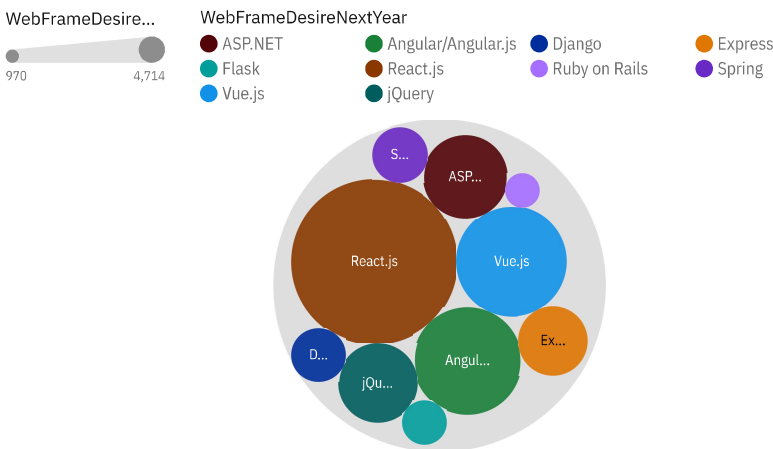
Database Desire Next Year



Platform Desire Next Year



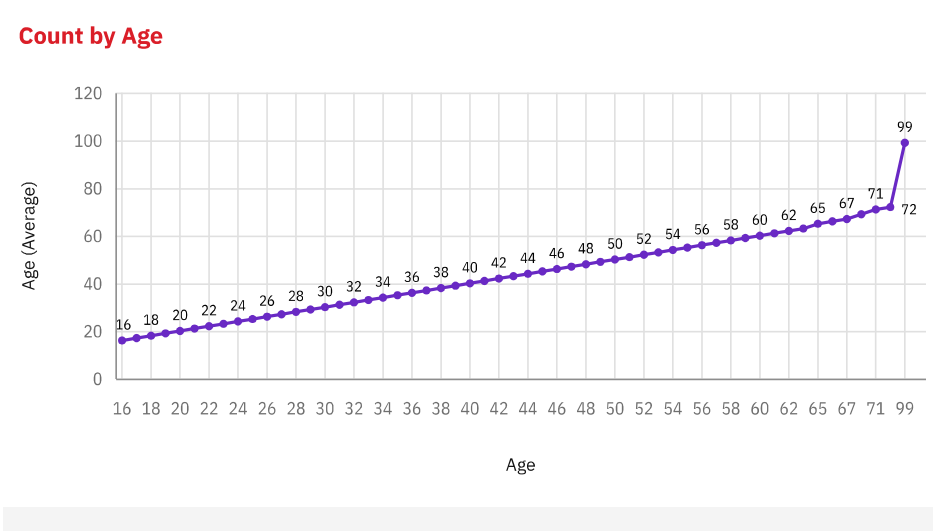
WebFrame Desire Next Year



Gender

Woman;Man;Non-binary, genderq... Woman;Man Woman;Non-binary, genderqueer,... Man;Non-binary, genderqueer, or ... Non-binary, genderqueer, or gend...

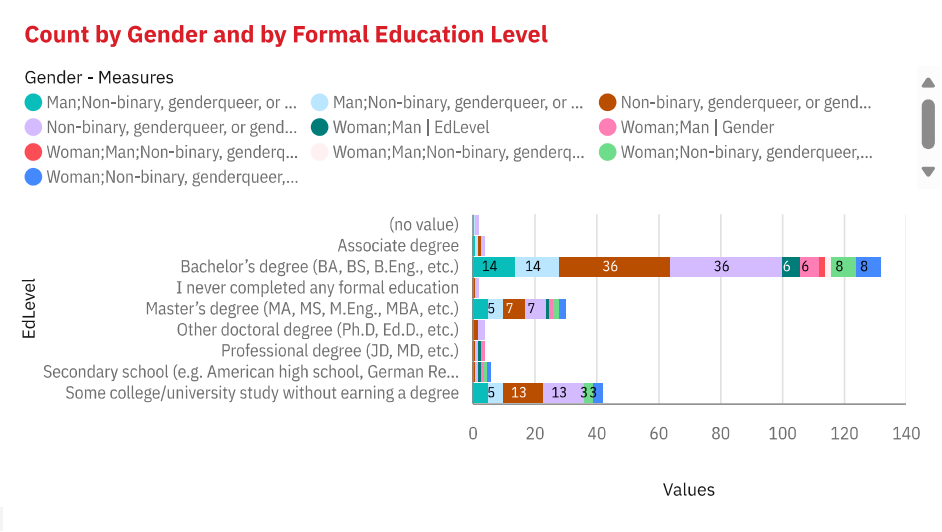
Gender	Percentage
Woman;Man;Non-binary, genderq...	~1.7%
Woman;Man	7.9%
Woman;Non-binary, genderqueer,...	12.3%
Man;Non-binary, genderqueer, or ...	22.8%
Non-binary, genderqueer, or gend...	55.3%



Country

- Australia
- Austria
- Hungary
- Mexico
- Israel
- Argentina
- United Arab Emirates
- South Korea
- South Africa
- Iran
- Nicaragua
- Norway

© Mapbox © OpenStreetMap



Gender - Measures

EdLevel	Man;Non-binary, genderqueer, or ...	Non-binary, genderqueer, or gend...	Woman;Man EdLevel	Woman;Man Gender	Woman;Non-binary, genderqueer,...	Woman;Non-binary, genderqueer,...
(no value)	0	0	0	0	0	0
Associate degree	0	0	0	0	0	0
Bachelor's degree (BA, BS, B.Eng., etc.)	14	14	36	36	6	6
I never completed any formal education	0	0	0	0	0	0
Master's degree (MA, MS, M.Eng., MBA, etc.)	5	7	7	0	0	0
Other doctoral degree (Ph.D, Ed.D., etc.)	0	0	0	0	0	0
Professional degree (JD, MD, etc.)	0	0	0	0	0	0
Secondary school (e.g. American high school, German Re...	0	0	0	0	0	0
Some college/university study without earning a degree	5	13	13	33	0	0

