

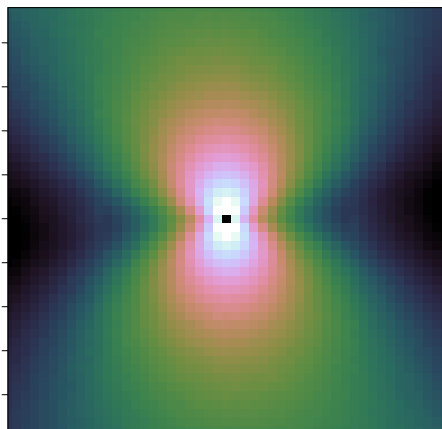
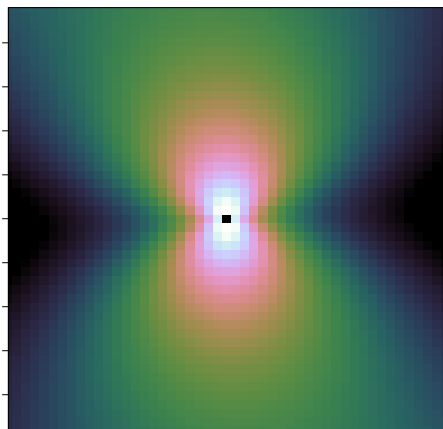
Raw Contrast – ∞ Mag Guidestars

Calculated Simulated

Simple Integrator

λ/D

20
15
10
5
0
-5
-10
-15
-20



10^{-4}

10^{-5}

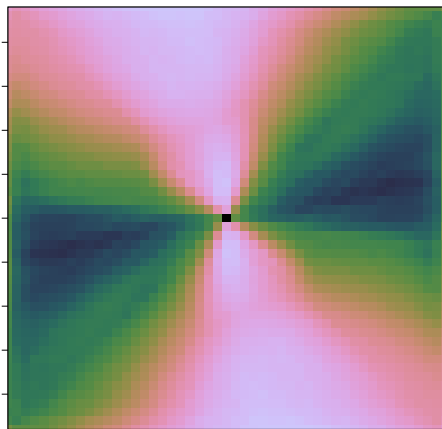
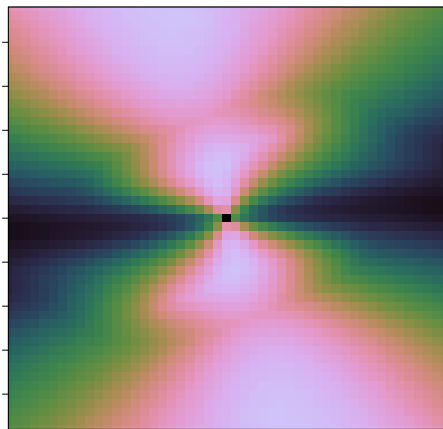
10^{-6}

Raw Contrast

Linear Predictor

λ/D

20
15
10
5
0
-5
-10
-15
-20



10^{-6}

10^{-7}

Raw Contrast

-20 -15 -10 -5 0 5 10 15 20

λ/D

-20 -15 -10 -5 0 5 10 15 20

λ/D