



Telagana Tourism Analysis



Show Report

Data Load Until 01-12-2019



Telangana Tourism

Foreign Visitors

Total Visitors

357M

Total Domestic Visitors

356M

Total Domestic CAGR

-4.44%

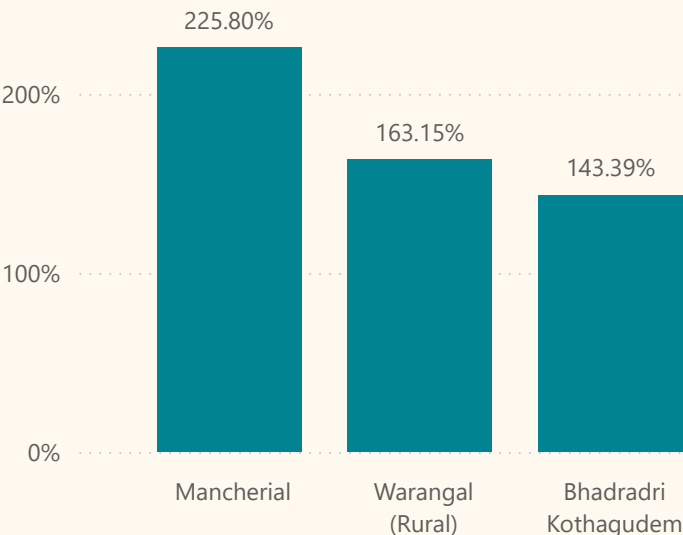
Total District

33

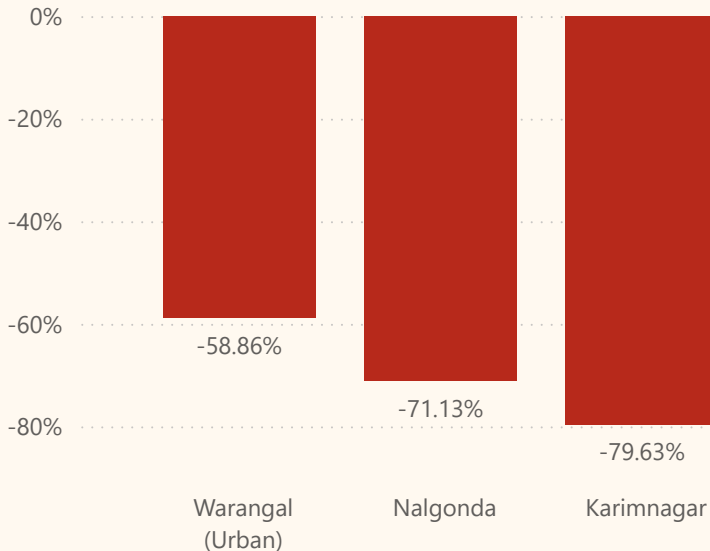
District Wise Domestic CAGR

district	CAGR Debug
Adilabad	-46.53%
Bhadradri Kothagudem	143.39%
Hyderabad	-16.13%
Jagtial	70.46%
Jangaon	100.74%
Jayashankar Bhoopalpally	39.62%
Jogulamba Gadwal	56.55%
Kamareddy	61.40%
Karimnagar	-79.63%
Khammam	-34.39%
Mahabubabad	2.98%
Total	-4.44%

Top 3 District Based On Domestic CAGR



Bottom 3 District Based On Domestic CAGR



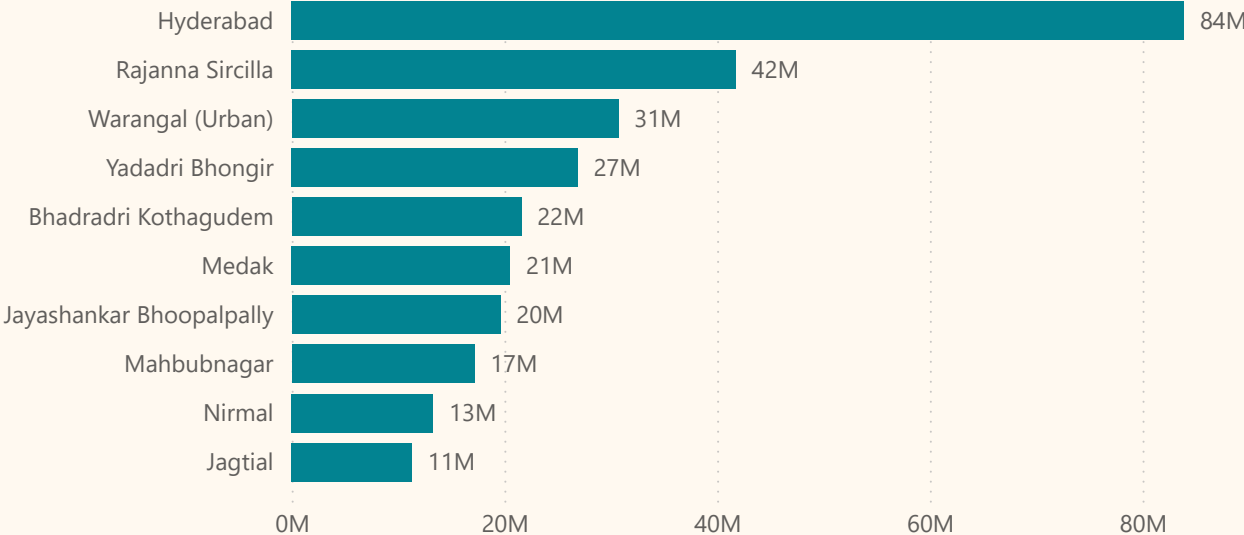
Year

All

District

All

Top 10 District By Domestic Visitors





Telangana Tourism

Domestic Visitors

Total Visitors

357.40M

Total Foreign Visitors

1.06M

Total Foreign CAGR

24.74%

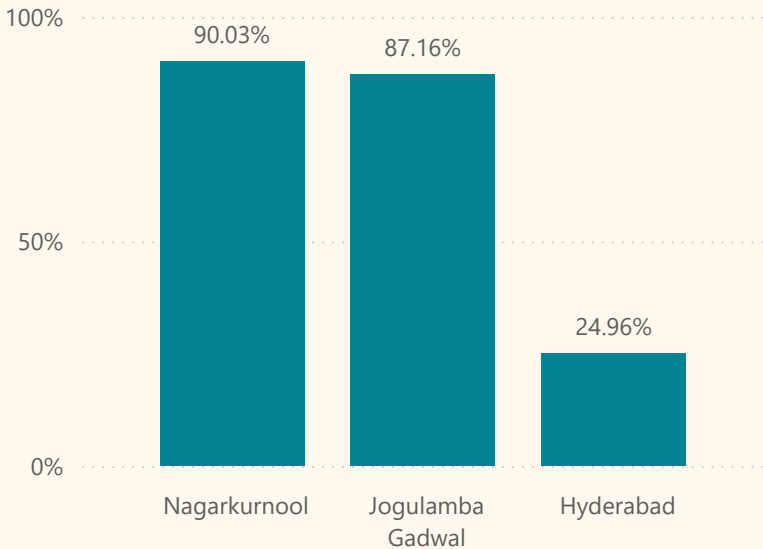
Total District

33

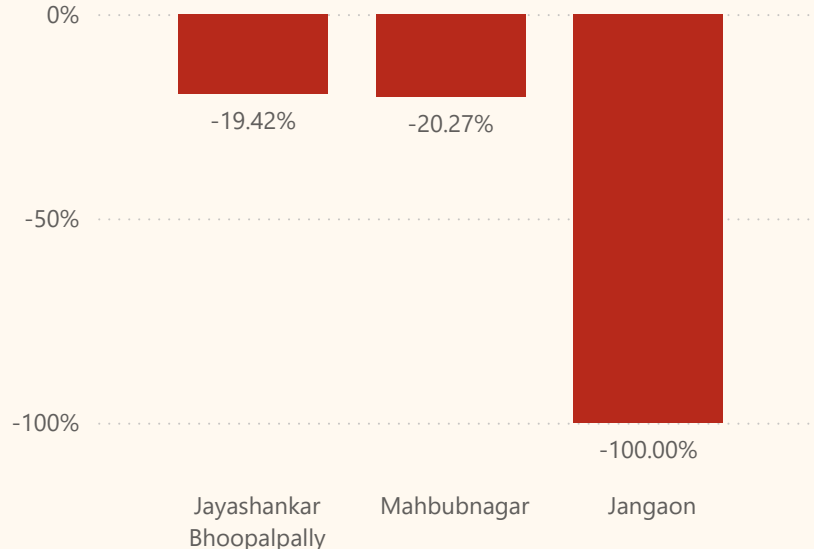
District Wise Foreign CAGR

district	Foreign CAGR
Adilabad	-15.66%
Hyderabad	24.96%
Jangaon	-100.00%
Jayashankar Bhoopalpally	-19.42%
Jogulamba Gadwal	87.16%
Mahbubnagar	-20.27%
Nagarkurnool	90.03%
Warangal (Urban)	8.86%
Total	24.74%

Top 3 District Based On Foreign CAGR



Bottom 3 District Based On Foreign CAGR




Year

All

District

All

Top 10 District By Foreign Visitors



CAGR: Compound Annual Growth Rate



Telangana Tourism

Tourist/Revenue Analysis

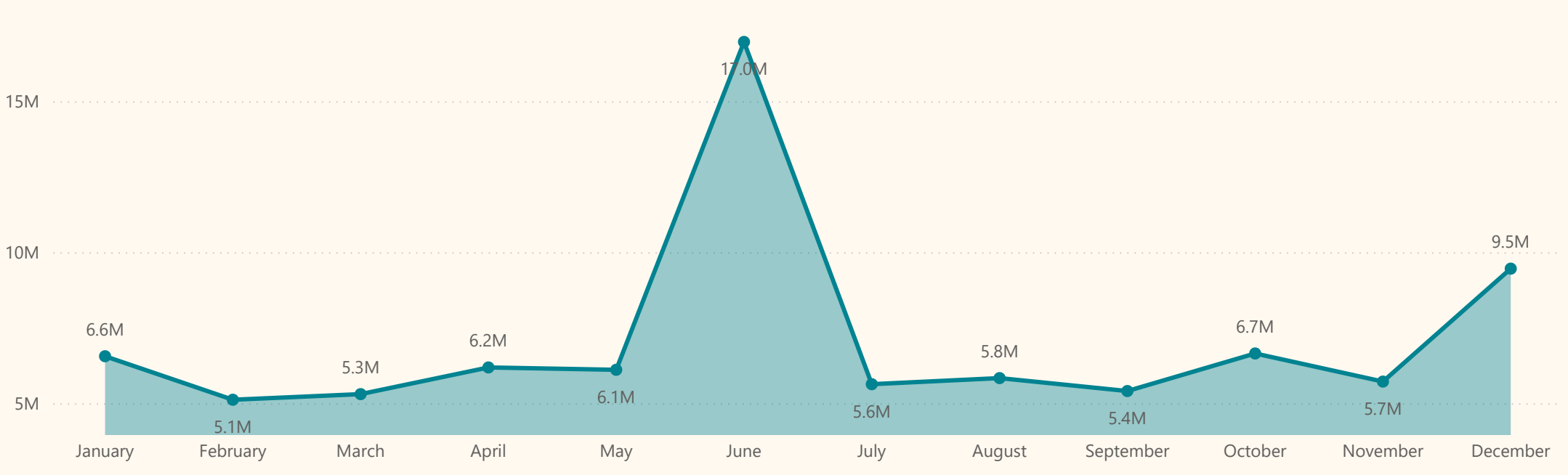
Year

All

District

All

Hyderabad Population By Month



Peak Seasons in Hyderabad

Month Name	Total Visitors
June	1,69,65,307.00
October	66,50,351.00
December	94,58,632.00
Total	3,30,74,290.00

Low Seasons in Hyderabad

Month Name	Total Visitors
February	51,18,208.00
March	53,03,984.00
September	54,06,363.00
Total	1,58,28,555.00



Telangana Tourism

Year

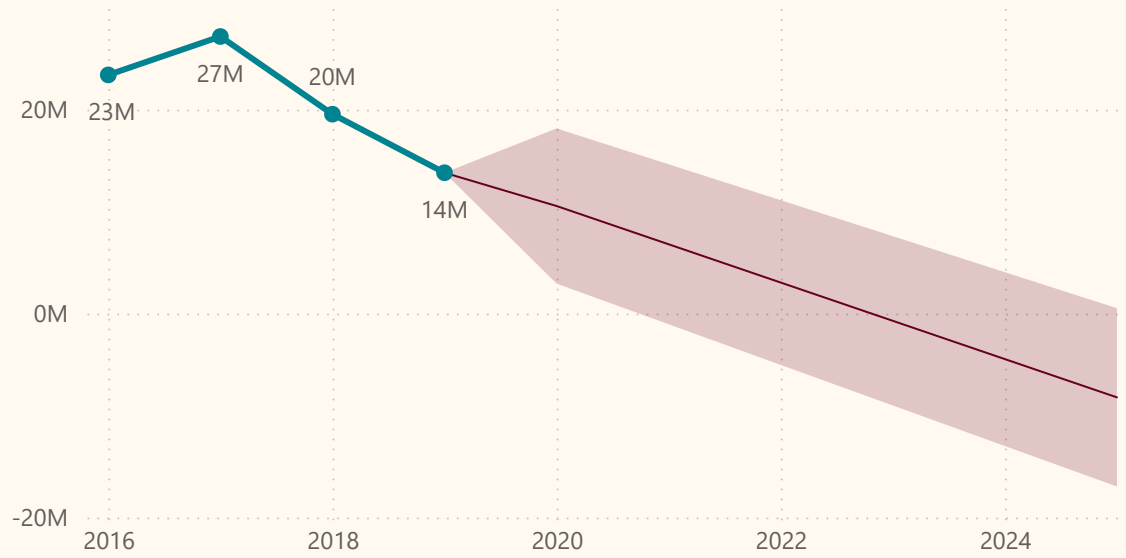
All

District

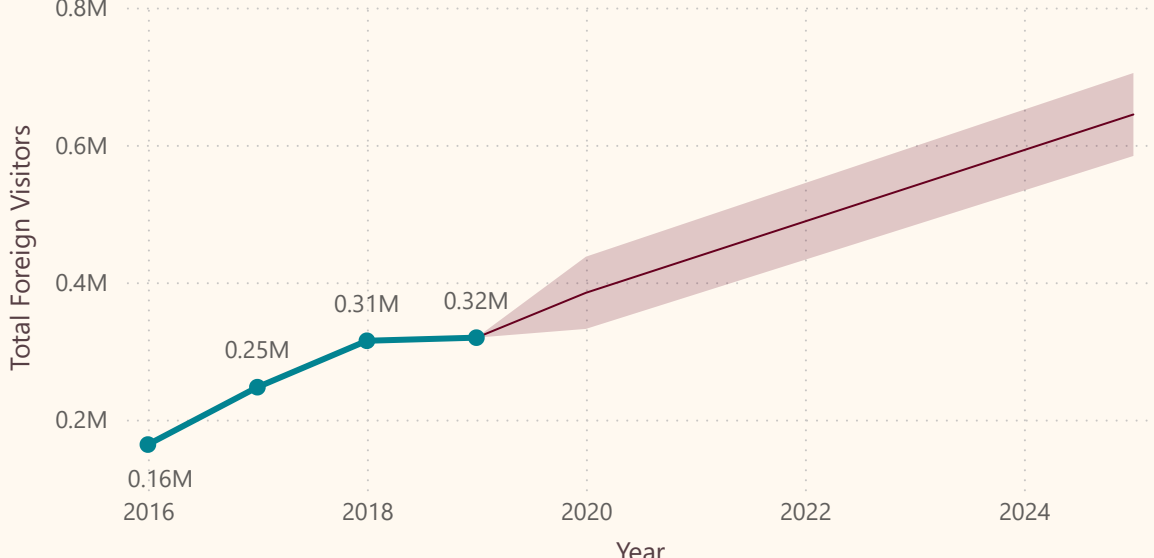
All



Hyderabad Domestic Visitors by Year 2025



Hyderabad Foreign Visitors Revenue by Year 2025 (Projected)





Info



- 1) All the System Data in tool ids refreshed every month on 5th Working Day.**
- 2) The system data such as Forecast, Actuals and Historical Forecast are received from Global Database.**
- 3) Non system data such as Target, Operational Expenses and Market Share are refreshed on request.**
- 4) For FAQs Click [here](#).**
- 5) Download and get Pbx and Excel files from [here](#).**