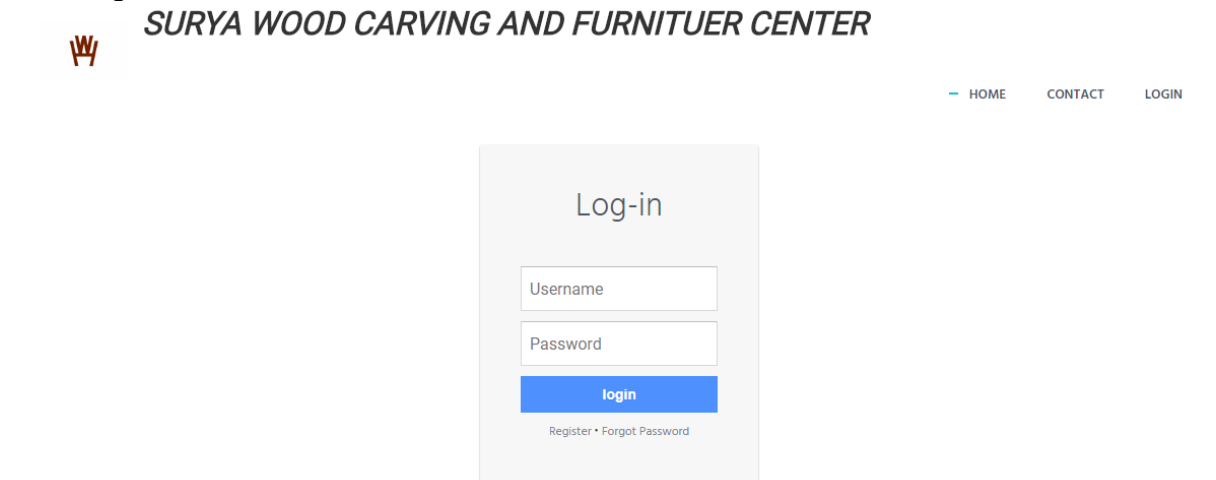


User guide:

How to register user:

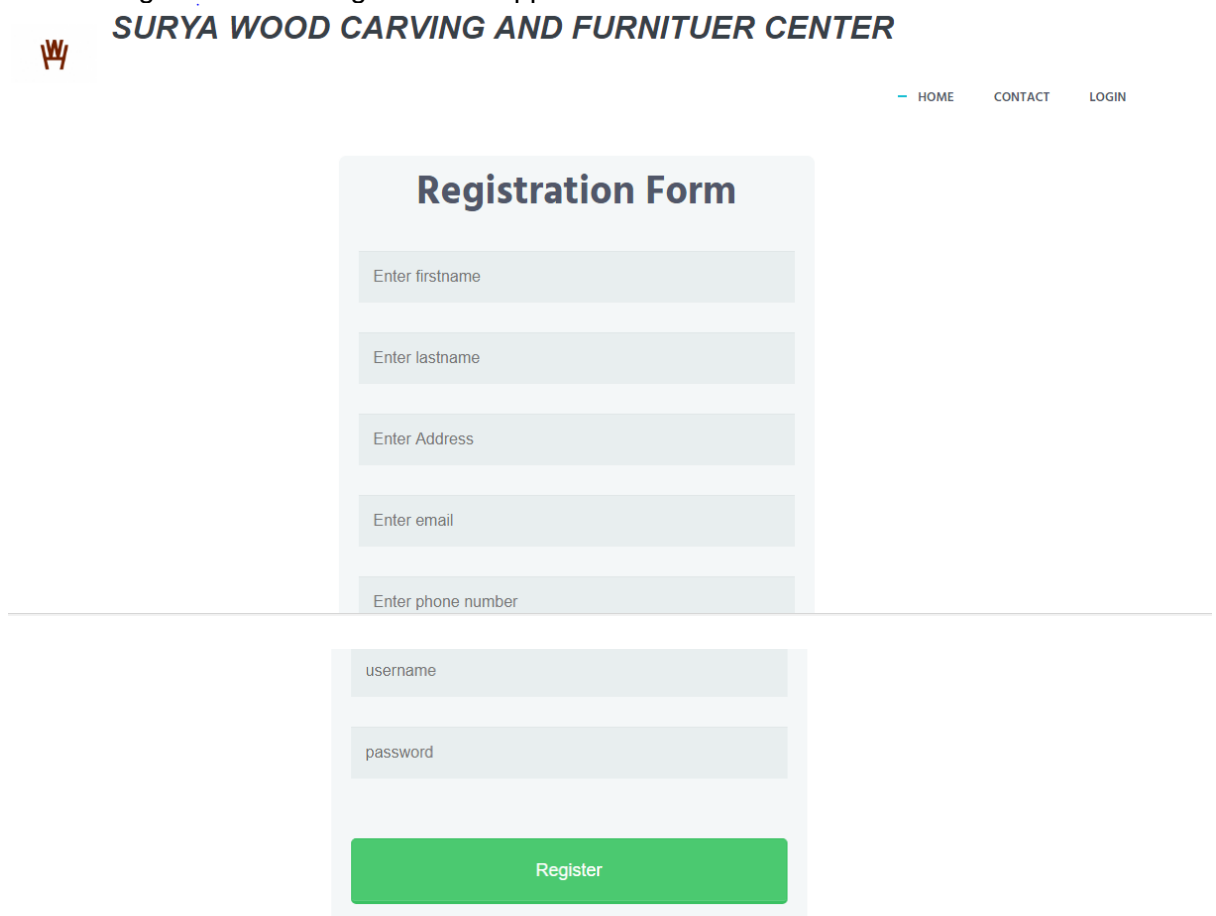
Steps to register user are given below:

1. Go to login form.




The screenshot shows the top of a website with a navigation bar containing links for HOME, CONTACT, and LOGIN. Below the navigation bar is a header with a logo and the text "SURYA WOOD CARVING AND FURNITUER CENTER". The main content area displays a "Log-in" form with fields for Username and Password, a blue "login" button, and links for "Register" and "Forgot Password".

2. Click to register and the register form appears.



The screenshot shows the registration form on the same website. The header and navigation bar are identical to the previous screenshot. The main content area displays a "Registration Form" with fields for Enter firstname, Enter lastname, Enter Address, Enter email, and Enter phone number. Below these fields is a section for username and password, followed by a green "Register" button.

3. Fill the form and click to register button. If the user is register then message will be display.



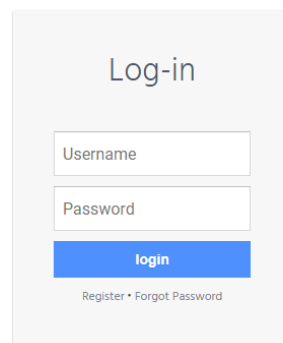
How to log in to the system by registered user.

Steps to login to the system are shown below:

1. Go to login from



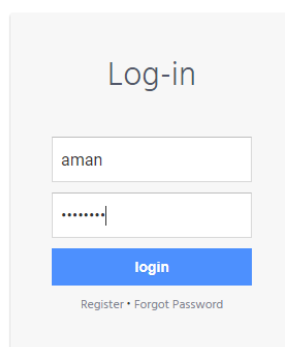
[HOME](#) [CONTACT](#) [LOGIN](#)



2. Enter username and password that has been registered in database and click to login button.



[HOME](#) [CONTACT](#) [LOGIN](#)



4. After click on to login button if user give correct username and password then it is redirect to customer dashboard if the user is admin then admin panel is opened.





Surya Wood Carving and Furniture center						
Available product						
<div> <div>My profile</div> <div>show bill</div> <div> <input type="text"/> <div>search</div> </div> </div>						
ID	Name	Type	Size	Price	image	Action
14	bed	furniture	6 ft by 5 ft	500000		order
20	Dining table	wood carving	4ft	10000000		order
30	mirror	wood carving	2ft	5000		order
31	frame	wood carving	5ft	5000		order

Fig: customer dashboard

Customer can view their profile and edit their own profile by clicking on My profile button. They can order the product by click on to the order link. They can see their bill of the product that they have ordered.

Surya Wood Carving and Furniture center	
Sallaghari,Bhaktapur	
Product Name	Price
Dining table	10000000
mirror	5000
Gross Amount	10005000
Discount	20%
Net Amount	8004000
<div>Back</div>	

Surya Wood Carving And Furniture Center

Admin Dashboard

Add product

Edit product

Edit profile

view customer

view order

logout

Welcome to Surya Wood Carving and Furniture Center



Fig: admin panel

For admin only, admin can click on to add product, edit product, edit profile, view customer, view order button.

1. After click on to Add product a add product details form is opened.

Add Product Details

Product Name

Product type

Wood Carving ▼


Product size

Price

image

No file chosen

2. Fill the form and click on to ADD button then product is added and message is displayed.



For edit profile, admin and customer can click on to the edit profile then he or she can edit their own profile.

After click in to the edit profile button then edit profile button is opened.

Edit Profile

suraj

shilpakar

sallaghari,bkt

jarusshilpakar@gmail.com

9813058440

jarus

.....

Update

Click on to the update button and the data is updated.

Admin can view all the details of customer by click on to the view customer button.

First Name	Last Name	Address	Phone	Email	Username	Password	Action
suraj	shilpakar	sallaghari,bkt	9813058440	jarusshilpakar@gmail.com	jarus	suraj123	<button>delete</button>
aman	garu	bkt	9898975938	aman@gmail.com	aman	aman1234	<button>delete</button>
saroj	shilpakar	bkt	2147483647	saroj@gmail.com	saroj	123	<button>delete</button>
Prabin	Shakya	Kalanki	14274699	prabinshakya15@gmail.com	edenprabin	prabin123	<button>delete</button>
hari	shrestha	gokarna	981235265	hari@gmail.com	hari	1234	<button>delete</button>
Ram	Thapa	Kalanki	981354568	ram@gmail.com	ram	ram123	<button>delete</button>
ajay	dangol	ktm	kajsdhf;af	ajay@gmail.com	jarus	suraj123	<button>delete</button>
Hari	shrestha	gokarna	9808758998	harishrestha@gmail.com	hari	hari12345	<button>delete</button>

Click on delete button then user can be delete displaying the message i.e. data deleted.

Admin can view the order that is made by the customer by click on the view order button.

User_id	Product_id	Product_name	Action
2	20	Dining table	<button>cancel order</button>
2	30	mirror	<button>cancel order</button>

Click on to the cancel order then order made by the customer can be cancelled by displaying the message cancelled order.

If users want to leave the page they can logout their profile by clicking logout button.