

BANK LOAN REPORT | OVERVIEW



Overview

Details

Select Measure :

Total Loan Applicati... ▾

State :

All ▾

Grade :

All ▾

Good vs Bad Loan :

All ▾

Total Loan Applications

38.6K

MTD

4.3K

MoM

6.9%

Total Funded Amount

\$435.8M

MTD

\$54.0M

MoM

13.0%

Total Amount Received

\$473.1M

MTD

\$58.1M

MoM

15.8%

Average Interest Rate

12.0%

MTD

12.4%

MoM

3.5%

Average DTI

13.3%

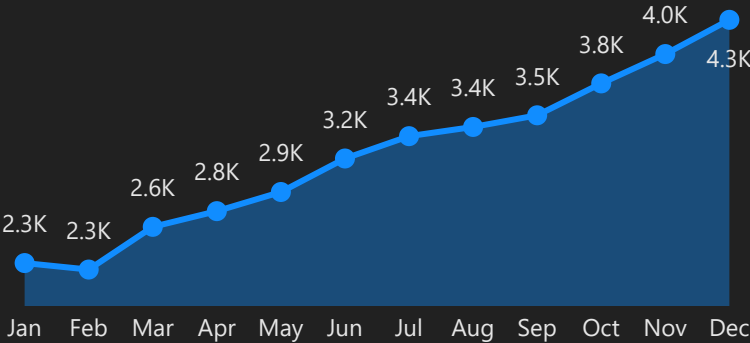
MTD

13.7%

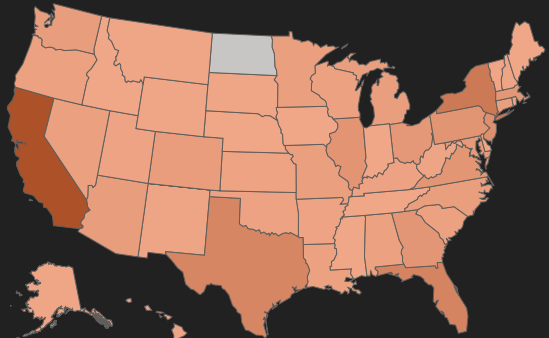
MoM

2.7%

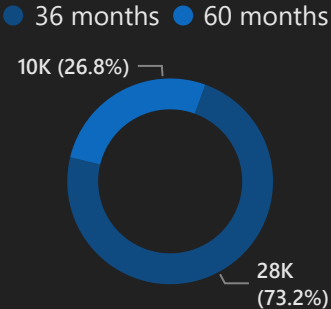
Total Loan Applications by Month



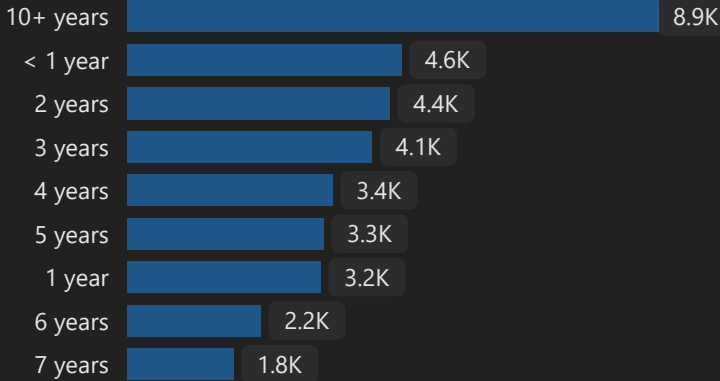
Total Loan Applications by State



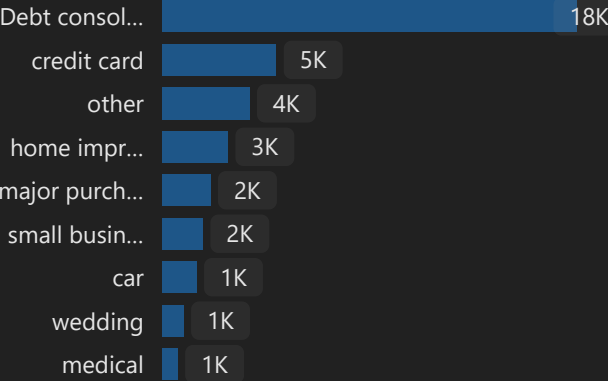
Total Loan Applications by Term



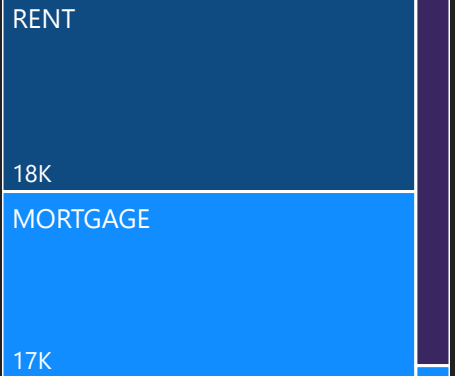
Total Loan Applications by Employee Length



Total Loan Applications by Purpose



Total Loan Applications by Home Ownership



BANK LOAN REPORT | DETAILS



Total Loan Applications

38.6K

MTD

4.3K

MoM

6.9%

Total Funded Amount

\$435.8M

MTD

\$54.0M

MoM

13.0%

Total Amount Received

\$473.1M

MTD

\$58.1M

MoM

15.8%

Average Interest Rate

12.0%

MTD

12.4%

MoM

3.5%

Average DTI

13.3%

MTD

13.7%

MoM

2.7%

Overview

Details

State :

All

Grade :

All

Good vs Bad Loan :

All

| ID | Purpose | Home Ownership | Grade | Sub Grade | Issued Date | Funded Amount | Interest Rate | Installment | Received Amount |
|--------|--------------------|----------------|-------|-----------|------------------|---------------|---------------|-------------|-----------------|
| 632417 | small business | OWN | F | F1 | 11 May 2021 | \$35,000 | 0.20 | 932.17 | \$10,430 |
| 653921 | renewable_energy | MORTGAGE | D | D5 | 11 March 2021 | \$35,000 | 0.16 | 851.51 | \$39,846 |
| 668166 | credit card | MORTGAGE | G | G2 | 11 February 2021 | \$35,000 | 0.20 | 936.66 | \$53,494 |
| 670409 | Debt consolidation | RENT | F | F3 | 11 February 2021 | \$35,000 | 0.19 | 907.73 | \$49,122 |
| 672549 | credit card | MORTGAGE | E | E3 | 11 February 2021 | \$35,000 | 0.17 | 872.48 | \$52,349 |
| 672680 | Debt consolidation | OWN | E | E1 | 11 February 2021 | \$35,000 | 0.16 | 858.59 | \$35,479 |
| 673070 | Debt consolidation | MORTGAGE | E | E4 | 11 February 2021 | \$35,000 | 0.18 | 879.47 | \$3,511 |
| 673667 | credit card | MORTGAGE | D | D5 | 11 February 2021 | \$35,000 | 0.16 | 851.51 | \$41,509 |
| 674426 | Debt consolidation | MORTGAGE | F | F1 | 11 March 2021 | \$35,000 | 0.18 | 893.54 | \$53,612 |
| 674448 | Debt consolidation | MORTGAGE | G | G2 | 11 February 2021 | \$35,000 | 0.20 | 936.66 | \$56,199 |
| 674846 | home improvement | MORTGAGE | C | C4 | 11 February 2021 | \$35,000 | 0.14 | 1,192.83 | \$41,819 |
| 674982 | Debt consolidation | MORTGAGE | G | G4 | 11 February 2021 | \$35,000 | 0.21 | 951.21 | \$14,374 |
| 675763 | home improvement | MORTGAGE | E | E4 | 11 February 2021 | \$35,000 | 0.18 | 879.47 | \$43,703 |
| 676268 | Debt consolidation | MORTGAGE | C | C1 | 11 February 2021 | \$35,000 | 0.13 | 1,173.91 | \$41,341 |
| 676756 | Debt consolidation | MORTGAGE | E | E3 | 11 February 2021 | \$35,000 | 0.17 | 872.48 | \$49,760 |
| 678088 | home improvement | MORTGAGE | E | E4 | 11 March 2021 | \$35,000 | 0.18 | 879.47 | \$41,630 |
| 678292 | Debt consolidation | MORTGAGE | E | E2 | 11 February 2021 | \$35,000 | 0.17 | 865.52 | \$45,468 |